

MODEL T 2015 CATALOG

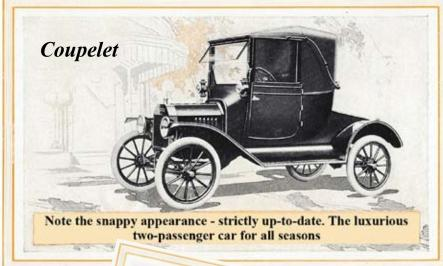
Family Owned and Run Since 1981

100th Anniversary

of the
Introduction of

Model T

Enclosed Cars





1-800-T-PARTS-1 (1-800-872-7871)

Monday - Friday, 9:00am - 5:30pm, EST

Fax: 1-978-939-5600

Technical Support & International Line: 978-939-5500

The words MODEL T FORD used in the catalog and in our Web Site name are for description purposes only. We do not have any affiliation with the Ford Motor Company.

Lang's Old Car Parts, Inc

74 Maple Street Baldwinville, MA 01436

TELEPHONE, MAIL AND FAX ORDERS ACCEPTED - NO MINIMUM ORDER ORDER ONLINE 24 HOURS A DAY at: www.modeltford.com
Technical Information & International Line - 1-978-939-5500
Order Desk Toll Free Line - 1-800-T-PARTS-1 (1-800-872-7871)
Phone Order Hours - Monday thru Friday, 9am-5:30pm Eastern Standard Time
FAX YOUR ORDER 24 HOURS A DAY 1-978-939-5600

IMPORTANT - PLEASE NOTE!

The words MODEL T FORD used in the catalog and in our Web Site name are for description purposes only. We do not have any affiliation with the Ford Motor Company.

The parts in this catalog are new reproduction or new old stock Ford (NOS) parts unless marked used. All used parts are in good usable condition. Looking for a used part not in the catalog? Call and we will do our best to find one for you.

MOST ORDERS ARE SHIPPED WITHIN 24 HOURS!

Items too large for UPS or FedEx are shipped freight collect for charges. We ship by the most economical means unless the customer requests a specific shipping method or carrier. When ordering be sure to give name, complete address (with additional information for UPS driver if needed for a rural address), year of car, body style, and description of parts ordered, including part number.

Make checks or money orders payable to Lang's Old Car Parts, Inc. (U.S. Funds only drawn on U.S. Banks or Canadian Postal Money Order in U.S. funds. NO OTHER FOREIGN CHECKS ACCEPTED) RETURN CHECK CHARGE: \$20.00

OVERDUE BALANCES: Interest charge 1-1/2% monthly (18% annually) on any past due balance. Customer is responsible for any necessary collection fees resulting from an unpaid balance.

MASSACHUSETTS RESIDENTS: add 6.25% for state sales tax.

SHIPPING CHARGES: use the following table to estimate the postage & handling charges for your order. These amounts are only an estimate, actual charges depend on weight dimensions and destination. Please include extra for heavy, large or bulky items such as radiators, sheet metal, drive shafts, windshields, tires, exhaust pipes, etc. If the estimate for shipping is not sufficient we will bill you for the additional cost. Call your order in or order online and we can give you the exact total of your order including shipping.

Orders to \$10.00	add S	\$6.50	\$30.01 to \$40.00	add	\$9.50
\$10.01 to \$15.00	add \$	\$7.00	\$40.01 to \$50.00	add	\$10.25
\$15.01 to \$20.00	add S	\$7.50	\$50.01 to \$100.00	add	\$11.50
\$20.01 to \$30.00	add S	88.00	\$100.01 - and over	radd	12%
	ADD \$10.50 for	CODIC			

<u>FOREIGN SHIPPING CHARGES</u> -Vary greatly depending on where and how packages are shipped - contact us for exact price quote. All packages to Canada are shipped U.S. Mail or UPS unless you specify another carrier. Overseas packages will be shipped via U.S. Mail or UPS, which ever is less, if no other shipping preferences are given with your order and the package meets the US Postal guidelines.

<u>PRICES CHANGES:</u> We reserve the right to change prices without notice as necessary, but we will try to keep price changes to a minimum.


BACK ORDERS: all items are shipped as promptly as possible. Please call to cancel back order if no longer needed.

<u>CORE CHARGES</u>: If you are unable to send an exchange core when ordering an item, you may send the refundable core charge at the time of purchase. It will be refunded to you when we receive the core. The core charge is not included in the cost of the item, it is listed separately in the item description. The cores must be rebuildable. Connecting rod cores must be light weight rods with cap bolts and nuts. 5007R coil units must be complete with top hardware, the wood can be marred but must be refinishable. Cam shafts can not be pitted. Carburetor cores must be complete, rebuildable, and the same make and model as the one ordered.

<u>DAMAGED OR RETURNED ITEMS:</u> Parts may be returned within 90 days only. PLEASE CALL FIRST AND INCLUDE A NOTE WITH THE RETURNED ITEM, giving the reason for the return, (It is hard to credit "Packy the Shipper"). If an item is damaged during shipping do not discard the item or the container it was shipped in. Notify the deliverer or us promptly for claim. There is a 10% restocking fee on items returned that are not damaged or defective to cover shipping and handling.

IN THE EVENT OF DAMAGED OR DEFECTIVE PARTS, LANG'S ASSUMES RESPONSIBILITY FOR PURCHASE PRICE OF THE PART ONLY.


Copyright 2015, Reproduction in whole or part without permission is forbidden



1914 Touring Car

1915

Model T 100 Years Ago



1915 Roadster

On December 10th of 1915 Ford build it's one millionth Model T Ford.

No one paid much attention to the 1 million milestone. "With twenty-five assembly plants...and with a big factory in Detroit assembling so many Ford cars a day," said The Ford Times, "we passed the million mark without knowing it."

To speed up the manufacturing process, and cut costs in 1914 Henry Ford had shifted to making all his cars black because the paint dried more quickly. He also doubled his worker's wages to encourage less turnover. No one wanted to lose his job. As a result, production surged and profits skyrocketed and in 1915 he was able bring the cost of the Model T down to \$440. His goal of putting a car in every garage was well under way, that year he produced nearly half of all the made cars in the world.

August 1914-1915 saw the beginnings of a tremendous publicity effort by Ford. Ford promised a fifty-dollar return to each purchaser of a car before August.


To meet the demands for a car that is warm in winter and cool in summer he also introduced closed cars 1915 ford line. The two new models were the 5 passenger Sedan with a center door and the two passenger Coupelet.

Ford's first Sedan, the 1915 "Centerdoor" was made with aluminum body panels. The two doors were located in the center of the body, allowing access to both the front and rear seats and the front passenger seat could

fold down out the way to give more interior room.



1915 Centerdoor Sedan




Style, comfort and utility in the new Ford Sedan.

Two interior views showing the elegance of its
generous seating arrangement

A car of refinement and class, the splendid interior was designed to appeal to women. It had gray upholstery with an stripped pattern and was trimmed with ornate tapestry-like material. The glass windows were raised and lowered by the use of upholstered window lift straps. The door, rear windows and back windows were all fitted with roll-up curtains. The sedan also had a unique "double water-tight" windshield made up three pieces glass. The

top half had 2 full with pieces glass. One could tilt outwards and the other inwards. This allows the occupants to direct the wind coming directly at them or downwards while also providing better protection from rain. The lower half of the windshield also could tilt inwards.



1915 Coupelet (Top up)



1915 Coupelet, with top down, converted into a handsome roadster, (runabout)

The two passenger Coupelet was also a car that the same refinement of the sedan. However, it also was both a closed car or in two minutes could become and open roadster. The doors had glass panels that raised with ornate lift straps just like the sedan and when the felt lined top and windows were up it became a closed Coupelet.

The largest mechanical improvement on the new 1915 Model T's which also has to be noted was the introduction of electric lighting for the head lamps and an electric horn. These were powered by the engine's magneto.

These first Ford electric lights had brass rims to match the brass radiator. The oil lamps were also updated and had brass doors rims and brass chimney tops.

A cowl was added to the car, not just to add to the looks, but also to offer more protection from the elements for the driver and passenger.



From 1915 to 1950, Clara and Henry Ford called Dearborn, Michigan home. They named their estate, completed in 1915, Fair Lane. It is now designated a National Historic Landmark

INDEX

Α

Accessories 236-248

American flag sets 239 Brass light covers 246 Bumper Sets 245 Car covers 247 Engine cookers 243 Ford scripts and year plates 240 Gas, Water & Oil Can Set 246 Hats and Patches 244 Wall Posters 244

Alternators 127 Ammeter 124

Aprons, fender splash aprons 191 Axle, Front 26. See Front axle parts Axle, Rear 17. See Rear end

B

Ball caps, front axle 29-30 Ball caps, universal joint 24 **Band lining** 76 Banners, tour and club 243 Battery holders and clamps 134. See also Electrical Battery cables 131

Bearings, see area of use if not listed

4th Main bearing, (u-joint) 24 Camshaft bearings 56 Crankshaft bearings 55 Crankcase front bearing 61 Drive Shaft 25 Hub, front 31+33 Hub, timken 33

Bendix 126

Bodies

Brass trim 188 Pickup bed 215 Speedster 189 Wooden Model T Bodies 207

Rear axle bearings 18

Wooden body parts 216 Body block sets 46

Body to frame brackets 46 Bolts and nuts 221-223

Bolts, thick head, step 223 Brass screws 222 Castellated nut 223 Cotter pin set 223 Mechanics wire 223 Nuts 223 Rivets 221-222

Books, CDs, DVDs and Videos 5–13

Digital Library of Model T Literature 5 Ford sales literature 16 History and Biography 8-9 Model T Ford Service Manual 5 MTFCA Restoration DVD's 11-12

Identification chart for Model T body Styles - Last page of catalog

Engine serial numbers - 248

Engine specifications-Inside rear cover

Operation Manuals 5 Parts Identification and lists 5+7 Restoration Manuals, MTFCA 6 Restoration Manuals, general 13

Brackets 86-88

Body to Top 148-149 Firewall 86 Frame brackets 46 Headlight 87 License plate 87-88 Side light brackets 87 Tail lights 87

Brakes. 21-23, 78-79

See also Rear end

Brake cams 21 Disc Brake 23 Emergency brake, on rear axle 21-22 Emergency brake hubs 30 Emergency brake lining 22 Emergency brake shoes 22 Handbrake and rods 78-79 Rocky Mountain Brakes 23 Transmission Brake 76

Bumpers 245

\mathbf{C}

Camshaft 56. See also Engine, parts Carbide generator 135 Carburetor parts 105-112

Adjusting rods 106 Choke rods 107 Filter kit, accessory 105 Holley 108-111 Kingston 107-108 Mounting parts 106 Rebuilt Carburetors 112

Car covers 247 Crank, starting 91

Holder, Brass accessory 88

Carpet sets 163

Coil box and parts 113-124

ammeter 124 Coil testers and tools 118 Ford coil box and coils 118-121 Heinze 113-115 Ignition switches 122-124 Jacobson-Brandow 115-117 Keys 124 Kingston 116-117 K-W Coil 118-121 Rebuilt coil units 111-112 True Fire ignition system 123

Commutator parts, see Timer

Connecting rods 53 Forged rods 185

Gift certificate on page 179

Crankcase 60-63 Crankshaft 54-56 Crank, starting hand crank 91 Counter weights 55 Cut-Outs, generator 128 Cylinder valve cover 63

D

Dash parts 195-196 Data and patent plates 248 Distributors 67-69 Door and window parts 168-171 Bumpers and straps 169 Channel and rubber 171 Garnish molding and trim 168

Window shades and lift straps 170-171 Drag link 29 Drain plugs 20 Drive shaft 25-26. See also Rear end Tools 16

Duel Exhaust Manifold 187

\mathbf{E}

Electrical

Hinges 168-167

Latches and handles 170

12 Volt conversion kit 133 Battery holders and clamps 134 Fuse kit 133 Hot Shot Charger Kit 134 Lights, see lights Master Disconnect Switch 134 Power converter 134 Spark plugs 135 Wiring, see wiring

Emergency brake

Brake drums 33 Emergency brake on rear axle 21-22 Hand brake and rods 78-79

Engine pans 64 Engine, parts

Oil sight gauge 61

Bearing caps 55-56 Camshaft 56 Connecting rods 53, 185 Crankshaft 54-56 Engine and transmission stands 48 Engine lift eyes 48 Freeze plugs 52 Heads 50 Head bolts 50 Head Gaskets and sets 49 Inlet connections 52 Inside and outside oil lines 62 Manifolds 59-60 Oil pan parts 62-64 Oil pan, lower cover 63

Outlet connection 51 Overhead gaskets 183	Handbrake extension 240 Hassler parts 216	P Patent and data plates 248
Petcock 61	Headlight 136-139. See also Lights	Pedals 77
Pistons and rings 52-53, 184	Hoods and hood parts 194, 196-197	Pedal pads 77
Push rods 58	Horn and horn parts 176-178	Pedal trim 82
Speed equipment 183-187	Hub caps 34-35	Petcock 61
Timing cover 51 Timing gears 57	-	Pickup Bed 214-215
Vacuum Diagnostic gauge 49	I	Pistons and rings 52-53, 184
Valves 57-58	Ignition switch and parts 122-124	Push rods 58
Valve covers 63	Ammeter 124	
Exhaust and muffler 104-105	Interior trim screw sets 164	R
E	K	Radiator and Fan 92-103
F	Keys 124	Aprons 95
Fan Belts 102	Reys 121	Caps, dogbones and wings 96-97 Fan Belts 102
Fan parts, see Radiator and Fan	\mathbf{L}	Fan pulleys and blades 101
Felts 48	Lights	Fan parts 101-103
Fenders 190, 192-193	Brackets 87	Ford and Year Scripts for Radiator 91
Fender brackets, block, bolts 190	Carbide generator 135	Radiators and Radiator Aprons 92-95
Firewalls 194-195	Headlight, Electric 126-127	Radiator mounting parts 100
Floorboards and mats 82-85	Headlights, Gas 136-137	Waterpump 99
Carpet sets 163 Mats 85	Light bulbs 139	Radius Rod 21
Pedal trim 82	Oil Side lamps and tail lamps wicks 139-141	Rear end 14–26
Flywheel 69-71	Stop light and turn signals 143	Axle housing 17
Fordson parts 216	Tail light, Electric 142-144	Axle shaft 17
Frame parts 46	Wiring, see wiring	Bearings, sleeves and seals 18 Brakes 21–23
Freeze plugs 52	-	Brake drums 33
Front axle parts 26-30, 89-90	\mathbf{M}	Disc brakes, Sure Stop 23
Dropped front axle 29	Magneto and posts 69-71	Hand brake and Rods 78-79
Front radius rod, (wishbone) 29-30	Magnets, recharged 71	Differential 19-20
Oilers 28	Magneto drives, accessory 69	Drive shaft 25-26
Spindles 28-29	Manifolds	Grease cup and oil plugs 20
Spindle bushing tools 28	Accessory carburetor adapters 187	Hand brake 78-79
Springs and parts 88-91	Clamps and bolts 60	Housing caps 18-19
Steering connection rod, (drag link), 29 Tie Rod 29	Duel Exhaust manifold 187	Oil plugs 20
Fuel Pump 241	Exhaust, stock 59 Gaskets 60	Ring & pinion gear 19
ruerrump 241	Intake, accessory 187	Rocky Mountain Brakes 23
G	Intake, stock 59	Ruckstell 14-16 "Safety" Floating Rear Hub 17
Gaskets and felts 47-48	Model A manifold adapter 60	Springs and parts 88-91
Gasoline tanks and parts 42-46	Pack nut, manifold 59	Tools 16
Foot Pedal 241	Master Disconnect Switch 134	Universal joint 24
Fuel line and parts 43	Mirrors 179-180	Restoration supplies 231-235
Gas cap 43	Moto-Meters, Temperature 97	Gas tank restoration kit 233-34
Gas tanks, stock 42	Motor parts. See Engine, parts	General restoration handbooks 13
Gas tanks, speedster 181	Muffler 104-105	Oil and grease 235
Overflow vent and pipe 43 Petcock and Shut offs 44-45	NT	Paint 231-232
Restoration kit 45-46	N N D I G A 216 222	Polish 233 Radiator coolant and sealer 234-235
Sealer 45	N, R, and S parts 216-220	Wood and metal patches 232
Sediment bowl (bulb) 44	0	Rim flaps 37
Generator, Carbide 135	Oil breather cap 61	Ring and pinion, drive shaft 19
Generator, Electric 127-129	Oil drain plugs, axle and engine 20	Ring, flywheel 71
Alternators 127	Oil lamps. See Lights	Rings, magneto 69-70
Cut-Out (Voltage Regulator) 128	Oil lines 62	Rivets 221-222
Rebuilt generators 127	Oil pan parts 62-64	Rocky Mountain Brakes 23
Gift Certificate 179	Oil pan supports 64	Ruckstell 14-16. See also Rear end
Grease cups 20+24	Oil sight gauge and tools 61	Running boards and parts 190-19
ш	Oiler, spindle and spring 28	•
H	oner, spinare and spring 20	\mathbf{S}
Hand brake parts and rods 78-79		

6 4 167		Cl. 1 161
Seat springs 167	Carbon brush timer 66 E-timer 67	Closed cars 161
Shackle sets 89	Mounting parts 64-65	Open cars 158
Sheet metal	Timers, original style 66	Upholstery kits
Body Panels 198	Timken bearings and races 33	Closed cars and TT 162
1913-14 Touring and roadster 198		Open Cars 159
1915-22 Touring + Roadster 200	Tires and tubes 37-41	\mathbf{V}
1923-25 Touring + Roadster 201	Balancing beads 37	·
1923-25 Coupe + Tudor Sedan 205	Rim flaps 37 Tire 38-41	Valves 57-58
1926-27 Coupe + Tudor Sedan 205	Tire tools 39-40	Valve cover 63
1926-27 Roadster and Roadster	Tubes and hardware 40-41	Voltage regulators 128
Pickup 201	Tire Pump 39	**7
1926-27 Sedans and Fordor 206	Ton truck 208-213	\mathbf{W}
1926-27 Touring 204	Tools 224	Warford transmission 72
Body Patch Material 198	Rear axle holder and tools 225	Waterpump and Thermostat 99
Engine pans 64	Coil testers 230	Wheel parts 30–41
Fenders 192-193	Drive shaft tools 225	Adapters, wire wheel, 36
Hoods and dash 194-195	Engine stand and lift eyes 224	Dust caps 31
Pick up and Ton Truck 213-215	Engine tools 227-229	Emergency brake drum 33
Running boards 191	Fender protective cover 224	Front wheel hub 31
Speedster 189	Front axle tools 225-226	Hubcaps 34-35
Splash aprons 191	Headlight tools 231	Hubs amd Bolts 33
Turtle deck and trunks 198	Ignition tester 231	Rear wheel hub 32
Side curtains 160-161	Tire and wheel tools 226-227	Rim bolts 34
Spare tire parts and covers 37	Tool Bags 224	Rims 36
Spark plugs 135	Transmission and band tools 229-230	Spare tire 37
Speed equipment 181-189	Top 148	Spokes 30 Timken bearings and races 33
Speedometer 172-175	Back curtain straps 152	Tools, for wheels 32
Spindles. See Front axle parts	Rain gutters 148	Wire wheel 35-36
<u>-</u>	Saddle arms and saddles 149	Windshield parts 145-1
Splash aprons 191	Saddle leather pads and straps 150	Brackets and hinges 146
Spokes, wooden 30	Top bow side straps 153	Frames and channel 145
Spring parts, front and rear 88-91	Top bows and parts 153-155	Speedster windshields 181
Shackles 89	Top to windshield straps 150	Support rods 147
Stabilizer, hydraulic 30	Wood kits 154	Windshield Rubber 148
Starter parts 125-126	Top covering kits. See Upholstery	Wiper 147
Rebuilt starters 125	and tops kits	Wire Wheels 35-36
Wiring 131	Transmission 69-77	Hubcaps 35
Starting crank 86	Band lining and gaskets 76	Lug nuts 35
Leather crank holders 86	Cover and gaskets 75	Spoke straightening tool 35
Steering Column 79-82	Flywheel and ring gear 71	Wire wheels 36
Spark and gas rods 81	Oil screen 75	Wire wheel adapters 36
Steering case 80-81 Steering column gears 81	Pedals and shafts 77	Wiring 129-133
Steering wheel 79	Rebuilt Mag Rings 69-70	Battery cables and supports 131
Steering shaft 80	Transmission ball caps 74	diagrams 129
Tilt steering wheel brackets 80	Transmission bushings 73	Fuse kit 133
Steering gear connecting rod 29	Transmission, rebuilt 72	Spark plug wires 118
Step plates 190	Tubes and hardware 40-41	Terminal blocks 130
Stoplight, See also Lights	Turtle deck and trunk 198	Wiring leits 132
Stoplight Switch 131	U	Wiring kits 132 Wishbone 30
Switch and wires 131	_	
Tail Light to Stoplight Conversion 144	Universal joint 24. See also Rear end	Wood kits
Sun visor 148	Upholstery and tops kits	Body wood kits 156
	Carpet sets 163	Body wood kits 156 Door wood kits 156
T	Door and kick panel sets 159	Firewalls 176
Tail light. See Lights	Fasteners 155, 164-166 Material and Trim 164	Floorboards 83-85
Thermostats 51	Seat springs 167	TT Pickup bed 213
Tie rod 29	Side curtains 160-161	Seat wood tack strips 155
Timers and parts 64-67	Tack strips, wood and plastic 155	Seat wood base 156
Alignment tools 65	Top boots 158	Top bow kits 153-154
Angiment tools 65 Anco timer 66	Top covering kits	Top wood kits 154
. moo miler oo		·

MODEL T STOPED SERVICE Indiana parties

MODEL T FORD SERVICE MANUAL



Model T Ford Service Manual, 296 pages 577 illustrations. Contains information and step-by-step instructions on mechanical repair and maintenance for all T's. This book is a must for any Model T restorer. It is sometimes referred to as the Model T man's "Bible" and is the most popular book for beginners.

Model T Ford Service Manual, as above but on a CD-ROM. Reformatted and enlarged reproduction. Pictures are clearer than in the printed versions 19.95

DIGITAL LIBRARY of Model T Literature



Compiled by MTFCI. Over 600 pieces of literature including Price Lists, Owner Manuals, Technical Articles, Service Bulletins & Manuals, Souvenir publications, Product & Accessory Catalogs, Ford Owner and Dealer Magazines, Period Advertising, and much, more. Covers all Model T years plus pre-Model T and Accessories for the Model T Ford offered into mid-century. Set of 3 DVD's are for use on any Mac or windows computer and are fully printable and zoomable. (Note: will not work on a TV.)


FORD OPERATION MANUALS



B1











B1 T2 T3 T4 T19 T6A

Break-In instruction sheet, given to purchaser of new model T. It covers what is expected and how to "Break-In" your new Model T Ford. An interesting piece of literature that every T owner should have. 7-1/2' x 5" 2.00

T2 Instruction Book, Model T 1909-15, 48 pages, 18 illustrations. Reprint of the book that originally came with brass cars when new. It contains detailed instructions on the operation and maintenance in question and answer form. 6.90

Ford Manual, Model T 1916-25, 64 pages, 26 illustrations. Reprint of the book that came with 1916-25 T's when new. Contains information on operation and maintenance in question and answer form. 7-1/2' x 5" 13.25

T4 Instruction Book, Model T 1926-27 Reprint of the book that came with 1926-27 T's. Information on operation and maintenance.

Includes changes in mid-twenties cars.

Ford Manual "For Owner's & Operators Of Passenger, Pickup & Truck Model T's". Reprint that came with 1920-1926 T's when new. Information on operation and maintenance in question and answer form. Also has a list of the production numbers. 64 pages, many black and white illustrations. 7-1/2' x 5"

FORD PARTS LISTS















17.95



FSL9A T5 T6 T7 T9 T10 T11 T24 TT1

FSL9A Early 1909, Ford Parts List for Model T, Excellent reprint of the earliest known parts book for the Model T Ford. It shows all of the parts used on the first 2500 Model Ts in detail and even includes the scarce information on the two-pedal control system. 19.95

T5 Parts List, Model T 1909-15, 62 pages, many illustrations Lists chassis parts by Ford number for these years. 8.95

T6 Price List of Parts and Accessories, 1916-21. 39 pages, many illustrations. Lists chassis parts. September 1, 1921 8.45

T6A Price List of Parts, 1917-23, 36 pages, many illustrations. Lists chassis parts, November 15, 1923.

5.50

Model T. Engine and Chassis Parts List 1923, 27, 55 pages, illustrated Includes T truck and Pages tell avia.

T7 Model T Engine and Chassis Parts List 1923-27, 55 pages, illustrated. Includes T-truck and Ruckstell axle

13.25

Model T Body Parts List 1915-23 39 pages. This book covers T body construction with list of parts.

10.25

T10 Model T Body Parts List, Body construction from 1915-27, various styles, includes pickup and truck. 13.25

T11 Model T Windshield and Glass Specs 14 pages. Includes diagrams and dimensions of glass for 1915-27 cars and trucks. 7.95

TP Parts and Accessory List. Illustrated listing of parts. This pocket sized book has pricing for Ford parts for the 1909-26 Model T, and shows what years will interchange. 48 pages, 46 illustrations. Black and white.

6.85

and shows what years will interchange. 48 pages, 46 illustrations. Black and white.

6.85
TT1-CD

Model T Ton Truck Chassis and Body Parts List, 14 pages, fully illustrated.


4.00

TT1-CD Model T Ton Truck Chassis and Body Parts List, as above but on a CD-ROM.

RESTORATION MANUALS
















RM1 RM2 RM3 RX3 RM5 RM6 RM7

RM1 The Electrical System, Repairing and Restoring the Model T Ford 48 pages, A comprehensive guide for the repair and restoration of the major components of the Model T Ford electrical system. Many photos and illustrations, detailed info. on the generator, starter, magneto, wiring, coils, and timer. Prepared and edited by the Model T Ford Club of America 12.00

RM2 The Ford Carburetor, Repairing and restoring the Model T Ford, 48 pages. A comprehensive guide for the repair and restoration of the Model T Ford carburetor, includes many photos and illustrations, also details the changes in the Model T carburetors from year to year. Prepared and edited by the Model T Ford Club of America 12.00

RM3 The Ford Engine, Repairing and restoring the Model T Ford, 54 pages, A comprehensive guide for the repair and restoration of the Model T Ford Engine, many photos and illustrations. Prepared and edited by the Model T Ford Club of America 12.00

RX3 Ruckstell Rear End, Repairing and Restoring the Model T Ford by Milt Webb, Glen Chaffin, and Bruce McCalley 38 page repair manual. Includes many photos, illustrations and information not previously available, very detailed, a must for rebuilding. Applies to all Model T rear axles, not just Ruckstells.

12.00

RM5 The Model T Transmission, 50 pages, manual detailing the rebuilding, adjustment and care of the Model T planetary transmission.

Prepared and edited by the Model T Ford Club of America 12.00

RM6 Speedometers, 64 pages, Identifies speedometers and components used from 1909-27. Also offers sections on repairing, restoring and installing speedometers. Prepared and edited by the Model T Ford Club of America 12.00

RM7 Front & Rear Axles, A 31 page manual detailing the repair and assembly and adjustments of the standard Model T front and rear axles. Prepared and edited by the Model T Ford Club of America 12.00



MTFCA-CD

Vintage Ford Magazines on CD. Set of 7. The Vintage Ford is the official publication of the Model T Ford Club of America. These CD's contain every issue of the Vintage Ford Magazine from 1966-2000. Each issue can also be opened and viewed page by page. Displays all the contents of the entire collection of original magazines, including the ads. They also include a subject index so articles can be accessed for viewing or printing




C18 Model T Restoration Handbook. Step-by-step procedures details working on the bare chassis, body repair, installing tops, lamps, and troubleshooting. Authentic photos that show you what the cars looked like originally. 181 pages, over 156 photos.


39.75











P7 P7-CD P9 T-RFP

C3 Tire Facts-About the Model T Ford. This book gives a history of the development of the tire. It also contains lots of interesting information on how tires are made as well as the proper installation and maintenance of tires for your Model T. 14 pages. 5.00

P7 Model T Service Bulletins Hardcover book, 520 pages, 900 illustrations. A reprint of the original Model T service bulletins. An excellent source for mechanical information. 38.50

P7-CD Model T Service Bulletins, as above but on a CD-ROM 19.95

P9 Model T Ford Owner by Murray Fahnestock 519 pages, 1000+ illustrations. Selected articles from Ford Owner Magazines. Gives excellent information on repairs and helpful hints 38.50

T-RFP Rebuilding the Ford Power Plant by Vic Zannis. 80 illustrations. Engine and transmission rebuilding. Tips on modern parts and modifications. Build your own pouring and line boring equipment, plans and measurements included. 25.95



Order Phone 9-5:30 EST 800-T-PARTS-1 (800-872-7871)



Order Online www.modeltford.com


PARTS IDENTIFICATION AND JUDGING GUIDELINES

PART-G
PART-G2

PART-G3



JG1



PART-G Model T Ford Parts Identification Guide, Volume I, by Gail Rodda. 61 pages, taken from articles printed in the "Model T Times" magazine. Excellent detail, of year to year changes, many photos

PART-G2 Model T Ford Parts Identification Guide, Volume II, by Gail Rodda. 50 pages, additional information taken from articles printed in the "Model T Times" magazine.

PART-G3 Volume 3 - The 1909 Production Model T. By Gail Rodda. 52 pages. This book highlights the parts that are unique to the 1909 Model T. Very informative for the owner looking for detail and also interesting for people curious about the early Model T's.

JG1 MODEL T JUDGING GUIDELINES, 6th Ed.. 2011. A useful guide for a Model T restorer or owner. Year-specific details. By the Model T Ford Club International. Revised 37.95

MODEL T ACCESSORY BOOKS















21.95

2.95

2.20

C2A C5 P4 TAAS STEW1 C6 T-COOKBOOK
C2A Hassler Shock Absorber General Instructions for Applying Shock Absorbers to Ford Model T, reprint of instruction from the Hassler Company.

1.95

C5 Model T Scrapbook 224 pages, 200 photos. Photos and early ads for "T" gadgets. 19.75

P4 Model T Owners Supply Book 128 pages, many illustrations. Reprint detailing replacement and accessory parts. 23.95

TAAS The Antique Automobile Speedometer, by Russ Furstnow. This book covers the history of the major manufacturers and early inventors. It includes specific information about speedometer assembly and components by year and manufacturer. It is 180 pages long with many photos, diagrams and copies of original sales brochures.

TAAS-DVD The Antique Automobile Speedometer, by Russ Furstnow. In DVD form.

STEW1 Stewart Warner, The World's Standard Speedometer, installation and care, 8 page pamphlet, 3-1/4 X 6-1/4.


C6 Warford Auxiliary Transmission reprint. Instructions for installing and operating the six speed Warford in A TT Truck.


T-COOKBOOK Manifold Cooker - Recipe Book. By Jane Bowers, 39 recipes to be used in your Model T cooker ranging from breakfast to dessert including; Clutch-Free Coffee Cake, U-joint Almond Brie, Chug Chug Chili and Blow Out Brownies. 19.95



KRW-CD









KRW TOOL CATALOGS

KRW-CAT

P8

FRT1

KRW-CD Model T Ford K. R. Wilson Service Tools & Garage Equipment, 1909-1931 - 6 Catalogs On A CD-ROM Disc. This CD is in a PDF format for Windows operation systems only.

KRW-CAT K R Wilson Tool Catalog, All the Model T tools available from K R Wilson. Reprint of an original catalog dated 1926. 33.95

SPEEDSTER

P3 Model T Speed & Sport, 224 pages, 300 photos. Lots of information of converting T's for speed 26.50

P8 The Fast Ford Handbook Speed equipment, speedster and dirt track racing information thoughtout this book. 26.50

FRT1 Frontenac Cylinder Heads and Fronty Racing Cars. A reprint of a brochure from the Chevrolet Bros. Mfg. Co. dated April 1, 1925. They were the designers and builders of the Fronty speed specialties and racing units 8.50

CARBURETOR AND DISTRIBUTOR BOOKS
















DR1 C1 KG1 AK1 AK2 AK3 AK4
Instructions for Installing Delco Ignition Equipment on Ford Cars. Instructions for most distributors, old or modern. 4 pages.

DR1 3.50 C1 Bosch Deluxe Ignition System for Fords Front plate parts and instruction book, 4 pages 2.95 Kingston Carburetors for Ford Cars, 15 pages. Instructions and parts for 1913 thru 1917 Kingstons, 3" X 5" KG1 2.50 Illustrated Installation instructions - Atwater Kent Ignition system, type K2, 2 page pamphlet AK1 5.00 AK2 Illustrated Installation instructions - Atwater Kent Ignition system, type LA, 2 page pamphlet 5.00 AK3 Illustrated Installation instructions - Atwater Kent Ignition system, type H, 2 page pamphlet 4.75 AK4 Atwater Kent Starting & Lighting Systems, detailed instruction and diagrams on installation and maintenance for adding starters

AK4 Atwater Kent Starting & Lighting Systems, detailed instruction and diagrams on installation and maintenance for adding starters and generators to late 'teens Fords, 18 pages 18.95

HISTORY AND BIOGRAPHY BOOKS

MTF1 Model T Ford, The Car That Changed The World. By Bruce McCalley. A Classic History! Details information on the specific parts for each year Model T and notes the changes in various components from year to year. Includes information from the Ford Archives and other sources, such as, production statistics, serial numbers and much more. A must for the dedicated restorer. 611 pages including 1350 helpful photos. A 8-1/2 X 11" Soft Cover Book. 29.95

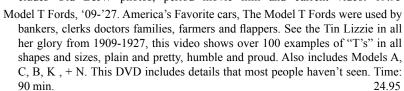




Supe Jobs, Fables and Fotos of the Dry Lake Days of Racing, by Don Pennington. Snapshots, history and stories of the Model T's and other cars raced in the Dry Lakes Days. Soon after the automobile appeared on the streets, their owners began tinkering with them to make more speed. By the 1930's near Los Angeles a new sport was born, land speed racing. This book features a few true (and some not so true) of these stories accompanied by photos taken by Roy "Multy" Aldrich in the 1930's and 1940's. He made one of the first dry lake hot rods every built in 1932 from 1913 Model T and 1924 Model T body. That car is on the cover and is now owned by Don and Steven Lang. 144 Pages. 10" x 8" paperback book.

From Here To Obscurity Hardcover book, 293 pages, 950 pictures. Covering model changes and restoration information for all years and body styles. 42.95

T-HFT Henry Ford's Terrific Model T, DVD. The Model T shrunk Planet Earth by bringing "auto-mobility" to its inhabitants. The "Tin Lizzie" had personality, near human traits that made it a legend in its own time. This video studies Lizzie's character - mechanical strengths and weaknesses which earned it great respect - and some scorn. And it looks at the styling changes which occurred during its 19 year production life. Includes Old B&W photos, period movie film and current video. 19.95




DVD-CMT Commercial Model T's '12-'27. America's Favorite cars. The variety of Ford commercial vehicles provides many pleasant surprises. Depot Hacks, Delivery Cars, TT Trucks, Snowmobiles and many other innovations. Many original Ford trucks and adaptations including a tractor conversion, snowmobile and train railway modifications. Time: 60 Min. 24.95


Ford Motor Company-The First 100 Years, by Robert C. Kreipke. From humble beginnings, Henry Ford rose to become a farsighted captain of industry. Sponsored by the Ford Motor Company, this includes a historic collection of photographs including Ford family photos, old promotional fliers, candid photos of Ford employees at work, and eye-opening panoramic shots of Ford complexes and products. 196 pages.

34.75





T-HFT





DVD-CMT DVD-MTF



FIRST-100



FIRST-100

DVD-MTF














C4

FORD-FR

)

The Model T: A Pictorial Chronology of the Most Famous Car in the World. Authored by Ford Motor Company Corporate Historian Robert Kreipke, the 100th Anniversary book of the Model T features approximately 300 rarely seen or never before published photographs from Ford's archives. It relates the story of the Model T from early development through the production of the fabled fifteen millionth car. Hardbound., 12" x 9" 160 pages.

41.95


C4 Model T Memories 112 pages, mechanical and production data. Also songs, stories, cartoons, and photos of the day. 22.75

FORD-FR Ford to Frisco, by J. Smith Walsh is a short book that details the trip he made in 1915 crossing the county. No paved roads, few bridges and stories of his adventure. 41 pages, 5-1/2 X 8-1/2 soft cover.

P10 Me and The Model T by Roscoe Sheller 217 pages, Humorous true story of the predicaments caused as Model T's replaced horse and buggies. From a Model T Ford dealer's own experiences. 19.95

R6 Glover E. Ruckstell and the Ruckstell Axle, by Glen Chaffin. This man behind the Ruckstell Axle. Glover E. Ruckstell was an important page in the history of Ford. Yet, other than for the Ruckstell Axle, little was ever known about the man and his many achievements. This amazing man led a full, productive and extremely interesting life. Hard cover, 220 pages. 36.95

WILD-T Those Wild & Wacky Model T Fords. DVD. The Model T put the world on wheels when it debuted in the fall of 1908, and the world would never again be the same. This video gives a look at the not so serious side of the "Old Tin Lizzie". Includes many surprises, including assembling a Model T in less than 7 minutes in an open field and a Model T rodeo! 43 minutes long. 18.20







FIRE2







PATE-ENCY

E1

FORD-AV

FORD-AV2

ENGLISHT

PATE-ENCY Pate's Early Ford Automobile Encyclopedia, by Carlton O. Pate III, 2008, Limited edition. This book is all about the early Ford Cars, designed and sold between 1903 and 1909. The development of the cars, accessories used and the different parts that played a part in the success and failure of 'The Ford' cars. Hardcover with over 450 pages of text, pictures, charts and tables. There is also an appendix on DVD disk with over 2800 documents, pictures and video files.

74.95

FIRE1 Fire Fighting with Henry's Model T. The Model T and TT Ford chassis was one of the most widely used commercial chassis for fire apparatus in the 1920's. Contains hundreds of color and black and white photographs of the fire apparatus built on Ford Model T chassis by more than twenty American and Canadian apparatus builders. 135 pages, 8-1/2" X 11". 24.95

Firefighting With Henry's Model T, Vol 2, By William Killen. Over 250 pages featuring hundreds of color as well as black and white photographs of firefighting apparatus built on the venerable Ford Model T chassis. The second edition features interesting stories of unique brands such as the Hallock Chemical Engine, the history of several fire departments where their first motorized fire apparatus was a Model T Ford and Model T fire apparatus from Australia, Canada, New Zealand, United Kingdom and Finland.

FORD-AV The Aviation Legacy of Henry & Edsel Ford by Timothy J. O 'Callaghan, 208 pages many photos, was written to chronicle Henry and Edsel Fords' contribution to the story of aviation during a most critical period of its development. The fabulous Ford Tri-Motor, Henry Ford's tiny "Flivver" and the B - 24 Liberator, were all important milestones on the journey from the stick and fabric planes of World War I to the all-metal commercial airliners and mighty bombers of World War II.

37.95

FORD-AV2 Henry Ford's Aviation Ventures Video, 1924-1936, The history of Ford aviation through the eyes of the Ford motion picture cameramen. This presentation of Ford aviation between was compiled from thousands of feet of this silent film from the Ford archives, most of which has never been seen by the public. 40 minutes video.

ENGLISHT The English Model T Ford, A Century of the Model T in Britain. By Bruce Lilleker, Martin Riley and Neil Tuckett, with help from members of the British Model T Ford Register of Great Britain. They have spent more than six years researching and creating this wonderful book. The Model T was first shown outside the USA at the London Motor Show on November 13 1908. Ford's first and largest overseas plant was opened in Manchester, England in 1911. This book covers social and people issues as well as a very large number of models that were not made in the USA. It also includes details on the use of the Model T in the First World War and into the 1920"s. 304 pages, over 300 mainly period pictures. Hardcover, 8-1/2" x 12" 49.95

FORD SALES LITERATURE REPRINTS

- FSL1 Ford Motor Cars, 1905. Shows the Model B and Model C Fords in several variations, including the first collapsible top. Illustrated, 28 pag-
- Ford Motor Cars, 1906. Tells the whole exciting story of the Model F, and FSL2 Model K. Fully illustrated, 23 pages.
- Ford Motor Cars, 1907: Model K. Illustrated, 20 pages. 4.00 FSL3
- FSL5 Ford Motor Cars, 1907: Model R. Sales brochure for the car with the large plowshare fenders at the front. Illustrated, 20 pages.
- Ford Motor Cars: Model T Advance Catalog. Advance catalog advertis-FSL9 ing the first Model T cars. Fully illustrated. 11 pages.
- FSL10 Ford Model T: Souvenir Booklet, 1909. A cut-out of the 1909 Ford cleverly designed into a catalog for the first Model Ts. Illustrated, 15 pages. A great and unique collector's item!
- FSL11 Ford Motor Cars, 1909: Watch The Fords Go By. Sales brochure with superb illustrations. 30 pages
- FSL12A Ford Motor Cars, Souvenir Booklet 1910. Many illustrations 13 page 4.00
- FSL14 Ford Motor Cars, 1911. 15 pages.
- FSLCC Ford Closed Cars. This small foldout brochure from Ford Motor Co. advertises why you should buy a closed car. 1920-23
- FSLTT Ford Truck. This small foldout brochure from Ford Motor Co. advertises the economy and efficiencies of Ton Trucks.
- Ford Sales Data Book. This unique book contains many unusual and in-F67 teresting facts and figures about Ford cars and the Ford dealer organization. The year of this book is 1926-27, but it is a great general interest book for any T owner. 40 pages.
- FSL1927 The Ford Car of Today 1927. This is a Fold-Out Sales Brochure Ford passed out in 1927. It proclaims the virtues of the Tudor Sedan, Coupe and Fordor. Read why it's the "Car of Today"
- FSL18 The Story of the Race. The early cross-country race over nearly impossible roads. 6/4/1909, illustrated. 15 pages in 2 colors.
- FSL19 The Doctor and his car, 1912. First piece of automotive literature written for doctors. Interesting to collectors. Fully illustrated, 15 pages. 4.00
- FSL21 The Car That Delivers the Goods. 1912. An excellent example of early automobile marketing. Explains at length why the car is cheaper to operate than the horse. Illustrated. 21 pages in 2 colors.
- FSL22 Ford: The Universal Car, 1912 Model T. Illustrations identify the brass work of the Model T. Includes service information, specifications, and a listing of Ford factories and their locations. 18 pages.
- Ford: The Universal Car, 1913. Cut-away photos of parts. 31 pages 6.50 FSL23
- Ford: The Universal Car, Enclosed Cars, 1915. This book has phantom FSL24 photos showing interiors of cars. 15 pages in 3 colors.
- FSL25 The Universal Car in Business and Service, 1917 Pictures of the one-ton truck, plus commercial bodies. Illustrated, 56 pages
- Ford: The Universal Car, 1919. Early day catalog in color, 24 pages 4.00 FSL26
- FSL27 Some Ignition Problems and their solution. Provides "do's" and "don'ts" for the 1910 Model T Ford owner. Illustrated, 14 pages. 4.00
- TSB2 Sales Brochure - The Hand Of A Master - The Eye Of An Expert. This foldout brochure points out the reasons why Ford servicemen & parts are right for you 1922.
- Sales Brochure The Prominent Part Played By Genuine Parts. TSB3 This small foldout brochure explains why buying cheaper counterfeit parts is not the way to go when maintaining your precious Model T purchase. 1922.
- Sales Brochure How You Can Get Your Wish, A foldout brochure TSB6 that covers the finer points of the available Model T's & 10 the "Ford Weekly Purchase Plan".



FSL1



FSL5





FSL2





FSL12A



FSL14



FSL11

FSLCC

Ford

CAR of TODAY







FSL18



FSL19



FSL21





FSL23



FSL25





FSL27







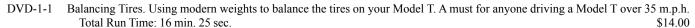
TSB6

MTFCA RESTORATION DVD's

Prepared and edited by the staff and members of

The Model T Ford Club of America.

SERIES-1-DVD Complete set of five Series 1 DVD's (DVD-1-1 thru DVD-1-5) \$64.95



- DVD-1-2 Model T Tires Part I. Covers the types of rims and tires used by T's; Tools, repairing rims and mounting tires. How to mount a tire on a clincher rim. Run Time: 26 min. 56 sec. \$14.00
- DVD-1-3 Model T Tires Part II. Covers building a tire mounting station; mounting tires on the drop center-type and split rim type rims, tools and tips on repairing rims. Total Run Time: 24 min. 12 sec. \$14.00
- DVD-1-4 The Model T Fuel Filter. Restoring different types of fuel filters, installing fuel line shut-off valves. Run Time: 15 min. \$14.00
- DVD-1-5 Model T Bands. Changing the transmission band linings. Covers the types of transmission bands and linings available; inspecting and restoring bands; adjusting bands; tips and tools needed. Total Run Time: 15 min. 2 sec. \$14.00

601. Teached water From the control of the control

SERIES-2-DVD Complete set of five Series 2 DVD's, (DVD-2-1 thru DVD-2-5) \$64.95

- DVD-2-1 Restoring the Transmission (Hogshead) Cover. Types of hogsheads, tools and tips, disassembly, pedal straightening, pedal alignment, O-rings, sealing techniques, and assembly. Run Time: 20 min. 21 sec. \$14.00
- DVD-2-2 Restoring the 'T' Cutout. Types of cutouts. Function of the cutout. Testing, selecting, disassembly, modernizing with a diode, assembly and testing. Total Run Time: 38 min. 10 sec. \$14.00
- DVD-2-3 Alignment. Tools needed, special era tools used, how to align using a tape measure, front end inspection, proper caster, camber and toe-in of the front end for T's. Also tips on rear end alignment. Run Time: 23 min. 31 sec. \$14.00
- DVD-2-4 Restoring the 'T' Transmission. Part I. Disassembly, tools needed, cleaning, inspecting, methods of checking for cracks, plus tips and suggestions. Total Run Time: 42 min. 6 sec. \$14.00
- DVD-2-5 Restoring the 'T' Transmission, Part II. Tools and special jigs, re-assembly secrets, lubrication, repair techniques, old and new clutch plates, critical measurements and testing, tips and suggestions. Run Time: 53 min. 2 sec. \$14.00



SERIES-3-DVD Complete set of five Series 3 DVD'S (DVD-3-1 thru DVD-3-5) \$64.95

- DVD-3-1 Model T Coils I. Do you know which coil is the proper coil for your Model T? This video covers both the Ford-made coils as well as those produced for Ford by other manufacturers. Run Time 22 min. 51 sec. \$14.00
- DVD-3-2 Model T Coils II. Repair and rebuilding a coil. How it works. How to select a coil to rebuild. Tips and tricks. Time 40 min. \$14.00
- DVD-3-3 Model T Coils III. How to adjust your coils for maximum performance. What to look for when installing new points. Testing your coils. Overview of various coil testing machines available during the T era. Run Time 38 min. 14 sec. \$14.00
- DVD-3-4 Restoring the Generator. Covers the Model T generator—how it works, how to repair and rebuild it. Includes tips and tricks for disassembly and assembly as well as equipment used in testing. Run Time: 31 min. 36 sec \$14.00
- DVD-3-5 Restoration of the Starter. How the starter works, how to test and rebuild; tips on eliminating oil leaks. Run Time 19 min. \$14.00



SERIES-4-DVD Complete set of five Series 4 DVD's, (DVD-4-1 thru DVD-4-5) \$64.95

- DVD-3-5 Restoration of the Starter. How the starter works, how to test and rebuild; tips on eliminating oil leaks. Run Time 19 min. \$14.00
- DVD-4-1 Electrical Overview. Overall look at the progression of the electrical system from 1909 thru 1927. Time 18 min. 52 sec. \$14.00
- DVD-4-2 Brush Plate Restoration. Generator and starter brush plate. Run Time 41 min. \$14.00
- DVD-4-3 Speedometer Restoration, Part 1. Tips on selecting a used speedometer. Restoration techniques of a Stewart Warner model 100 speedometer. Total Running Run Time 57 min. 48 sec. \$14.00
- DVD-4-4 Speedometer Restoration, Part 2. More restoration techniques, as well as, a restoration of a Stewart Warner model 160 speedometer. Total Running Run Time: 35 min. 8 sec. \$14.00
- DVD-4-5 Speedometer Restoration, Part 3. Additional restoration tips. How a speedometer works, the proper running gear and installation. Run Time 45 min. 11 sec \$14.00



SERIES-5-DVD Complete set of five Series 5 DVD's, (DVD-5-1 thru DVD-5-5) \$64.95

- DVD-5-1 Restoration of the T Rear End, Volume 1. Covers the regular T rear axle and the Ruckstell axle. Shows the types of housings used through the years, disassembly techniques, inspection tips and more. Run Time: 48 min. 34 sec. 14.00
- DVD-5-2 Restoration of the T Rear End, Volume 2. Inspection, axle rebuilding, sources and tips. Run Time: 46 min. 03 sec. \$14.00
- DVD-5-3 Restoration of the T Rear End, Volume 3. Drive shaft, rear end reassembly and adjustment tips. Run Time: 50 min. 37 sec. \$14.00
- DVD-5-4 The Model T Radiator. View each Model T radiator style from 1909-27. Tour the Brassworks manufacturing shop and learn how a radiator cools; causes of failure; see how a radiator is built. Run time: 45 min. 07 sec. \$14.00
- DVD-5-5 Restoration of the Model T Manifold. See how you can bring it back to original shape. Run time: 29 min. 04 sec. \$14.00



SERIES-6-DVD Complete set of five Series 6 DVD's, (DVD-6-1 thru DVD-6-5) \$64.95

- DVD-6-1 Restoration of the Model T Fan. Production changes. Restoration techniques. Run Time: 20 Min. 10 sec. \$14.00
- DVD-6-2 Cam replacement. Replacing without removing the engine. Measuring, timing, tips and more. Run Time: 58 min. 40 sec \$14.00
- DVD-6-3 Spoke Tightening, Examines fixes for loose spokes. Ever see a "T" with aluminum spokes in place of wood? Also includes handy, easy to make tools and tips. Run Time 36 min. 40 sec. \$14.00
- DVD-6-4 Restoration of the Model T Steering Column. Production changes, types of steering wheels, how to disassemble and restore the column, gear ratios, altering a column to make a Torpedo column, tips, and a special section on accuracy for Model T steering Run Time 1 hour 17 min. 20 sec. \$14.00
- DVD-6-5 The Model T Frame. Covers the changes during production, what to look for in choosing a frame, how to check a frame for straitness, how to correct a bent frame, frame members, painting and more. Run Time 29 min. 45 sec \$14.00




SERIES-7-DVD Complete set of five Series 7 DVD's, (DVD-7-1 thru DVD-7-5). \$64.95


- DVD-7-1 How to Start and Drive a Model T. Featuring Matt Foye. Learning the proper way to start and to safely drive a Model T. Total Run Time: 27 min., 25 sec. Available on DVD only. \$14.00
- DVD-7-2 Model T Accessories. Fred Houston shows us many of the era T accessories as well as a visit to the Smith Collection where "Speedy" Bill Smith shows some of his favorites. Total Run time: 49 min., 11 sec. Available on DVD only \$14.00
- DVD-7-3 Chassis Alignment. Milt Webb shows us methods to align the chassis so you will get the most out of your T. We also look at an air-conditioned Model T. Run Time: 50 min., 52 sec. Available on DVD only. \$14.00
- DVD-7-4 Model T Safety 1. Fred Houston takes us through some great safety tips from seat belts to the latest in signal lights for your T. Run Time: 46 min., 51 sec. Available on DVD only. \$14.00
- DVD-7-5 Model T Safety 2. The MTFCA Safety Check List. Matt Foye shows the best way to use the check list to keep our Ts in safe condition run time: 37 min., 27 sec. Available on DVD only. \$14.00


SERIES-8-DVD Complete set of five Series 8 DVD's, (DVD-8-1 thru DVD-8-5). \$64.95

- DVD-8-1 Model T Fashions Melanie Patton shows us Model T Era fashions. Run Time: 28 min. 54 sec. \$14.00
- DVD-8-2 Metal Work 101 Larry Azevedo demonstrates the basic equipment in making replacement panels for Model T restorations. Run Time: 22 min.. 22 sec. \$14.00
- DVD-8-3 Taking a Model T out of Mothballs Part 1 By Milt Webb, What to do to get a T running after many years of sitting in a barn. He shows what should be done to make that T ready for durable touring. Run Time: 56 min. 58 sec. \$14.00
- DVD-8-4 Taking a Tout of Mothballs Part 2 Milt Webb's tips and demonstrations. Run Time: 1 hr. 09 min. 08 sec. \$14.00
- DVD-8-5 Taking a T out of Mothballs Part 3 Milt Webb's tour of two old Model T's that have been revived from being stored for long periods of time. Run Time: 53 min. 09 sec. \$14.00






















TLCA TLCB TLCD TLCL TLCM TLCT TLCW

GENERAL RESTORATION HANDBOOKS

- TLCA Antique Auto Body Accessories for the Restorer. This book is a reproduction of the Automobile Equipment Company catalog from 1910-1911. You will find original pictures, descriptions, and prices for a dizzying array of early accessories, hardware, tools, fluids for every use, and even some specifications, dimensions and cutaway views. Contains hard-to-find information on a golden age of automobiles.
- TLCB Antique Auto Body Brass Work for the Restorer. Will help you identify and date brass parts. Included are pictures with descriptions, part numbers, some specifications, dimensions, cutaway views and prices. Discusses brass lamps, horn, speedometers, clocks, windshields, and more. Includes an index by brand name, 127 pages soft bound.
- TLCD Antique Auto Body Decoration Work for the Restorer. Find out how to stripe, ornament, or monogram your antique vehicle. There are 225 illustrations including 100 line drawings detailing striping, spoke and scroll design and early commercial car lettering, and 100 more depicting representative monograms and family crests. 127 pages, softbound.
- Antique Auto Body Leather Work for the Restorer, by Herbert J. Butler. This guide shows you how to reupholster seats, doors, headliners, and interior trim. Details tools and materials used, including items such as leather, cloth, leatherette, padding lacing, trim hardware, etc. Learn about cutting curtains, filling cushions, and more. The publisher states that "for mastery, this practically lost art requires no more than common sense, coupled with qualified instruction. 127 pages, softbound.
- TLCM Antique Auto Body Metal Work for the Restorer. Find out how to work on wood-framed metal bodies with this book. Text from "Practical Sheet Metal Work." by William Neubecker. This includes 150 illustrations that detail the methods and sheet metal patterns basic to the fabrication of every body panel from layout drawings. Learn construction details such as scale drawing, patterns, cutting and punching the body, fastening the body to the chassis, constructing the panels and body, soldering and smoothing the riveted joints and more. 127 pages, soft bound.18.75
- Antique Auto Body Top Work for the Restorer. A variety of representative tops are described, and from these the precise design and measurements of a particular top reconstruction today may be determined by the individual restorer. Information on: dimensions from body measurements, early development/construction, bows, sockets, joints, production design, the apron or storm front, oiling old straps, and much more. Includes illustrations, diagrams, drawing, design and construction of every body type. 127 pages, soft bound.
- TLCW Antique Auto Body Wood Work for the Restorer, by C.W. Terry with Arthur Hall. Details of the principles of design from that era, rules of thumb for proportions of particular body types, and specifications for the wood & metal typically used on bodies. Learn about putting together bodies in that era, such as chassis framing, kinds of joints, materials, panel work, iron work, mounting (to allow for movement), making corners in wood, and much more. Includes illustrations, diagrams, drawing, design and construction of many different body types. 127 pages, softbound.19.95
- TLRD Automotive Radiator Construction and Restoration for Antique and Classic Cars, (and maintenance). This is reproduced from a 1921 book. Learn how to prevent and fix leaks, and how to clean, solder, and remove circulation obstructions. Find out about tinning (solder coating) and soldering iron & torch techniques and much more. 192 pages, hard bound. Contains information that you won't find anywhere else.

 17.50
- TLUL Essentials of Upholstery & Trim for Classic and Vintage Cars. A how-to book for upholsterers. Includes French pleating, diamond and biscuit tufting, headlining, negligee and plain work. It is detailed and supported by a collection of photographs. 176 pages/110 illustrations.





D TLUL

Used and NOS Parts Call for Availability



Technical Support 978-939-5500



RUCKSTELL AXLE CONVERSION KITS

Change your standard Model T rear axle into a

Ruckstell Two Speed Rear Axle!

The Ruckstell axle allows for an additional lower gear in the rear end. This allows you to shift into a lower gear to climb hills while the motor is in high gear for faster speed. The kit comes complete with all the parts and instructions needed to convert your existing rear end into a Ruckstell two speed rear end. All parts are made in the USA and are of the highest quality.

NOTE: An exchange core of the drivers side rear axle housing is required or a refundable core charge of \$75.00 will be added to the sale price of the 1913-25 kits and a \$90.00 charge for the 1926-27 kits. Housing cores must have a good backing plate and not be pitted. The housing tube must be straight and not dented. The center casting can be damaged because it will be replaced.

Lead time may very for this item. Please call our Customer Service Line for the current lead time.

RUX-KIT1A Ruckstell axle kit. Small brake drum, machined for use with early style closed drive shaft spool. 1913-19 2399.00 RUX-KIT1B Ruckstell axle kit, use with small brake drum. 1919-25 2379.00 kit Ruckstell axle kit, use with large drum. 1926-27 2680.00

RUCKSTELL MANUALS

RX1 Restoring a Ruckstell for a Model T Ford, By Milton Webb. The contents include performance and safety recommendations, parts inspection, restoration, component sub-assembly, final assembly, installation into chassis, tuning up and HOW TO DRIVE A RUCKSTELL EQUIPPED MODEL T FORD. Soft cover, 8-1/2" x 11", 54 page spiral bound, with many color photos.

RX3 "Ruckstell Rear End, Repairing and Restoring the Model T" Ford by Milt Webb, Glen Chaffin, and Bruce McCalley 38 page repair manual, includes many photos, illustrations and information not previously available, very detailed, a must for rebuilding. Applies to all Model T rear axles, not just Ruckstells.

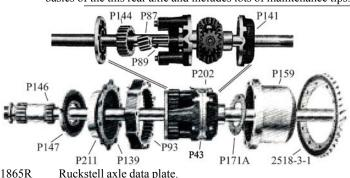
R2 "Ruckstell Operating Instruction" booklet, illustrated 6 page pamphlet.

R3 "Ruckstell Assembly Instructions", illustrated 2 page pamphlet, instructions that came with Ruckstell when new.

R4 "Ruckstell Parts List", 6 pages, fully illustrated. Reprint of original parts list, complete listing for cars and trucks. 7.25

"Lubrication, Adjustment and Care of the Ruckstell Axle". 23 pages 7.25 R5

RX2 "Ruckstell Service Manual", this 12 page book, with 35 illustrations. Covers all the basics of the this rear axle and includes lots of maintenance tips.



Ruckstell axle data plate 1913-27 4.95 each Ruckstell shift rod assembly, original style rod from shift lever to rear end, 2 piece set.

Ruckstell shift rod assembly with adjustable clevis. Allows you to fine tune location of the shift lever so it will not hit the seat or dash. 1913-37 84.95 each

Shift rod support, mounts on drive shaft tube, supports shifter rod 1913-27 15.95 each P206

2518-3-1 Ring & Pinion gear set, 3 to 1 high speed ratio, (39 tooth ring and 13 tooth pinion gear), Replaces standard ratio ring and pinion gears. Allows your Model T to run at higher speeds with lower RPM. (These gears are not recommended for heavy T's such as Sedans, Center Doors and Coupes.) For best performance use with a Ruckstell rear end. 1909-27







RUCKSTILL AXL 0 DELIVER THIS BOOKLET TO PURCHASER BUCKSTELL ALES A MPC. S

5.25



RX1





R3

72.95 each

325.00









P38A



P38

P38A

RUCKSTELL, Continued

P43	Differential casing bolt and nut set for P202	1913-27	13.75	set
2564	Clevis pin for shift rod, 2 required310 diameter	1913-27	.20	each
2564OS	Oversize clevis pin for worn shift rod and levers340 diameter	. 1913-27	.45	each
P87	Pinion gear, (idler), 3 piece set.	1913-27	79.50	set
P89	Pinion gear, (idler) pin set, 3 piece set.	1913-27	25.50	set
P93	Internal ring gear.	1913-27	172.95	each
P98A	Shift lock arm and spring, part of P158A.	1913-25	39.50	set
P98C	Shift lock arm and spring, part of P158C.	1926-27	49.95	set
P113	Yoke, shift clevis, part of P158A.	1913-27	68.75	each
P117	Plunger for P158A.	1913-25	23.00	each
P117B	Plunger & roller assembly, part of P158C.	1926-27	39.25	set
P117BR	Roller & pin, part of P117B.	1926-27	12.25	set
P122	Yoke, (shift fork), part of P158A.	1913-25	71.00	each
P122A	Yoke, (shift fork), part of P158C.	1926-27	95.70	each
P123	Shift Finger.	1926-27	62.50	each
P124	Shift yolk leaf spring assembly, part of P158C.	1926-27	39.50	set
P127	Shifter gasket for P158A and P158C.	1913-27	1.75	each
P128S	Ring gear bolt and washer set, 20 piece set.	1913-27	59.95	set
P138	Pin set, 2 piece, for P113.	1913-25	2.45	set
P139	Bronze thrust plate.	1913-27	199.95	each
P141	Differential housing, RIGHT (part of P202).	1913-27	102.25	each
P143.540	Thrust washer pin (for P159) 2 required per car, 0.540" long.	Use with no	ew P171	A that
	replaces worn fiber washer or if a shim is needed with old v	vasher. Inst		
	the ends are just under flush with the surface of both washers	s.1913-27		each
P143.550	Thrust washer pin, 0.550" long, use with new P171A	1913-27		each
P144	Sun gear, (center gear).	1913-27	76.75	
P145	Gear locking thrust plate, (with 6 holes).	1913-27	115.75	
P146	Sliding clutch gear.	1913-27	102.25	
P147	Gear locking notch plate, (with 2 notches).	1913-27	102.25	
P148A	Shifter housing (for P158A).	1913-25	129.95	
P148C	Shifter housing (for P158C).	1913-27	160.30	
P151A	Housing Plug, 1-1/8" (for part #P158A).	1913-27		each
P151C	Housing Plug, 1-1/4" (for part #P158C).	1913-27	1.00	each
P151D	Housing Plug, 1/2" (for part #P158C).	1913-27		each
P158A	Shift lock assembly, (rear housing shifter), complete. Fits			
D150G	1920-25 axles.	1909-27	313.25	
P158C	Shift lock assembly, (rear housing shifter).	1926-27	452.50	set
P158BS	Mounting bolt set for P158, early brass body.	1913-27	10.55	set
	Mounting bolt set for P158A, cast iron body.	1913-25	11.60	set
	Mounting bolt set for P158C, large cast iron body.	1926-27	16.85	set
P158CP	Spring tension adjusting plug for P158C.	1926-27	5.25	set
P158CRS	Shifting fork pin & roller set, for P158C.	1926-27	15.40	set
P159	Ring gear support housing, (bell housing).	1913-27	129.75	
P160	Differential housing, LEFT (PART OF P202).	1913-27	169.00	
P160BS	Bronze bushing 3 piece set, used to re-bush worn pin holes in P		12.80	set
P163	Spring for shift lock plunger, P117.	1913-27		each
P163B	Spring for P117B.	1913-27		each
P164A	Locking set screw and nut, top (for P147).	1913-27	5.25	each





P171A	Thrust washer, Steel. Original fiber washers should be replaced with this steel one which provides a better bearing surface. Use the P143.550 pins in P159 which are longer pins to prevent the inner and outer steel washers from rotating. Pin ends should be just under flush with the surface of the thrust washers. NOTE: You also may need to				
	use the following shim if your housing is worn.	1913-27	5.95	each	
2529.010	Thrust plate shim, spring steel, 0.010", use to adjust clearance rier and the axle housing.	e between t 1909-27	he center 4.25		
2529.015	Thrust plate shim, steel, 0.015"	1909-27	4.60	each ¶	
P11-ORIG	Shift lever knob, Original shape and size knob, no script.	1913-27	27.95	each	
P11R	Shift lever knob, the side view shape is oval, Ruckstell script or is not original, but some people like it as a fun accessory.	n top of kno 1913-27	b. This s 4.75		
P189A	Hand shift lever. This is the original style that comes car. It has a cast bracket that mounts where the rear of tor.			mo-	
P189B	Hand shift lever, left hand, allows you to work gas with your your left. Fits through emergency brake hole in floorboard lineup lever on cross shaft. Has bearing on cross shaft, ear included.	ds. Welding	g is need	ed to knob	
P189TRIM	Floor board Ruckstell shift lever trim, flat steel	1913-27	10.50	each	
P193A	Shift lock arm spring, part of P98A and P98C.	1913-27	4.75	each	
P200	Cup washer, Fits under spring on P98A and P98C.	1913-27	4.10	each	
P200S	Felt oil seal, use with P200.	1913-27	.50	each	
P202	Ruckstell differential assembly (P43, P141 & P160).	1913-27	265.00	each	
P211	Ruckstell ball bearing, used with P139	1913-27	88.95	each	
P1067	Ton truck, Ruckstell thrust washer, fiber	1913-27	9.40	each	
DEAD	DEAD END and DDIVE QUART TOOL Q				

REAR END and DRIVE SHAFT TOOLS

16

2505BMT	Rear Axle Holder. Bench Mount. This is a duplicate of the KRW rear axle tool that is bolted to your work bench. Designed to hold axles and center differential parts when
	working with them. 1909-27 195.00 each
2509SP	Rear axle sleeve puller, removes and installs axle sleeves without damaging them. 1909-27 13.95 each
2531BT	Thrust plate pin removal kit. If the 2531B pins have been sheared off in the rear axle housing, this is the tool you need to remove the old pins! Kit comes with drills, tap screws and instructons. 1911-27 10.45 kit
2559DR	Driver tool for hub brake cam bushing, use for installation and removal. For 1909-1925 bushing, will not work on larger 26-27 bushings. 15.95 each
2566RST	Tubular rivet setting tool for brake bands. This tool can be used on tubular style rivets. It is most often used for 1926-27 emergency brake band linings and linings on accessory brake bands, such as Rocky Mountain brakes. This plier-like tool holds the rivet while you apply pressure to set the rivet into the lining and band. For added leverage it allows you to hit the back side of the pliers with a hammer. 27.95 each
2566RVTL	Riveting tool for brake linings, removes old rivets, drills and countersinks lining and swedges new tubular style rivets. 1926-27 and TT truck. 1926-27 24.95 each
2581DR	Drive Shaft Bushing Driver, used to assist in installing the bushing in the drive shaft torque tube. 1909-27 12.95 each
2581TPL	Drive shaft front bushing puller, removes bushing #2581 from the drive shaft tube. 1909-27 26.25 each
2581TR	Drive shaft front bushing facing reamer. 1909-27 77.95 each
3Z-627	Rear axle entering wrench, exact reproduction of an original Ford tool. Used to turn and line up the U-Joint when installing the rear end into the back of the motor. 1909-27 39.95 each
2582T	Drive shaft tube installation tool. A very handy tool! It stretches across the top of each side of the frame rails and has an adjustable "J" hook that holds the drive shaft in position as you install the engine. The "J" hook has a wing nut that allows easy adjustment to get the drive shaft at the right height. 1909-27 25.50 each

Open end to allows use from under or above the car.

1909-27



REAR AXLE HOUSING

2500RIV	Axle housing rivets, attaches the axle tubes to the housings.	1911-14	9.95	set
2501U	Axle housing, right, USED, (Limited Availability)	1916-25	75.00	each
2501BU	Axle housing, right, USED, (Limited Availability)	1926-27	90.00	each
2502U	Axle housing, left, USED, (Limited Availability)	1916-25	75.00	each
2502BU	Axle housing, left, USED, (Limited Availability)	1926-27	90.00	each
2503S	Rear axle housing bolt and nut set, 14 piece. Bolts used to co	nnect the two	halves	of the
	rear axle together.	1913-27	1.95	set
2504	Rear axle case gasket, used as a paper shim between rear a	xle housings	to give	more
	space if the rear end is too tight with new thrust washers.	1913-27	1.35	each
2504S	Rear end gasket set. All the gaskets and paper shims requir	ed for the rea	ar axle,	drive [
	shaft and U-joint, 7 piece set.	1913-27	2.95	set
2504NS	Rear axle and drive shaft castle nut set, 14 piece.	1909-27	12.75	set
	-			



2502U

2502BU

2501U

2501BU



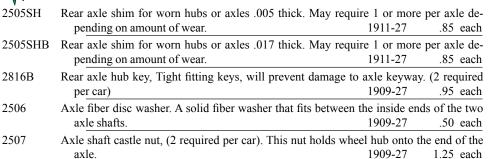
NOTE: You must reuse your existing axle gears with the following rear axles, they are not being reproduced at this time.

2505HS Rear Axle shaft made of high strength Steel Alloy 4140. These axles are stronger and harder than most other modern replacements. In addition to the improved strength these axles are 1/16" longer than standard to eliminate the need to use shims to compensate for worn hubs. The extra 1/16" causes no problems if your hubs are not worn or if you use modern accessories such as floating hubs or Rocky Mountain Brakes.

1911-27 89.95 each
2505W Axle shaft for wide track rear end
1912-27 105.95 each



Lang's Tech Tip: The following tapered shim tightens up a loose wheel if the hub or axle is worn. It also shims the hub out so the brake drum does not hit the side of the brake shoes or backing plate. You may need more than one shim per axle depending on amount of wear. (These are a must for use with the Rocky Mountain brakes for 1909-1925 because a larger drum is used to increase braking power.)









"SAFETY" FULL FLOATING REAR HUBS

The Ford rear axle transmits the weight load from the housings, through the axle shaft and onto the wheel hub. This causes severe strain on the axle shaft. These floating hubs transfer the weight from the axle housing directly to the wheel removing load strain on the shaft. The kit replaces the outer roller bearings and sleeves with reliable modern bearings. The axle housing must be modified by cutting 1" off the outer tubing. In the event of an axle breaking you won't lose your wheel with these hubs! Instructions included. (2 required per car.)

2508SFFloating Rear Hub, for wood Model T wheels1909-27299.95 each2508SFBFloating Rear Hub, for wire Model T wheels1926-27265.00 each2508SFMKWood wheel installation kit. The tools required to correctly install the safety full

Wood wheel installation kit. The tools required to correctly install the safety full floating rear hubs for wood wheels only. Includes a 6 point 9/16 modified socket used to tighten the countersunk carriage bolt nuts and a drill and tap used to install 6 safety bolts that keep the hubs firmly attached together. Includes instructions.

1909-26 38.95 set



REAR AXLE GREASE/OIL

404G Sealer Additive for Rear Axles. Add this to whichever rear axle lubricant you use. It is made with LIQUILON ®, which reduces friction by coating gears and internal parts. This all-purpose lubricant and sealant is for applications that require the best lubrication available. This 2 oz. container will lubricate one Model T differential.19.95 each

Rear axle "grease", 600W Oil. Heavy weight, clinging oil specifically made for the Model T rear end. 1 quart required. 1909-27 8.75 quart

Lubraplate gear lube for all rear ends. This is a modern lubricant with superior lubricating qualities. It won't hurt brass thrust washers, 1 quart container

140W	Lubraplate 140W gear lube for standard rear ends.	1909-27	26.50 quart
90W	Lubraplate 90W gear lube for Ruckstell rear ends	and auxilia	ry transmis-
	sions.	1909-27	25.50 quart
2500SG	Suction gun for removing and replacing rear axle oil.	1909-27	19.95 each

AXLE BEARINGS and SLEEVES

MODERN OUTER or INNER REAR AXLE BEARING KITS. These kits replace the standard axle shaft bearing, axle sleeve, and both inner and outer oil seals. The bearings have seals in them that eliminate grease leaks and scheduled maintenance. Two of each required per car. The outer bearing kit requires no modifications to the axle or axle housing. The axle shaft has to be machined to use the inner bearing kit.

2508DUAL Modern rear bearing kit with dual TIMKEN bearings. These bearings slip right into the axle housing. The bearing has a grease seal at each end and an O-ring to seal the body to the axle tube housing. Also has a ridge that allows you to remove them easily from the housing.

1909-27 169.95 each
Modern outer rear axle bearing kit.

1909-27 199.95 each
Modern inner rear axle bearing kit,

Axle shaft roller bearing, 4 per car. This does not have oil grooves on the rollers so it is NOT RECOMMENDED for outer roller bearing use. We recommend using either a good used bearing or the modern style bearing. NOTE: These bearings are not sealed and need be packed with grease (part# 2833GRT) in the same manor as the front wheel bearings.

1909-27 14.50 each

AXLE SLEEVES and SLEEVE PULLER

Lang's Tech Tip: The sleeve wears faster than the bearing. It is recommended to use new sleeves even when using old bearings. To determine the right from the left sleeve hold the sleeve so you are looking at the V-slot and the slot points down. If the hole is on the right it is the right sleeve - if on the left it is the left sleeve.

Excellent quality sleeves, made according to the original Ford blueprints, duplicating the material, thickness, hardness, etc.

2509QE	Axle bearing sleeve, right, 2 per car, Best quality	1909-12	24.25	each
2509BQE	Axle bearing sleeve, left, 2 per car, Best quality	1909-12	24.25	each
2509QL	Axle bearing sleeve, right, 2 per car, Best quality	1912-27	24.25	each
2509BQL	Axle bearing sleeve, left, 2 per car, Best quality	1912-27	24.25	each
2509SP	Rear axle sleeve puller, removes and installs axle	sleeves with	out dam	aging
	them. (For Ton Trucks use #2509SPTT)	1909-27	13.95	each

AXLE HOUSING CAP SETS

NEOPRENE OUTER GREASE SEALS - This is a modern neoprene seal, with two "O" rings, installed in an aluminum cap. The aluminum cap is turned (not cast as other seals) for added strength. It replaces the outer axle housing cap set (part number 2510S) and provides a simple solution to rear wheel grease leaks.

2510N	Neoprene outer grease seals for rear axle.	1909-17	45.40	set
2510NB	Neoprene outer grease seals for rear axle.	1918-27	45.40	set

Axle housing cap set. Complete set of the Parts# 2510, 2510A and 2510B. Fits on wheel end of housing and holds felts in place. Correct for 1918-27, can be used on earlier cars but will fit loosely, cap will need to be wedged to fit. Part #2510N or 2510NB—are recommended for a better fit and seal. (1 set per car) 1909-27 5.95 set





90W 140W 600W









2509SP





2509BQE 2509BQL

2509QE 2509QL







2510S

AXLE HOUSING CAPS and FELTS, Continued

Axle housing cap, fits on wheel end of housing and holds felt, part #2510B in place.

Correct for 1918-27, can be used on earlier cars but will fit loosely, cap will need to be wedged to fit. Part #2510N and 2510NB are recommended for better fit and seal.

(2 required per car.)

1909-27

Axle cap steel washer only, from above set, goes between the felt washer and the axle bearing. (2 required per car.)

1909-27

65 each

bearing. (2 required per car.) 1909-27 .65 each
2510B Axle cap felt washer, from above set (2 per car.) 1909-27 .65 each

Axle inner oil retainer, leather, Only used with original springs. 1909-27 4.75 each
Axle heavy inner felt, 1" thick felt seal, push into housing behind the outer roller bear-

Axle heavy inner felt, 1" thick felt seal, push into housing behind the outer roller bearing. Up to 3 needed per side. This accessory was sold in the 1920's and can be difficult to install (we recommend part# 2511AS for a better seal).1909-27 1.50 each



2510B

NEOPRENE INNER OIL SEAL

2511AS Modern inner oil seal set, neoprene boot style. These seals install behind the outer bearing and sleeve and help prevent rear end oil from leaking on the brakes. (Replaces 2511S inner oil seals and will not damage axle like the reproductions of the original style leather, spring and washer combination.) 1909-27 16.50 set

DIFFERENTIAL CASE & STUDS

70 each
90 each
95 each
-

RING & PINION SETS, 1909-1927

2518-97B Ring & pinion gear set, standard ratio, (40 tooth ring gear and 11 tooth pinion gear), (3.63 to 1 ratio). 1909-27 332.00 set

2518-3-1 Ring & pinion gear set, 3 to 1 high speed ratio, (39 tooth ring and 13 tooth pinion gear), Replaces standard ratio ring and pinion gears. Allows your Model T to run at higher speeds with lower RPM. Recommended for Ruckstells, (These gears are not recommended for heavy Model T's such as Sedans and Coupes.)
325.00 set

RING GEAR SHIMS

Ring Gear Shims, spring steel. Place 1 or more shims between the center carrier and the ring gear. Allows you to adjust for proper ring and pinion clearance. (Quantity required varies for each rear end.)

2518.010	Ring gear shim, spring steel, 0.010"	1909-27	5.60	each
2518.015	Ring gear shim, spring steel, 0.015"	1909-27	6.10	each

DIFFERENTIAL GEAR PARTS

Differential ring gear bolt. Mounts part 2518-97B or 2518-3-1. 10 per car. (Not for Ruckstells.)

1909-27
1.25 each

Differential lock ring halves, sold as pair, Used to lock the differential axle gear to the axle shaft. NEW OLD STOCK. 2 pairs required per car. 1909-27 1.14 pair

Differential gear key, goes between the differential axle gear and the axle and holds the gear in place. 2 per car. 1911-27 1.50 each

Differential pinion gear, USED. These are the 3 gears that go on the spider (part# 2526BU) and mesh against the differential axle gears inside the center carrier. (3 required per car.) LIMITED QUANTITY 1915-27 20.00 each

2526BNOS Differential spider, NOS. "New Old Stock" means this is an original item made by Ford that has never been used on a car. This differential spider holds pinion gears (part# 2524CU) in place. We only have a limited quantity so you should check on the availability before ordering.

1909-27 50.00 each

2526BU Differential spider, USED. Holds pinion gears in place, LIMITED QUANTI-TY. 1909-27 25.00 each







THRUST WASHERS

2528RB	Modern Thrust washer Roller Bearing assembly, replaces brass and steel thrust washers (part #2528 and #2529). This assembly greatly reduces friction and wear, maintaining			
	the ring and pinion gear mesh, 1 set, (2 sets required per ca	ar.) 1909-27	47.95	set
2528	Differential thrust washer with oil grooves on both sides, b	rass, .200 thic	k. (2 requ	iired
	per car.)	1909-27	11.75	each
2529	Thrust plate, steel, hardened and precision ground to corre	ct thickness, 4	required	l per
	car.) .090 Thick.	1909-27	5.95	each

Thrust Plate Shim, spring steel, use to adjust clearance between the center carrier and the axle housing. Available in two sizes, 0.010" and 0.015"

\mathcal{L}	,		
2529.010	Thrust plate shim, spring steel, 0.010"	1909-27	4.25 each
2529.015	Thrust plate shim, spring steel, 0.015"	1909-27	4.60 each
2531B	Thrust plate pin, 6 per car	1912-27	.75 each
2531BT	Thrust plate pin removal kit. This is the to	ool you need to rem	ove the old,
	sheared off thrust plate pins! Kit comes wi	ith drills, tap, screws	and instruc-
	tions.	1911-27	10.45 kit

OIL DRAIN PLUGS

NOTE: 2 per car. One used for Drain Plug on engine and One on Rear Axle Housing.

2532E	Housing oil drain plug, early style with thread	SLOT on 1909-12	head, fine 4.95 each
2532	Oil drain plug, hex head, fine thread. Ford designed of PART# 1349 (Ford hub cap wrench) to remove thread.		
2532M	Oil drain plug, hex head, has a built-in magnet that will coll 25 style head, but will fit all T's with fine thread	lect loose meta 1909-27	al particles. 13- 5.95 each
2532B	Oil plug, square hole drive. 1 per car, coarse thread . This on the rear end. The 1926-27 oil pans used Part# 2532	coarse thread 1926-27	was only used 1.50 each
2532GBR	Oil plug gasket, SOLID BRASS AS ORIGINAL	1909-27	1.00 each
2532GC	Oil plug Copper gasket	1909-27	.65 each
2532G	Oil plug fiber gasket	1909-27	.20 each

GREASE CUPS, REAR AXLE and DRIVE SHAFT

Rear axle and drive shaft small grease cups. 1/8" pipe thread grease cup used on the rear axle, steering bracket and drive shaft tube. (Note: Brass grease cups were not originally used on Model T's but can be used on any year Model T as an accessory.) 1/8" pipe thread. The cap is 7/8" dia. 5/8" tall, and the base is 1-1/16" tall

2545B	Rear axle grease cup, brass. 4 per car	1909-27	8.45 each
2545	Rear axle grease cup, steel. 4 per car	1909-27	3.40 each

GREASE CUPS, U-Joint

1/4" pipe thread. The cap is 1-7/16" dia. 7/8" tall, and the base is 1-1/8" tall

2579	U-joint large grease cup, steel. 1 per car	1909-27	7.75 each
2579B	U-joint large grease cup, brass. (Note: These accessory bra	ss grease cu	ips were not
	original on Model T's but can be used on any year Model	T as an acc	essory. 1 per
	car.	1909-27	10.75 each

GREASE CUP, with Modern Zerk Grease Fittings

Modern zerk grease fitting hidden inside regular grease cups. Just remove grease cup cover and use a modern grease gun to grease your Model T. No more grease mess. They look totally original from the outside and can be used on the rear axle, drive shaft and steering shaft.

2545BGR	Rear Axle small brass grease cup, with Zerk fitting	1909-27	9.95 each
2545GR	Rear Axle small steel grease cup, with Zerk fitting	1909-27	7.25 each
2579BGR	U-joint large brass grease cup, with Zerk fitting	1909-27	14.95 each
2579GR	U-joint large steel grease cup, with Zerk fitting	1909-27	7.25 each







RADIUS ROD

2548-51

2547RE Cast radius rod end, use to convert a later radius rod into a 1909-1913 style, 8620 cast Steel. Cut end of later radius rod, insert this early style cast end and braze into 1909-1913 31.95 each

> Rear radius rod mounting bolt set, 16 piece. This set mounts the rear radius rod to outer rear axle housing at backing plate and to the u-joint housing on the drive





EMERGENCY BRAKE on Rear Axle

EMERGENCY BRAKE REBUILDING KIT

This kit contains the parts used most often to rebuild emergency brakes. Set includes one pair hub brake cams, brake cam bushings and pins, 4 standard clevis pins, brake shoe springs, and the 1909-1925 kit contains 1 set lined accessory brake shoes, the 1926-27 kit contains brake shoe lining and rivets but no brake shoes.



2557KIT	Emergency brake rebuilding kit.	1909-25	104.95	kit
2557KITB	Emergency brake rebuilding kit.	1926-27	89.95	kit

BRAKE CAM REPAIR SLEEVE

Brake cam repair sleeve. This sleeve slides over the oval head of the brake cam if it is worn. Some fitting is required to reset the brakes once installed. 1909-25 8.95 each

HUB BRAKE CAM

Help improve your braking power by replacing worn out brake cams and bushings

	1 1 1 1 0	_	
2557	Hub brake cam, right.	1909-25	10.50 each
2558	Hub brake cam, left.	1909-25	10.50 each
2557B	Hub brake cam, right.	1926-27	16.95 each
2558B	Hub brake cam, left.	1926-27	16.95 each
Madas	Danie and the arrang breaking for large mettle and arrangth on breaking	Maa 1 2	

Note: Replace the worn bushing for less rattle and smoother braking. Need 2 per car				
2559	Hub brake cam bushing.	1909-25	.95	each
2559A	Hub brake cam bushing, brass.	1909-22	6.25	each
2559B	Hub brake cam bushing, brass.	1926-27	3.50	each
3846	Emergency brake cam flip top oiler, 2 per car.	1926-27	1.00	each
2559DR	Driver tool for hub brake cam bushing, use for installation and	removal.	For 1909-	1925
	bushing, will not work on larger 26-27 bushings	1909-25	15.95	each

BRAKE BACKING PLATES

2560	Brake backing plate with clips for brake shoe, passenger's side	. 1926-27	36.50	each
2561	Brake backing plate with clips for brake shoe, driver's side.	1926-27	36.50	each
2560RIV	Backing plate rivet set, holds backing plate to housing.	1926-27	.95	set
2560MB	Backing plate mounting bolt set. These replacement bolts leattaching the backing plate to the axle housing easier. One plate. (Two sets per car.)			
2560-1CL	Brake backing plate clip only. 4 per backing plate	1926-27	4.95	each
2562	Hub brake cam lever. Made of strong cast steel. Exact copy of the brake cam with lever pins (Part# 2563) and to the with of clevis pins (Part# 2564). 2 per car.	~		with

Note: Unfortunately the hub brake cam lever (Ford part# 2562B) is not being reproduced at this time.

Hub brake cam lever pin, set of 4. Used to hold the cam shaft lever to the hub brake 2563 cams, Part numbers 2557 and 2558. set Hub brake cam lever pin, set of 2. For Part # 2557B and 2558B 1926-27 .60 2563B set





2557

2559







Used and NOS Parts Call for Availability



Technical Support 978-939-5500



Model T Ford Service Manual

T1 Model T Ford Service Manual, 296 pages 577 illustrations. Contains information and step-by-step instructions on mechanical repair and maintenance for all T's. This book is a must for any Model T restorer. It is sometimes referred to as the Model T man's "Bible" and is the most popular book for beginners. 1909-27 32.95

CLEVIS PINS, 4 per car.

2564E Brake rod clevis pin, early round head, limited supply. 1909-early 1911 1909-11 2.25 each

Brake rod clevis pin, standard, .310 diameter. 4 per car

1912-27 .20 each


2564OS Brake rod clevis pin, oversize, .340 diameter, for worn clevises 1909-27 .45 each



T1





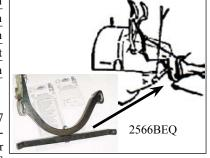






2566RST







BRAKE SHOES and Shoe Springs

Lang's Tech Tip: When installing brake linings begin riveting with the two center holes and work toward the outer ends. The lining should be clamped tight to the shoe. After the lining is installed on the shoe, the ends of each lining material should be ground at an angle to the two end rivets.

Brake 2566AQ shoes, pair, cast iron shoes with heavy lining. SIGN. These brake shoes are a copy of the original one piece shoe design. They are an improvement over the bare cast iron shoes originally used. The heavy lining increases your braking power. This improved reproduction is excellent quality. (NOTE: These shoes are for small drum rear axles as used in 1909-1925 and will not fit Ton Trucks.) 1909-25 80.95 pair

2566AL Brake lining only, this is lining for use with part #2566AQ style brake shoes only. Will not work on original brake shoes. Set for 2 wheels. 1909-25 27.50 set

2566B Brake shoe with spring, These are the only bands available on the market. They need to be ground down where the band meets the cam to fit and do not include the brake lining (NOTE: will not work on Ton Truck brakes.)

1926-27 37.95 each

Emergency brake lining set, 2 bands with rivets. 1 set lines both brakes. (NOTE: will not work on 1 Ton Truck brakes.) 1926-27 52.50 set

Tubular rivet setting tool for brake bands. This tool can be used on tubular style rivet. It is most often used for 1926-27 brake band linings and linings on accessory brake bands, such as Rocky Mountain brakes. This plier-like tool holds the rivet while you apply pressure to set the rivet into the lining and band. For added leverage it allows you to hit the back side of the pliers with a hammer.

27.95 each

2566RVTL Riveting tool for brake linings, removes old rivets, drills and countersinks lining and swedges new tubular style rivets. 1926-27 and TT truck. 1926-27 24.95 each

2566-RIV Rivets for emergency brake bands, sold each. 12 are used on each side. 1926-27 .20 each

2567-8Brake shoe bolt and nut, This bolt holds the brake shoe in place. Two required per car.1909-253.75 each2570BBrake shoe spring, 4 per car 3-1/2" long1909-25.95 each2570CBrake shoe spring, 2 per car, 6-1/2" long1926-271.75 each

1057-8 Ton truck Emergency brake lining set, with rivets. 1918-27 65.95 set 1059 Ton Truck emergency brake shoe return spring, 1919-27 3.75 each

EQUALIZER - Use Brake Pedal to Activate Emergency Brake!!

2566BEQ Equalizer, a foot brake equalizer that allows you to convert your 1926-27 stock rear wheel parking brakes into a foot operated brake system, allowing the emergency brakes to be engaged by either the foot pedal or emergency brake handle. It is suggested that you order 2566BEQRS Return Spring Kit with this item.

1926-27 148.95 each

2566BEQRS

2566D

2566RST

Return spring kit. This kit supplies all the linkage and return springs needed to install the brake equalizer on 1926-27 T's. 1926-27 49.75 set

22

ROCKY MOUNTAIN BRAKES

These braking systems are located on the rear hubs and are activated by only slight pressure on the brake pedal. They are self energizing and really stop a Model T. These kits come with an equalizer, which mounts on the emergency brake controller shaft. The equalizer is designed to allow you to engage the accessory brakes when you either push down on the brake pedal or pull back on the emergency brake handle. Also included is a NEW EZ-ADJUST SLIDER! A sliding clevis, complete with spring that attaches to the brake pedal and eliminates the fine line of adjustment between neutral and braking. Also with this new slider the brake pedal will no longer move upon application of parking brake. Both sets come with instructions and the correct size brake rods, (the rod that connects the equalizer to the brakes) Optional brake pedals and original style hub bolts are listed below.

RMB	1909-25 Rocky Mountain Brakes with equalizer, Set includes new large outer drums (11 3/4" diameter) that are used in conjunction with original stock drum for more braking power. Shipped assembled, directions included. <i>NOTE:</i> You will need to use longer			
	hub bolts, RMB-BOLT, sold separately	1909-25	864.95	set
RMB2	1926-27 Rocky Mountain Brakes with equalizer, Set uses orig	inal brake	drums, sh	pped
	assembled, directions included	1926-27	739.00	set
RMB3	1918-27 Ton Truck Rocky Mountain Brakes with equalizer	-Set uses	original 1	orake
	drums, shipped assembled. Includes directions.	1918-27	794.95	set
RMB-EZ	"EZ" Adjust Slider, A sliding clevis. With this new slider the b	orake pedal	will no lo	onger
	move upon application of parking brake.	1909-27	48.75	each

HUB BOLTS-For use with Rocky Mountain Brakes

RMB-BOLT	Hub bolts for use with Rocky Mountain brakes, original	inal shape head (The 1926-27
	sets use the original size bolts, Part# 2825 and these w	rill not work on to	n trucks), 12
	per car.	1909-25	2.40 each
2825B	Hub bolt nut, 6 per wheel.	1911-27	.10 each

BRAKE PEDAL-For use with Rocky Mountain Brakes

Pedal with extension on bottom to engage brakes. Pedals have new shafts (part #3435).

RMB-PED1	Brake pedal and shaft, with oval and "B".	1909-14	129.95 each
RMB-PED2	Brake pedal and shaft, with vertical grooves.	1915-16	129.95 each
RMB-PED3	Brake pedal and shaft.	1917-25	129.95 each
RMB-PED4	Brake pedal and shaft, with wide pedal.	1926-27	129.95 each

REPLACEMENT LINING-For use with Rocky Mountain Brakes

RMB-LIN

Rocky Mountain Brake Replacement Lining set. This set includes band linings and mounting rivets for both brake shoes. These metal free and asbestos free band linings will fit all years of the Rocky Mountain Brake sets. Note: For use on Rocky Mountain Brakes only. NOTE: Not for use on Ton Truck Rocky Mountain Brakes.

1909-27 69.95 set

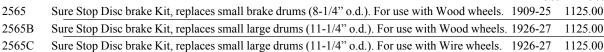
SURE STOP DISC BRAKE KIT

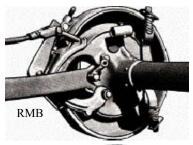
The Sure Stop Disc Brakes are custom made for Model T's with new one-piece spun steel brake drums with large 15" brake discs for substantially increased braking power.

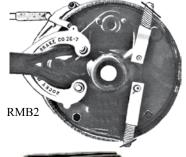
These brakes proved to have better braking power even under WET conditions. Unlike some of the other accessory brake systems, these still work when rolling backwards. This braking system is used in addition to the original Ford transmission brake which remains active. "Bolt-on" installation requires no cutting, drilling or welding. The kit only requires modifying the brake pedal to allow linkage for a master cylinder. We will need you to send in the appropriate brake pedal for your car for us to attach the tab for activating these brakes. The location of this tab is critical to the operation of the system and we cannot provide disc brake systems without this procedure. Once your order is placed, we will advise you where to send your brake pedal so that it can be modified and sent back with the brake kit.

The kit includes all the parts you will need to install the brakes on both of your wheels, including; 2 New Brake drums with the discs attached, Master cylinder and bracket, 2 Calipers and brackets, Brake Pads, Steel Lines, and Mounting Hardware and instructions. It also includes a reliable brake light switch.

<u>NOTE</u>: Be sure to let us know if you have Safely Floating Hubs when ordering Disc Brake Kit.













UNIVERSAL JOINT

2577

352-TOOL Universal Joint installation tool. A neat copy of an original Frank Mossberg Co. tool that makes putting the U-joint (when installing the rear end) into the back of the motor a snap. An open end to allow it to be used from under or above the car.

1909-27 24.95 each

2571A Complete New forged NO needed! Original U-joint, unit, core 1909-27 99.95 each style 1909-27 2571MB U-joint mounting bolt set. Bolts, nuts, cotter pins and wire. 5.75 2574 U-joint knuckle pin, holds the U-joint onto the drive shaft. 1909-27 .25 each

Ball end, (U-joint housing) for two-piece drive shaft housing, requires the front casting from a later one piece drive shaft housing as a core. A rebuildable exchange core required or a \$25.00 refundable core charge will be added. Core charge will be refunded for cores received within 90 days. (We will pay 5.00 for extra core). 1909-13 149.95 each



Available in standard, .003, .005, and .010 oversize. Best quality available on market. Fits any year Model T. A rebuildable exchange core required or a \$25.00 refundable core charge will be added. Core charge will be refunded for cores received within 90 days. (We will pay 7.50 for extra core).

3369STD Ball cap, rebabbitted, Standard size. Best quality available on market. (For shaft size from 1.558 - 1.561, Ball cap inside diameter from 1.564.) Requires .004 to .006 clearance for oil. 1909-27 87.95 each

3369.003 Ball cap, rebabbitted, .003 oversize. Best quality available on market. (For shaft size from 1.555 - 1.558, Ball cap inside diameter from 1.561.) Requires .004 to .006 clearance for oil. 1909-27 87.95 each

3369.005 Ball cap, rebabbitted, .005 oversize. Best quality available on market. (For shaft size from 1.553 - 1.556, Ball cap inside diameter from 1.559.) Requires .004 to .006 clearance for oil. 1909-27 87.95 each

3369.010 Ball cap, rebabbitted, .010 oversize. Best quality available on market. (For shaft size from 1.548 - 1.551, Ball cap inside diameter from 1.554.) Requires .004 to .006 clearance for oil. 1909-27 87.95 each

3369BBD Ball Bearing Universal ball cap, uses a high quality sealed bearing to eliminate oil leaks, vibration and crankshaft fatigue. Can be installed without removing the transmission to machine the tail shaft!! Has new cast silicone bronze housing, no need for an exchange core. Ball on drive shaft tube has to be cut 3/8" and the sleeve that is supplied in this kit has to be machined to fit your tail shaft.

1909-27 159.95 each

3369RB Ball Bearing Universal ball cap, uses a sealed ball bearing, requires transmission tail shaft to be turned. Has new cast silicone bronze housing, no need for an exchange core. Ball on drive shaft tube has to be cut 3/8". 1909-27 139.95 each

U-joint HOUSING PLUG

Screws into torque tube and used to access the U-joint pin, Part#2574. 2 required.


2578E	Housing plug, domed head, screws into housing.	1909-18	1.75 each
2578	Housing plug, 2 per car.	1919-27	2.20 each

U-joint GREASE CUPS

2579	U-joint large grease cup, steel.	1909-27	7.75 each
2579B	U-joint large grease cup, brass. A period accessory Model T's.	1909-27	10.75 each

U-joint GASKET AND SHIM

U-joint gasket, one per car, used between ball cap and motor. 1909-27 .95 each
 U-joint housing shim, used to tighten play between U-joint housing and rear universal ball cap. 1909-27 5.50 each

















DRIVE SHAFT FRONT BEARING

2581	Drive shaft housing front bushing, brass.	1909-27	9.15	each
2581DR	Drive Shaft Bushing Driver, used to assist in installing th	e bushing in	the drive	shaft
	torque tube.	1909-27	12.95	each
2581TPL	Drive shaft front bushing puller, removes #2581	1909-27	26.25	each
2581TR	Drive shaft front bushing facing reamer.	1909-27	77.95	each

DRIVE SHAFT TUBE

Drive shaft tube installation tool. This stretches across the top of the frame rails and has an adjustable "J" hook that holds the drive shaft in position as you install the engine.

A wing allows easy height adjustment during installation. 1909-27 25.50 each

DRIVE SHAFT HOUSING SPOOL

2583G	Roller bearing housing shim, paper gasket for use on both siding housing. More than one may be needed to set the property		
	pinion.	1911-27	.50 each
2584	Roller bearing stud, use with closed bearing housing, holds dr	ive shaft spoo	l to the rear
	end. 6 per car	1911-21	2.50 each
2584C	Special castle nut for roller bearing studs.	1911-21	3.95 each
2584B	Roller bearing cap screw, for open bearing housing, 6 per car	1922-27	3.75 each
2586	Drive shaft roller bearing sleeve set screw. Goes into hole in		
	sleeve to hold it in place.	1911-21	1.75 each

Modern Drive Shaft Bearing (Non-Adjustable)

Modern roller bearing technology reduces drag. These assemblies replace parts #2587, 2589B, and 2596. Installs in minutes with no machining required. Invisible after installation! Includes a tapered lower roller bearing and a sealed upper bearing which prevents drive shaft housing debris from entering pinion bearing or differential gear. Eliminates all drive shaft end play, allowing you to use a new 2581 bushing without need for precision U-joint end play setting. Complete instructions provided to make a breeze even for non-experienced person.

CORE NOTE: An unpitted spool core of the appropriate year required or refundable core charge will be added. The core must have no cracks. The core charges are as follows:

- 1910-12 closed spool (with no bumps) = \$100.00 (We will pay 20.00 for extra good cores.)
- 1912-21 Closed spools = \$60 (We will pay 20.00 for extra good cores.)
- 1921-27 open spool cores = \$20.00 (We will pay 7.50 for extra good cores.)

2587PBE	Modern Drive Shaft Pinion Bearing Assembly, w	ith closed spool, a	as described a	above.
	(See core note above)	1910	99.00	each
2587PB1	Modern Drive Shaft Pinion Bearing Assembly, w	rith closed spool, a	as described a	above.
	(See core note above)	1912	-21 99.00	each
2587PB2	Modern Drive Shaft Pinion Bearing Assembly, v	with open spool, a	s described a	above.
	(See core note above)	1921	-27 99.00	each

Modern ADJUSTABLE Drive Shaft Bearing

These assemblies are similar to the previously listed Modern Drive Shaft Pinion Bearing Assemblies, however, this kit also includes a full shim set that allows an easy yet precise control of ring and pinion gear mesh of 0.0005"!

- 2587ADJE1 ADJUSTABLE Modern Drive Shaft Pinion Bearing Assembly, with early spool (with no bumps), (see core note above) 1910-12 122.00 each
- 2587ADJ ADJUSTABLE Modern Drive Shaft Pinion Bearing Assembly, with closed spool, (see core note above) 1912-21 122.00 each
- 2587ADJ2 ADJUSTABLE Modern Drive Shaft Pinion Bearing Assembly, with open spool, (see core note above) 1921-27 122.00 each











DRIVE SHAFT, Continued

2588	Washer (spacer plate) for drive shaft roller bearing.	1911-21	2.95	each
2811	Ball bearing for drive shaft race. (15 per race).	1911-21	.30	each
2591	Drive shaft ball thrust collar, (washer). Model T's require 2 o	f these per ca	r, one on	each
	side of ball bearing & retainer assembly part #2591B.	1921-27	13.25	each
2591B	Drive shaft thrust ball & retainer assembly	1921-27	13.25	each
2593	Drive shaft roller bearing outer steel sleeve (bushing).	The sleeve	is place	d in-
	side the drive shaft spool and the drive shaft bearing	g Part# 2587	rides i	nside
	it.	1910-21	29.95	each
2595B	Drive shaft, American made, excellent copy of original.	1911-27	129.75	each
2596	Drive shaft inner sleeve. Presses on the drive shaft and form	s bearing sur	face for	drive
NEW	shaft roller bearing (#2587), hardened	1911-27	18.75	each
2598	Drive shaft castle nut, special nut that holds pinion gear to sha	ıft 1911-27	2.50	each
2598B	Drive shaft pinion key. Holds the pinion gear to the drive shaft	t. 1911-27	1.75	each



FRONT AXLES

2691AU	Front axle, USED, limited quantity available	1911-18	85.00 each
2691BU	Front axle, USED, Ford Script, limited quantity available	1919-27	85.00 each
2691RB	Repair Kit for Worn Spindle Holes and Threads on Front A	xle. 4 piece	kit. Use to re-
	pair the diameter of the hole and lower threads for the s	pindle bolt or	a worn front
	axle. This kit includes 2 top steel bushings and 2 lower threaded steel bushings. T top hole for the spindle has to have a tapered opening machined into it. The ste		
	bushing is then inserted to bring the hole back to the corr	ect size. The 1	oottom hole is
	drilled out and threaded to accept the second steel bushir	ng. This bushi	ng is screwed
	in place to give the spindle bolt good threads to grab onto.	1909-27	21.95 each
2691AW	Front axle caster adjusting wrench, 48" long. Copy of an orig	ginal Ford too	l used to bend
	(tilt) the axle to get the correct caster angle (two of the th	ese tools can	he used to re-

691AW Front axle caster adjusting wrench, 48" long. Copy of an original Ford tool used to bend (tilt) the axle to get the correct caster angle (two of the these tools can be used to repair a twisted axle)

1909-17 107.95 each



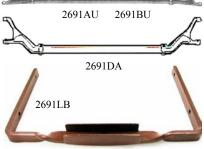
DROPPED FRONT AXLE & LOWERING BRACKET

Dropped front axle. Standard Ford axle that has been modified from the ends to the perch holes. Improves the look of speedsters by lowering the front end 2-1/2". A rebuildable exchange core required or a \$85.00 refundable core charge will be added. Core must have very good holes and surface where spindle attaches. Core charge will be refunded for cores received within 90 days.

1911-27 285.00 each

2691LB Front End Lowering Bracket. Lowers the front end by 4 inches with this simple to install bracket like they did back in the day of the T. Bolts onto to frame.

1909-25 260.00 each

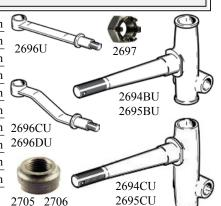


SPINDLES

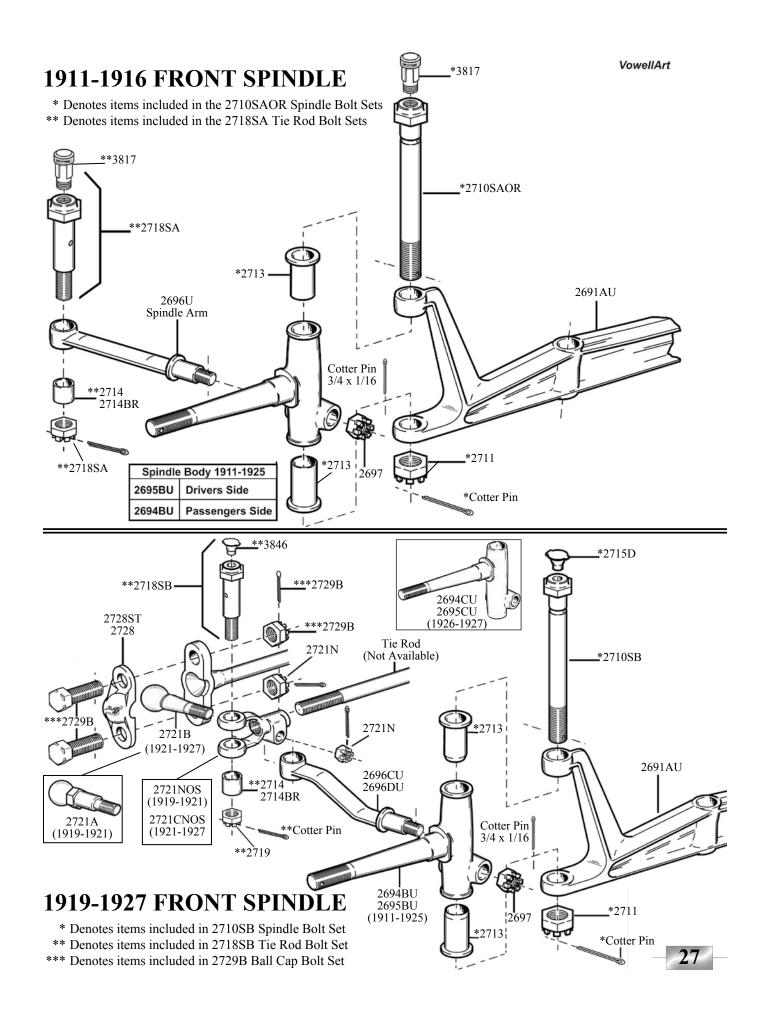
Lang's Tech Tip! Very important! To insure that the spindles are on the correct sides of the car, note that one side of the hole for spindle arm is flat and the other side has a slight taper. The side that has a flat face points forward.

To determine the correct side for bearings and nuts note that as you put on the outer bearings (#2837 and 2838) and the spindle nuts (#2707 and 2708), be sure that you thread them on in the opposite direction from the direction the wheel turns when driving forward. If the bearings and nuts will not thread on in the correct direction, it means you have the spindles on the wrong sides. Putting them on the wrong side will cause them to tighten when driving and jam the wheel ruining the bearings.

2694BU	Spindle body, right, USED, limited availability	1911-25	27.00	each
2695BU	Spindle body, left, USED, limited availability	1911-25	27.00	each
2694CU	Spindle body, right, USED, limited availability	1926-27	39.00	each
2695CU	Spindle body, left, USED, limited availability	1926-27	39.00	each
2696U	Spindle arm, USED, same for right or left, straight arm	1911-18	35.00	each
2696CU	Spindle arm, right, USED	1919-27	25.00	each
2696DU	Spindle arm, left, USED	1919-27	25.00	each
2697	Spindle arm castle nut, attaches spindle arm to spindle body	1911-27	1.65	each
2705	Adjustable cone right thread for left ball bearing hub	1909-19	2.25	each
2706	Adjustable cone left thread for right ball bearing hub	1909-19	2.25	each



26



SPINDLE BUSHING TOOLS

2713T	Spindle body bushing facing reamer. Quality hardened cutter	utter, adjustable end allows you		
	accurately face the bushing. A must for any restorer	1909-27	95.95 each	

2713RM Spindle bolt reamer, specially made reamer that is designed to ream both the top and bottom spindle bushings, (part 2713), at the same time to insure proper alignment of the spindle bolt. Use part 2713RMT to align the reamer. (Note: For facing the bushings use facing cutter Part# 2713T)

1909-27

96.75 each

2713RMT Spindle bolt reamer alignment tool. This tool is used to align the reamer (2713RM) in the spindle body while reaming the spindle bushing. 1909-27 13.50 each

2713BBT Body bushing installation tool. Drives bushing into the spindle. 1909-27 27.75 each

2713SPL Split end spindle bushing remover. Fast and easy way. Designed to squeeze the end together and slide it into first bushing. It will open up to push the other bushing out when hit with a hammer. It then easily removes the second bushing.

1909-27 22.75 each

2714DR Spindle arm bushing remover and installation tool. This tool prevents damage to the spindle when installing or removing the steel bushing part# 2714 9.95 each



2714DR

SPINDLE BOLTS and NUTS

Spindle castle nut, special nut with right thread for use on drivers side (left) spin-2707 dle. 1909-27 4.25 each Spindle castle nut, left thread, passenger's side (right) spindle. 1909-27 4.25 each 2708 Spindle washer, a special thin spindle washer. It provides a better fit for early shorter spin-2709E dles when using Timken bearings, high quality, 1095 steel 1909-19 9.95 each 2709 Spindle washer, used behind the castle nut on the front spindle. 1909-27 1.05 each

2710SAOR Spindle bolt set. ORIGINAL STYLE, These spindle bolts have been made from the original Ford prints. The shape and size of the heads are exact copies of the originals. Made of 1041 hardened steel with the correct .502 diameter shaft. These are correct for late 1909-1914. Includes threaded style brass oilers, bushings, castle nuts and stainless steel cotter pins.

1909-14 132.95 pair

2710SA Spindle bolt set, bolts, nuts, brass thread-in oilers, bushings and cotter pins. Includes best quality hardened and ground bolts, castle nuts, brass bushings and cotter pins.

(1915-16 original used "man-hole" oilers which are no longer available. These will work in their place.)

1909-16 62.95 set

and ground bolts, castle nuts, brass bushings and cotter pins. 1917-27 47.75 set

Spindle bolt nut only. 1909-27 1.15 each

Spindle bolt set, as above, with press-in flip top oilers. Includes best quality hardened

SPINDLE BUSHINGS and OILERS

shackles, plus the 2 hub cam oilers)

2713	Spindle body bushing, "hat shaped", 4 per car.	1909-27	3.95 each
2714	Spindle arm bushing, steel. These are bushings for the tie ro	d bolts and are	e included in
	the tie rod bolt sets	1909-27	.85 each
2714BR	Spindle arm bushing, brass.	1909-27	3.75 each
3817	Brass oiler, threaded twist type, used on spindles, tie rod bo	lt and shackles	(12 per car)
	1/8" pipe threads.	1909-16	7.50 each
2715D	Flip top, press in type oiler, plated steel. This is the origina	l style oiler tha	at is used on
	both the spindle bolts and the tie rod bolts. 4 required pe	r car. Fits into	a 3/8" hole.
	Note: Oiler, part# 3846 fits into a 5/16" hole.	1917-27	.95 each
3846S	Oiler set, flip top, press in style, plated steel as original, comp	plete 12 piece s	set for car, (4
	large oilers for spindle and tie rods bolts and 8 small oile	ers for front an	d rear spring
	shackles.)	1917-25	9.60 set
3846SB	Oiler set, flip top, press in style, plated steel as original, com		
	large oilers for spindle and tie rods bolts and 8 small oile	rs for front an	d rear spring

1926-27

11.55











2710SB

TIE ROD BOLT SETS

2718E	Tie rod bolts, original style slotted head that was only used in 1909-11 cars with one piece spindle front axles. Does NOT include bushings Part# 2714BR or castle nuts			
	#2719. These bolts are excellent copies of the original.	(This year bolt	does no	t use
	oilers.)	1909-11	42.00	pair
2718SA	Tie rod bolt set. Original style. Oilers, castle nuts, bushings,			_
	hardened and ground bolts. (1915-16 original used "ma	n-hole" oilers	which a	re no
	longer available. These will work in their place.)	1911-16	38.95	set
2718SB	Tie rod bolt set, with flip top oilers.	1917-27	26.95	set
2719	Tie rod bolt nut only.	1909-27	.70	each

SPINDLE TIE ROD YOLK AND BALL

2721NOS. Yolk for tie rod ball, NOS, Ford original stock, Never used. For straight shaft ball, #2721A 1919-21 39.95 each 2721A Tie rod yoke ball, straight shaft, replace your old worn balls for a better fit to prevent loose steering. 1919-21 12.95 each 12.95 each 2721B Tie rod yoke ball, tapered shaft, old balls cause loose steering. 1921-27 2721CNOS Yolk for tie rod ball, NOS, Ford original stock, Never used. For tapered shaft ball, 1921-27 39.95 each #2721B 1919-27 Tie yoke ball nut only. .70 each 2721N 1919-27 2722 Steering yolk bolt set, 3 pieces. 1.95 set

STEERING GEAR CONNECTING ROD (Drag Link)

2725	Steering connection rod, (drag link), fine thread.	1909-10	199.95
2725A	Steering connection rod, (drag link), course, thread	1911-13	199.95
2725B	Steering connecting rod, (drag link), riveted.	1913-16	199.95
2725CU	Steering connection rod, (drag link), USED, Limited supply.	1917-25	75.00

2718SA 2718SB 2721A 2721NOS 2721B 2721CNOS

BALL CAP for STEERING GEAR ROD

Steering gear rod (tie rod) ball cap, bronze. Made to replace slightly worn caps to tighten up steering. A little too snug for new or N.O.S. balls.

2728	Steering gear rod ball cap, bronze.	1909-27	11.25	each
2728ST	Steering gear rod ball cap, steel.	1909-27	11.75	each
2729B	Steering gear rod ball cap bolt set.	1909-27	3.95	set

SPRING LOADED BALL CAP, Accessory

Lang's Tech Tip! - Replacing the radius and tie rod caps with the original style caps will help with slightly worn balls. BUT: The Spring loaded accessory ball caps allow you to tighten up the play on old worn tie rods and radius rods.

2728APCO APCO accessory spring loaded ball cap. This is an excellent reproduction of a Model T era item that replaces Part# 2728. It is a spring loaded and adjustable cap that compensates for wear on the drag link and the balls it attaches to. When these parts wear it can cause shimmying and steering problems. This adjustable cap applies continuous tension on the ball and will take up the play in these parts making a safer, more enjoyable ride. Includes one cap, inner spring, cup and adjustable plug. Two used per car one on each side of drag link.

1909-27 29.95 each

The following parts can be used with original or reproduction APCO ball caps.

2728C	Cup only, this is the part that puts pressure on the tie rod ball to eliminate	loose steer-
	ing.	1.50 each
2728S	Spring for accessory spring loaded tie rod ball cap.	.95 each
2728ADJ	Adjusting screw for spring loaded tie rod ball cap.	1.90 each

2725 2725A 2725B 2725CU







2728 2728ST











8ADJ 2728S

2728C

Used and NOS Parts Call for Availability



Technical Support 978-939-5500



FRONT RADIUS ROD and DRAG LINK SHIMS

2728SH Front radius rod (wishbone) and tie rod shim set of 3 steel shims, 2 small and one large.

These cup shaped shims take up wear on worn balls. 1909-27 8.75 each

HYDRAULIC STABILIZER

269STAB Hydraulic stabilizer for front axle, stops car from shimmying and darting. Complete, installs in minutes. Hidden out of view behind the front axle. 1909-27 88.45 kit

EARLY WISHBONE SUPPORT

Early wishbone support. Used to help support the bottom of the axle on earlier cars with the wishbone mounted above of the axle, giving better support. EXCELLENT SAFE-TY ACCESSORY!

1909-18
139.95 each

FRONT RADIUS ROD (Wishbone)

Lang's Tech Tip! - If the socket in your oil pan is severely worn and the ball of the wishbone goes too deep into the socket, an easy fix is to purchase a freeze plug to shim the wishbone out. Make sure you only put it between the wishbone and the oil pan (not the cap and wishbone) so the front end alignment will not be thrown off

Lang's Tech Tip! - Replacing the radius and tie rod caps with the original style caps will help with slightly worn balls. BUT: The Spring loaded accessory ball caps allow you to tighten up the play on old worn tie rods and radius rods.

2733BU Front radius rod, (wishbone), USED. LIMITED SUPPLY 1919-27 125.00 each
2736APC Spring loaded accessory ball cap, ALL NEW, APCO style. This is an adjustable cap
that replaces Part#2736. Includes inner spring, cup and adjustable plug. The original
ball cap, radius rod ball and engine pan socket all wear over time. Loose ball cap

can cause shimmying and steering problems. This adjustable cap applies continuous spring tension on the ball and will take up the play in these parts and make a safer more enjoyable car to drive.

1909-27 49.95 set

The following parts can be used with original or reproduction APCO radius rod caps.

2736APCS	Spring only for APCO spring loaded radius rod cap	1909-27	7.50 each
2736APCC	Cup only for APCO spring loaded radius rod cap	1909-27	7.50 each
2736APCP	Threaded plug only for APCO spring loaded radius rod cap	1909-27	7.50 each
2736	Front radius rod ball cap, bronze.	1909-27	11.25 each
2736ST	Front radius rod ball cap, Steel as original.	1909-27	12.50 each
2737N	Front radius rod ball socket, Original Ford NOS, New Old	l Stock, Never	Used. Engine
M	ail non support front radius rad ball can 2 rivet mount	for 3 din oil	nanc Limited

oil pan support front radius rod ball cap, 2 rivet mount, for 3-dip oil pans. Limited supply.

1911-21 49.95 each

7BN Front radius rod ball socket, Original Ford NOS, New Old Stock, Never Used. Engine oil pan support front radius rod ball cap, 4 rivet mount, for 3-dip oil pans. Limited supply. 1922-24 49.95 each

Radius rod ball cap mounting bolt set. Complete 7 piece set. 1909-27 6.25 se



2728SH











2736APCS 2736APCP



HICKORY SPOKES

HIGH QUALITY HICKORY SPOKES, USA MADE

NOTE: Hickory spokes, high quality, exact copy of originals. The same strong wood that Ford used originally. Very little fitting required to use these spokes. (12 per wheel / 48 for car). The tenon is the doweled end of the spoke that inserts into the wheel felloe. Ford used two sizes, 1/2" and 5/8", make sure you order the correct size.

NOTE: Ford felloe inside diameter is 20 3/4" while Kelsey or Hayes felloes i.d. is 20 13/16" so these spokes are 1/32" longer than the spokes for the Ford wheels.

2800HS	Hickory Spoke for 30 x 3-1/2" wood wheel with 1/2" tenon.	1909-26	10.50	each
2800HSB	Hickory spoke for 21" wood wheel, 1/2" tenon	1925-27	10.50	each
2800HS-5/8	Hickory spoke for 30 X 3-1/2" wood wheel, 5/8" tenon	1909-26	10.50	each
2800HSB-5/8	Hickory spoke for 21" wood wheel, 5/8" tenon	1925-27	10.50	each
2800HS-HY	Hickory spoke for Kelsey - Hayes wheels 30 X 3 1/2" with 1	/2" tenon.	10.50	each





FELLOE JOINING PLATES

These plates are used for joining the wood felloes on non-demountable round felloe wheels. There are two needed per wheel, sold each.

2800PLH	Joining plate, stamped with an H, used on early style Hayes	wood felloe	wheels. Two
	per wheel.	1912-17	7.50 each
2800PLP	Joining plate, stamped with a P, used on early style Prudden	wood felloe	wheels. Two
	per wheel	1912-17	7.50 each
2800PLK	Joining plate, stamped with a K, used on early style Kelsey we	ood felloe wh	eels. Two per
	wheel	1912-17	7.50 each
2800PL	Joining plate, plain, NOT stamped with any letter.	1909-12	7.50 each
2800RV	Wood felloe rivet. Oval head. Attaches joining plate to rim.	1909-27	.35 each
2800RVT	Wood felloe rivet. Truss head. Attaches joining plate to rim.	1909-15	.30 each



2800PLH 2800PLP 2800PL

2800RVT	2800RV

FRONT DUST CAPS

These fit inside the front hubs and keep dirt out of bearing

ORIGINAL STYLE DUST RINGS. Front Hub dust rings, steel. Stamped with the wheel makers name. (Part# 2800PLH, etc. - The joining plates should have a letter stamped on them to match the name on these original style dust rings.)

2808	2808H Front Hub dust ring, steel, for Hayes wheels					190	9-18	4	9.95	pair			
2808	P Front Hub dust ring, steel, for Prudden wheels						5	190	9-18	4	9.95	pair	
2808	2808K Front Hub dust ring, steel, for Kelsey wheels.						190	9-18	4	9.95	pair		
2809	Front	or rear	hub	felt washer,	only.				190)9-27	,	.70	each
2841	Front	dust	cap	assembly,	original	felt	style,	includes	both	the	dust	ring	and
	felt								190	9-27	' 1	2.95	each









808H 280

MODERN NEOPRENE DUST CAP ASSEMBLY

2841N Front dust cap assembly, modern neoprene seal. 1909-27 5.50 each



FRONT HUBS

2803 Front wheel hub, new steel hub for wood wheels. 1912-25 289.95 each

BALL STYLE WHEEL BEARING PARTS

Lang's Tech Tip! These ball bearings were originally used on 1909-19 front hubs. However they are most often replaced with Fords's later Model T bearing style that has stronger, and more reliable tapered roller bearings, (see "TIMKEN ROLLER BEARINGS SETS" on page 33.) The 2709E thinner spindle washer should be used when converting early ball bearings to roller bearings.

2806	Outer race retainer.	1909-19	.85 each
2807	Inner race retainer.	1909-19	.30 each
2809	Front or rear hub felt washer.	1909-27	.70 each
2810	Large ball bearing, (12 per wheel). For inner front bearing.	1909-19	.30 each
2811	Small ball bearing, Drive shaft race uses 15 small ball bearing	gs and the fron	it outer bear-
	ing uses 11 per wheel	1911-21	.30 each





HUB FLANGE

2827U Hub flange, USED, sandblasted, for front and rear hubs 1911-27 17.50 each

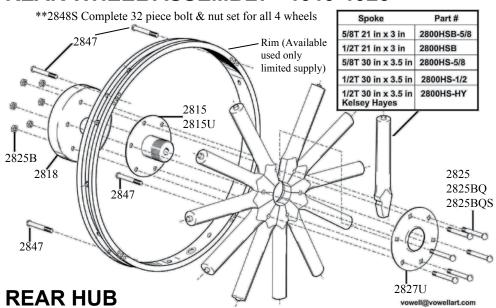
Used and NOS Parts Call for Availability



Technical Support 978-939-5500

31

REAR WHEEL ASSEMBLY - 1919-1925



See also "SAFETY" FULL FLOATING REAR HUBS on page 17.

REAR HUB SETS: All the following 1909-1911 rear wheel hubs include two hubs and two hub flange plates. They are for use with wood wheels only. (They will not work with wire wheels.)

NOTE: Tapered axles use a castle nut to hold the hub on. (Straight axles use a round pin that is held in place by the hub cap.)

2815ES	Rear w	ood '	wheel h	ıub,	Wood	wheel	only,	machine	d for	STRAI	GHT	axle,	5-1/2
	dian	neter i	flange",	pair	of 2 h	ubs and	l 2 hul	b flange p	lates.	1909-1	1 3:	50.00	set

2815ET Rear wood wheel hub, machined for TAPERED axle, 5-1/2" diameter, pair of 2 hubs and 2 hub flange plates. 1909-11 325.00

Rear wood wheel hub, machined for STRAIGHT axle, 6", pair of 2 hubs and 2 hub 2815ESL Early 1911 325.00 flange plates.

Rear wood wheel hub, machined for TAPERED axle, 6" diameter, pair of 2 hubs 2815ETL Early 1911 325.00 and 2 hub flange plates.

2815 Rear wheel hub for WOOD wheel, New hub will replace your worn keyway and hub 159.95 each taper with new threads and a tight keyway for your axle key. 1912-27

Rear hub for wood wheel, USED, sandblasted. 1909-27 45.00 each 2815U

Rear axle hub key, Tight fitting keys, will prevent damage to axle keyway. (2 required 2816B 1909-27 per car)

> Rear axle shim for worn hubs or axles. .005 thick. This tapered shim tightens up a loose wheel if hub or axle is worn. Also shims the hub out so the brake drum does not hit the side of the brake shoes or backing plate. May require 1 or more per axle depending on amount of wear. 1911-27

2505SHB Rear axle shim for worn hubs or axles .017 thick. May require 1 or more per axle depending on amount of wear. 1911-27 .85 each

REAR WOOD WHEEL PULLERS and TOOLS

2505SH

Wheel Pullers prevent damage to the axle threads and differential while removing the hubs.

2800WP Rear Wheel Puller, reproduction of original Ford tool #5Z-287. Prevents damage to axle threads. Screws onto the hubcap threads, the center bolt then threads down against the axle shaft and keeps outward pressure on the hub while you turn the center bolt with a 1909-27 49.95 each wrench.

2800WPTT Ton Truck rear wheel puller with center bolt. 1918-27 96.95 each

Thread repair tool, repairs damaged hubcap threads on hub. Designed to chase hubcap 2815T threads only, will not cut new threads. 1909-26 95.95 each

2800KO Knock off rear wheel puller, threads on end of axle shaft to protect threads as you tap the axle. Also used for perch knock off tool that protects threads when pressing or hammering out front perch. 1911-27 3.50 each













HUB and HUBCAP WRENCH

Hub and hubcap wrench, used on the hubcaps, outside front roller bearing, rear axle nut and housing oil plugs. This is a copy of the wrench that originally came with the car when new.

1909-27 6.50 each

EMERGENCY BRAKE DRUM

Excellent reproduction! Made to Ford specifications from original.

2818	Emergency brake drum for wood wheel.	1909-25	33.95	each
2818B	Emergency brake drum for wood wheel.	1926-27	65.95	each
2889	Emergency brake drum for wire wheel	1926-27	64.45	each



	, , , , , , , , , , , , , , , ,			
2825E	Hub bolt, front or rear, 5/16" shaft, round head, with new	o square under	head,	6 per
	wheel.	1906-10	5.95	each
2825EN	Hub bolt nut, 5/16", 6 per wheel.	1906-10	2.85	each
2825BQS	Hub bolt & nut set, exact reproduction, small diameter he	ead with high c	rown, 2	2-1/8"
	long (can be used as they are or trimmed to 2" for front h	ub bolts.) Comp	olete 48	piece
	for 4 wheels.	1911-27	32.50	set
2825BQ	Hub bolt, for front and rear wood wheels. Exact reproduction	on, small diame	ter head	l with
	high crown, 2-1/8" long (for front hub bolts can be used	as is or trimmed	d to 2")	6 per
	wheel.	1911-27	1.35	each
2825S	Hub bolt & nut set, 48 piece for 4 wheels.	1911-27	18.50	set
2825	Rear hub bolt, 6 per wheel.	1911-27	.75	each
2826	Front hub bolt, 6 per wheel.	1911-27	.75	each
2825B	Hub bolt nut, 6 per wheel.	1911-27	.10	each

TIMKEN ROLLER BEARINGS

tions

1114

NOTE: These roller bearings were originally used on 1919-27 front hubs. However they can be used on 1906-18 Fords's to replace the ball bearings with stronger, and more reliable tapered roller bearings. The 2709E thinner spindle washer should be used when converting early ball bearings to roller bearings.

1918-27

6.95 each

6.95 each

TIMKEN ROLLER BEARINGS SETS

Ton truck rear wheel hub bolt and nut, (6 per wheel).

2833-38S Front hub bearing & race set, complete set of Timken bearings and races for both hubs.

1909-27 229.95 set

2833-38RS Front hub bearing and race set, complete set. This set is the same as the 2833-38S set, however, the outer roller bearings have been replaced with two piece bearings that have a threaded insert pressed into a roller bearing. This is a reasonable alternative to the expensive stock Timken bearing set.

1909-27 149.95 set

TIMKEN ROLLER BEARINGS, Single Pieces

	,	•	
2833	Cup for front hub inner roller bearing, Timken.	1909-27	17.25 each
2834	Front hub Inner roller bearing, Timken brand.	1909-27	22.75 each
2836	Cup, outer front wheel, roller bearing type, Timken.	1909-27	9.00 each
2837	Outer roller bearing for left front hub, Timken brand	1909-27	75.00 each
2838	Outer roller bearing for right front hub, Timken.	1909-27	67.50 each
2709E	Spindle washer. It provides a better fit for early shorter sp bearings, high quality, 1095 steel.	indles when 1 1909-19	using Timken 9.95 each
2837-38R	Outer right and left bearings with threaded inserts, a reasonal sive stock Timken outer bearings.	ble alternative 1909-27	to the expen- 57.50 pair
2833GRT	Wheel Bearing Grease, Timken Brand 1 lb tub. Timken grease is specifically formulated to operate in light to me		

NOTE: See also "FRONT DUST CAPS" on page 31











DEMOUNTABLE RIM BOLTS

2847	Demountable rim bolt ONLY, 4 per wheel, 16 per car.	1919-27	1.00	each
2848	Demountable rim bolt NUT, 4 per wheel, 16 per car. These	special nuts	have tap	pered
	shoulder where they press against the rim lug.	1919-27	1.85	each
2848S	Demountable rim bolt and nut SET, 32 piece set for 4 wheels. tapered shoulder where they press against the rim lug.	Special bolt a 1919-27	and nuts 38.95	have set
2848B	Demountable rim bolt nut, square shoulder, (flat where it is pr For Kelsey wheels and rims only, NOT PLATED.	essing agains	t the rim 2.25	
204CD				
2846B	Demountable rim removable lug (clamp). For Kelsey metal raised stop for the lug.	1919-24	16.75	

2846B







#UNUINITED

2847











2819-12





2819B







2819C

2819N

2819CANB 2819CANC 2819CANN

TT DEMOUNTABLE RIM BOLTS

1108B	TT rear rim bolt, 23" rims, coarse thread, (use nut Part# 1108	8D) 1918-27	4.20 each
1108C	TT rear rim bolt, 7/19 x 20 fine thread. Will only work with	h original whee	l clamp with
	built in rim nut which is not being reproduced yet	1918-27	4.25 each
1108D	TT Demountable rim nut, coarse thread	1918-27	4.95 each

BRASS. Hubcaps for Wood Wheels

	,			
2819	Hubcap, solid brass, stamped with Block Script "FORD".	1906-10	15.25	each
2819S	Hubcap, solid brass, block script "FORD", set of 4.	1906-10	59.95	set
2819ES	Hubcap, solid brass, stamped with the early style "FORD"	script. This styl	le cap h	as no
	raised outer rim.	1911-12	15.50	each
2819ESS	Hubcap, solid brass, early script "FORD", no rim, set of 4.	1911-12	59.95	set
2819-12	Hubcap, solid brass, early script "FORD". Has raised outer	rim.1912 only	15.50	each
2819-12S	Hubcap, solid brass, early script with rim, set of 4.	1912 only	59.95	set
2819B	Hubcap, solid brass, stamped "Ford made in USA"	1913-16	15.50	each
2819BS	Hubcap, solid brass, "Ford made in USA", set of 4	1913-16	59.95	set
2819PL	Hubcap, solid brass, NO SCRIPT, originally used on 1903	Fords but can be	used o	n any
	vehicle that wants a plain hubcap.	1903-27	16.95	each

CHROME PLATED, Hubcaps for Wood Wheels

2819C	Chrome plated brass hubcap, stamped "Ford made in USA".	1917-27	17.75	each
2819CS	Chrome plated brass hubcaps, "Ford made in USA", set of 4.	1917-27	65.50	set

NICKEL PLATED, Hubcaps for Wood Wheels

2819N	Nickel plated brass hubcap, stamped "Ford made in USA".	1917-27	17.75 each
2819NS	Nickel plated brass caps, "Ford made in USA", set of 4.	1917-27	65.50 set

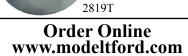
TON TRUCK Hubcaps

NOTE: Front hubcaps used on TT trucks are same as the wood wheel caps used on cars Ton truck rear hubcap, chrome plated (Not available in nickel) 1917-27

HUBCAPS - Canadian-Stamped "FORD Made in Canada"

	±			
2819CANB	Canadian hubcap, brass, set of 4.	1913-16	63.50	set
2819CANBE	Canadian hubcap, brass, each	1913-16	17.25	each
2819CANC	Canadian hubcap, chrome plated, set of 4.	1917-26	69.95	set
2819CANCE	Canadian hubcap, chrome plated, each	1917-26	19.25	set
2819CANN	Canadian hubcap, nickel plated, set of 4.	1917-26	69.95	set
2819CANNE	Canadian hubcap, nickel plated, each	1917-26	19.25	set

Lang\$\(\)



Order Phone 9-5:30 EST 800-T-PARTS-1 (800-872-7871)



WIRE WHEEL HUBCAPS

2885B	Wire wheel hubcaps, brass, set of 5. Stamped "Ford". only.	For Ford 1926-27	wire wheels 64.50 set
2885BE	Wire wheel hubcap, brass, as above.	1926-27	12.95 each
2885C	Wire wheel hubcaps, chrome plated, stamped "Ford, Ma originally used nickel plated hubcaps, however, some tute the chrome caps because they require less polish caps.	people choo	ose to substi-
2885CE	Wire wheel hubcap, chrome plated, as above.		14.95 each
2885N	Wire wheel hubcaps, nickel plated, stamped "Ford, Made in		•
	nally used these nickel plated hubcaps. Set of 5	1926-27	73.95 set
2885NE	Wire wheel hubcaps, nickel plated, as above.	1926-27	14.95 each

WIRE WHEEL DUST CAPS

2881TOOL

2886 Wire wheel dust cap, for front hubs. 1926-27 10.50 each

WIRE WHEEL HUB BOLTS, (Stud)

2883RT	Removal tool for wire wheel studs. This carbide tipped drill tool slides over the threade end of the wheel studs and then cuts the swedged shoulder off of the stud. This is necessary when changing brake drums. A damaged flange will prevent your wire when from mounting properly and will cause it to wobble. Use on both front and rear wire		
	wheels.	1926-27	94.95 each
2883T	Installation tool for wire wheel studs. Used with a hydraulic	press to swedg	ge the studs in
	place.	1926-27	7.95 each
2883	Wire wheel hub bolt, (stud), front, 5 per hub.	1926-27	3.25 each
2888	Wire wheel hub bolt, (stud), rear, 5 per hub.	1926-27	4.95 each

WIRE WHEEL LUG NUTS and WASHERS

2884CS	Wire wheel lug nut set, Chrome plated lug nut	set, 23 pi	ece. This s	et in-
	cludes 5 nuts for each wheel. Plus 2 nuts and o	ne locking	nut for the	spare
	tire.	1925-27	109.95	set
2884C	Wire wheel lug nut, Chrome	1925-27	5.50	each
2887S	Wire wheel lug nut washer set, polished tects paint from the damage while tighten			
	es.	1926-27	9.95	set
2887E	Wire wheel lug nut washer, polished stainless steel	l. 1926-27	.50	each

SPLIT RIM TIE PLATE and LOCK SCREW

2877TP ... Rim tie plate with rivets, for 21" split rims. This plate ties the split in the rim together. One side is riveted in place and the other side is then fastened with bolt #2877B. 1926-27 12.95 each

2877B 21" Split rim lock screw. This is the screw that holds the two halves of the split rim together. 4.95 each

WIRE WHEEL & HUBS - ORIGINAL STYLE 1926-27

Wire Wheel, reproduction of Model T wire wheel made by Ford. Excel-2881 lent quality with correct bead and size. Wheels are painted with primer 385.00 each 1926-27

2882 Wire Wheel Hub, Front. Solid Steel. Does NOT come with study Part# 2883, or the races Part# 2833 and 2836. 1926-27 289.95

2887 Wire Wheel Hub, Rear. Solid Steel. Does NOT come with studs Part# 2888 or the brake drum Part# 2889. 1926-27 230.00 each

WIRE SPOKE STRAIGHTENING TOOL

Wire Wheel Spoke Straightening Tool. This is a copy of an origin It has a slide hammer that hooks onto the spoke to allow you to help get bent spokes back into position. (Similar to an old screw style dent removal tool.). Will work on any wire wheel. 75.95 each













2883

2888





2881TOOL



WIRE WHEELS, Accessory NON-DEMOUNTABLE CLINCHER WIRE WHEELS

Excellent reproduction of original aftermarket wire wheels. The center of the wheels are machined to a perfect fit on any Ford Model T wood wheel hub. The rims are made of heavy, rolled stock and electrically welded. Includes mounting studs, wheel nuts, and brass hubcap. (Wood wheel hub is not included.) These wheels require a fifth wire wheel for your spare tire. They can easily be changed on the car by unbolting them from the hub.

280WW	Wire Wheel, 30 X 3, with clincher rim.	1909-19	875.95	each
280WWB	Wire Wheel, 30 X 3-1/2, with clincher rim.	1909-19	875.95	each

280WWST Spare Tire Carrier, for use with reproduction wheels only, Part numbers 280WW and 280WWB. Mounts on the rear crossmember. 1909-19 279.95 each



280WW 280WWB

280WWST

WIRE WHEELS, Accessory

For Use With DEMOUNTABLE CLINCHER RIM

Replace your existing wooden wheels with sharp looking wire wheels that use your Ford demountable rims. Excellent reproduction of original aftermarket wire wheels. The center of the wheels are machined to a perfect fit on any Ford Model T wood wheel hub Includes mounting studs, wheel nuts, and chrome hubcap. (Wood wheel hub and rim are not included.) You only have to buy 4 of these wheels because you can use your original demountable rim for a spare tire.

280WWD	Wire Wheel, 30 X 3-1/2, for use with demountable rims.	875.95	each
280WW21	Wire Wheel, 21", for use with demountable rims	725.00	each



280WWD 280WW21

2888A

WIRE WHEEL ADAPTERS

An economical alternative for hard to find Model T wire wheels and hubs. These sets allow you to put wire wheels on any standard Model T wood wheel hub. These adapters are very strong, using the best quality steel and grade #8 bolts & studs. No modification required, and the tread width stays the same. Instructions included. Wire wheels add safety and style to your car. One set does all 4 wheels on your car.

WOOD MODEL THUB to MODEL A WIRE WHEEL

Wire wheel adapters to mount Model A wheels. Allow you to use 1928-29 Model A 21" wire wheels on Model T wood spoke hubs. An economical alternative for hard to find Model T wire wheels and hubs. Model A wheels look almost identical to Model T wire wheels. Set of 4 hubs.

1909-27 595.00 set



WOOD MODEL T HUB to MODEL T WIRE WHEEL

Wire wheel adapters to mount Model T wire wheels. Allow you to use 1926-27 original Model T 21" wire wheels. Set of 4 hubs. 1909-27 509.00 set

RIMS - NON-DEMOUNTABLE

American made, Excellent Quality - NO Sharp Edges to Cause Tire Bead Cuts!! The following three rims are for use non-demountable wood felloe wheels only.

2844	30 X 3 Clincher rim, (also used on Model S and S Roadster)	1908-18	145.00 each
2845	30 X 3-1/2 Clincher rim	1909-18	145.00 each
2843-NRS	28 X 3 clincher rim only, Model N and R,	1906-07	235.00 each



RIMS - DEMOUNTABLE

American made, Excellent Quality. Exact reproduction of the original demountable rims! NO Sharp Edges to Cause Tire Bead Cuts! 30 X 3-1/2 Hayes style clincher rim. Made with correct wheel bolt lugs, beads and clincher rolled edges. The lugs are fitted into a slot welded as original, not just butt-welded. Can be used on original wood or new wire wheels.

2845L 30 X 3-1/2 Clincher rim with lugs, for use with demountable rims 1919-27 255.00 each



2845SR Split rim, 21", with bolt style rim latch. Original style. The lugs are fitted into a slot welded as original, not just butt-welded on as you find on cheaper reproduction rims.

1925-27 255.00 each



SPARE TIRE BRACKET, Accessory Wire Wheels

This spare tire carrier can be modified to be used with any style accessory wire wheel by adding a spare hub that matches your wire wheel set. It mounts to the rear spring Ubolts. (It does not include the hub for mounting to your specific brand wire wheel.)

NOTE: It is NOT for use with Ford original 21" wire wheels or reproduction wire wheels part# 280WW and 280WWB.)

2840T Spare accessory wire wheel bracket for all touring cars and sedans. Does not include hub for mounting your specific brand of wire wheel. (Not for use with reproduction wire wheels. or Ford original 21" wire wheels.) 1909-27

Spare tire brackets for all roadsters, coupes and sedans. Does not include hub for mounting your specific brand of wire wheel. (Not for use with reproduction wire wheels. or Ford original 21" wire wheels.) 1909-27

2881WM Spare tire carrier wheel adapter (dummy hub) for mounting Dayton wire wheels to bracket. The same wheel adapter is used for both style brackets, 2881DTR and 2881DST). 1909-27 112.00 each



See "DAYTON SPARE TIRE BRACKET and CAP BADGE" on page 188

SPARE TIRE CARRIER

2849B	Spare rim carrier clamp bolt. Holds #2849D.	1919-25	4.95	each
2849D	Spare rim carrier clamp, clamps tire to the carrier, stamped	steel. 1919-25	10.95	each
2875	Spare tire carrier mounting stud, 1 per car, this is the single	le stud on the bo	ottom of	the Y
	mounting bracket.	1919-25	4.95	each
2875B	Spare tire carrier mounting stud. Studs to mount the "Y" f	or the spare tire	carrier a	nd to
	mount the wire wheel on spare tire mount, 3 per car	1926-27	3.75	each
2876	Spare tire carrier mounting stud nut, 3 per car, for 2875B.	1926-27	4.75	each
ST-BRC	Brass spare tire carrier with leather straps, mounts tire on r	unning board, 3	piece br	acket
	holds one tire, either 30 X 3 or 30 X 3-1/2. Holes for m	ounting and stra	aps need	to be
	drilled.	1909-27	167.95	set
ST-LS	Leather strap for spare tire carrier, black with brass buckle.	5/8" x 36"	7.75	each

SPARE TIRE COVERS

All spare tire covers have sewn in heavy drawstring for a tight fit. They are made of a Naugahyde vinyl with Ford script.

STC1	Spare tire cover, Black 30 X 3-1/2".	1909-26	35.75
STC2	Spare tire cover, Tan 30 X 3-1/2".	1909-26	35.75
STC5	Spare tire cover, White 30 X 3-1/2".	1909-26	35.75
STC3	Spare tire cover, Black 21".	1926-27	35.75
STC4	Spare tire cover, Tan 21".	1926-27	35.75
STC6	Spare tire cover, White 21".	1909-26	35.75

RIM FLAPS and RIM BANDS

Lang's Tech Tip! Flaps are wide bands of heavy rubber. They greatly increase the life of your tubes, help prevent pinching when mounting and protect the tube from chaffing on the rim as well as from mounting tools!

V .			
RF-NR	28 X 3 Rim flap for 22" wood wheel, (22" X 4" Flap)	29.95	each
RF1	30 X 3 Rim flap for 24" wood wheel, (24" X 4" Flap)	29.95	each
RF2	30 X 3-1/2 Rim flap for wood wheel, (23" X 4 1/2" Flap)	29.95	each
RF3	21" rim flap for wood wheel, 5" wide, (21" X 5" Flap)	29.95	each
RB1	21" rim liner, 1" wide band for wire wheel	3.95	each

TON TRUCK FLAPS

RF4	20" rim flap for TT Ton Truck, 5" wide (20" X 5" flap)	35.95	each
RF2	23 X 5.00 (32 X 4-1/2) TT Ton Truck rim flap for wood wheel,	(23" X ²	1 1/2"
	Flap)	29.95	each





DAYTON CAP BADGES





SPARE TIRE **COVERS**











TIRES & Lang's Tech Tip

Lang's Tech Tip! 90% of tire failure can be attributed to tire under-inflation. Under-inflation can result in rim cuts on the best of rims. The following is a list of minimum recommended tire pressures.

Tire Size	Rim Size	Inflation pressure
28 x 3	for 1906-1907, 22" diameter Clincher rim	45 psi
30 x 3	for 1908-1918, 24" Clincher Rim	60 psi
30 x 3-1/2	for 1909-25, 23" Clincher Rim	60 psi
21"	for 1925-27, 21" Split rims or Wire wheels	32 psi
32 x 4-1/2	for 1919-24, 23 Split rim	55 psi
33 x 5	for 1919-24, 23 Split rim	55 psi
600 x 20	for 1924-27, 20 Split rim with snap ring wheels-	


- 36-42 psi depending on weight in truck

NOTE: Some foreign countries do not allow the use of smooth tires.

UNIVERSAL T DRIVER TIRES, BLACKWALLS

Very Popular Tire

TIRE1T 30 X 3 Universal T Driver tire, black 160.00 TIRE2T 30 X 3-1/2 Universal T Driver, black 160.00





UNIVERSAL SMOOTH, WHITE

TIRE-NRS2W	28 X 3	256.00
TIRE1SM	30 X 3	256.00
TIRE2SM	30 X 3-1/2	263.00



UNIVERSAL, SMOOTH, ALL GRAY

TIRE-NRSGY	UNAVAILABLE
TIRE1GY	UNAVAILABLE
TIRE2GY	UNAVAILABLE

UNIVERSAL STRAIGHT RIB, BLACK

TIRE-NRS1	28 X 3	171.00
TIRE1SR	30 X 3	171.00
TIRE2SR	30 X 3-1/2	171.00



UNIVERSAL STRAIGHT RIB, WHITE

TIRE-NRS1W	28 X 3	198.00
TIRE1WSR	30 X 3	235.00
TIRE2WSR	30 X 3-1/2	235.00

FIRESTONE BLACK, WITH TREAD

TIRE1	30 X 3	172.00
TIRE2	30 X 3-1/2	180.00



FIRESTONE WHITE, WITH TREAD

TIRE1W	30 X 3	264.00
TIRE2W	30 X 3-1/2	264.00

FIRESTONE, NON-SKID, BLACK

TIRE-NRSNSB	28 X 3	239.00
TIRE1NS	30 X 3	264.00
TIRE2NS	30 X 3-1/2	264.00



FIRESTONE NON-SKID, WHITE

TIRE-NRSNSW	UNAVAILABLE	
TIRE1NSW	30 X 3	395.00
TIRE2NSW	30 X 3-1/2	395.00

FIRESTONE, SMOOTH, BLACK

	,	
TIRE-NRS2	28 X 3	165.00
TIRE1SF	30 X 3	265.00
TIRE2SF	30 X 3-1/2	249.00



FIRES

FIRESTONE SMOOTH WHITE

TIRE-NRSFW	28 X 3	320.00
TIRE1WF	30 X 3	320.00
TIRE2WF	30 X 3-1/2	320.00

WARDS RIVERSIDE TIRES, BLACK

All Black, original Wards tread
TIRE1WARD 30 X 3 151.00
TIRE2WARD 30 X 3-1/2 152.00





WARDS RIVERSIDE TIRE, WHITE

All White, original	Wards tread	
TIRE1WARDW	30 X 3	212.00
TIRE2WARDW	30 X 3-1/2	219.00

21" TIRES

FIRESTONE 21"

TIRE3 21 X 4.40-450 Firestone tire, black, for split rims and wire wheels. 21 X 4.40-4.50 Firestone tire, 2-3/8" white wall, split rim & wires. TIRE3WW 197.00

UNIVERSAL 21" BLACK WITH TREAD

TIRE3U 21 X 4.50-4.75 Universal tire, black, for use with any 21" wheels. 99 00

B.F. GOODRICH TIRE

TIRE3BG 21 X 4.40-4.50 All black tire 159.00

LUCAS TIRE and OLYMPIC

TIRE3L 21 X 400/450 All black tire. Recreation of 1920's "Olympic" tread. 99.00



TON TRUCK TIRES

TIRES - TT-Truck Rear Wheels

TIRE5B	23 X 5.00 (32 X 4-1/2) Lucas tire, black	1918-24	234.00
TIRE5BG	23 X 5.00 (33 X 5) BF Goodrich Cord blackwall tire	1918-24	318.00
TIRE5	20 X 600 Lucas tire, black	1924-27	159.00

COUNTERACT BALANCING BEADS

Counteract Balancing Intelligence™ beads are free floating inside the tube to provide continuous self-adjusting balance; they last the complete life of the tire and can even be reused in your next set of tires. Best of all, anyone can install them. Trouble free and guaranteed.

- Reduce vibration, Increase tire life and improve fuel economy, contains no lead.
- Will not absorb moisture and clump found with other style beads
- Will not break down into a dust, causing mounting and demounting problems
- Will not damage inside liner of tire as this product is a non-abrasive micro-bead with no edges, Will not react to any metal, alloy, rubber or other materials

CA-4KIT	Counteract Bead Wire Wheel Kit. 4 ounce bead bags for wi	re wheels. Inc	ludes: f	our 4
	bead bags, injector bottle with hose, valves caps and cores	1909-1931	30.75	set
CA-4	Individual 4 ounce bag of beads.	1909-1931	7.75	bag
CA-6KIT	Counteract complete 6 ounce bead bag kit for wood wheels. I	ncludes: four 6	ounce	bags,
	injector bottle with hose, valves caps and cores set	1909-1931	32.50	set
CA-6	Individual 6 ounce bag of beads.	1909-1931	11.45	bag

TIRE PUMP

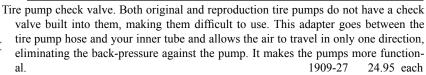
2338CV

2338RK

2338H

2338PBL Tire pump with hardwood handle, painted with black enamel paint. It has the later 1920's style stamped steel base that had no Ford Script on them. The pump does not have a seamed cylinder like the originals did. Includes the original style hose, hose clamps and brass end. Like the originals, this pump does not have a check valve built into it making difficult to use. 54.95 each

> NOTE: The following tire check valve adapter, part# 2338CV will allow the air to only flow one direction making this pump functional.



Tire pump rebuilding kit. 17 piece set. Exact reproduction of every part except the cylinder tube and base. For all T tire pumps with pressed steel or cast iron bases. Most parts will also fit earlier pumps. Includes hardwood handle, rod, leather plunger, washer, spring, hose, air chuck, threaded cap, nuts and washer. (Has no check valve as original, see part# 2338CV) 25.95

1909-27

7.20 each

2338CS Tire pump hose clamp and end set, includes 2 clamps for hose and end that attaches tube valve stem, (has no check valve as original).

Tire pump hose only, black rubber

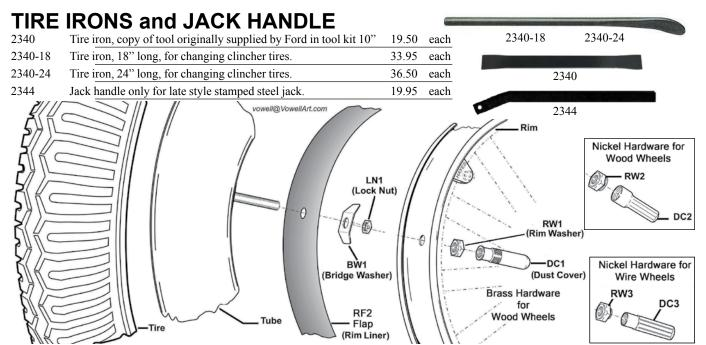




TIRE5B TIRE5BG







COMPLETE Tube & Hardware Sets For One Wheel

MTS-NR	28 X 3 Metal stem tube for wood wheel with brass hardware.	1906-08	57.95	set
MTS1	30 X 3 Metal stem tube for wood wheel with brass hardware.	1909-16	57.95	set
MTS2	30 X 3-1/2 Metal stem tube for wood wheel with brass hardware.	1909-16	57.95	set
MTS3	30 X 3 Metal stem tube for wood wheel with Nickel plated hardware.	1917-19	57.95	set
MTS4	30 X 3-1/2 Metal stem tube for wood wheel with Nickel plated hardware.	1917-25	57.95	set
MTS5	21" Metal stem tube for wood wheel with Nickel plated hardware.	1925-27	57.95	set
MTS6	21" Metal stem tube for wire wheel with Nickel plated hardware.	1926-27	57.95	set
MTS7	20 X 5" Metal stem tube for wood wheel with Nickel plated hardware.	1926-27	74.95	set
MTS8	23 X 5" Metal stem tube for wood wheel with Nickel plated hardware.	1926-27	74.95	set



BRASS ERA WOOD WHEEL SET

NICKEL ERA WOOD WHEEL SET

DCLW

METAL STEM TUBES - for wood wheels

MT-NR	28 X 3 tube, metal stem, for wood wheel.	37.95 each
MT1	30 X 3 tube, metal stem, for wood wheel.	34.95 each
MT2	30 X 3-1/2 tube, metal stem, for wood wheel.	34.95 each
MT3	21" tube, metal stem, for wood wheel.	34.95 each
MT7	20 X 6.00 tube, metal stem, for wood wheel.	52.95 each
MT8	23 X 5.00 tube, metal stem, for wood wheel.	52.95 each



MT4	21" tube, metal stem, for wire wheel.	34.95 each
MT5	30 X 3-1/2 tube, metal stem, for wire wheel.	34.95 each
MT6	30 X 3 tube, metal stem, for wire wheel	34.95 each

HARDWARE for METAL STEM TUBES

BRASS ERA WOODEN WHEELS

DC1	Brass dust cover, wooden wheel.	1909-16	17.80	each
RW1	Brass rim washer, wooden wheel, hex shaped.	1909-16	5.95	each
RW1-OR	Brass rim washer, wooden wheel, original s	tyle and sh	ape kr	ıurled
	nut for brass cars.	1909-16	4.25	each
BW1	Bridge washer, wooden wheel.	1909-26	1.35	each
LN1	Lock nut, wooden wheel.	1909-26	1.35	each
DCLW	Dust Cap Leather Washer. Protects the rim	washer and	dust	cover
40	from damaging the rim and helps keep th	e mud and	water o	out of
40	the tire.	1909-14	1.75	each



RW1

RW1-OR

NICKEL ERA WOODEN WHEELS

DC2	Dust cover, Nickel plated brass	1917-26	17.85	each
RW2	Rim washer, Nickel plated brass, hex shaped.	1917-26	10.95	each
BW1	Bridge washer.	1909-26	1.35	each
LN1	Lock nut.	1909-26	1.35	each

NICKEL ERA WIRE WHEELS

DC3	Dust cover, Nickel plated brass.	1926-27	17.95	each
RW3	Rim washer, Nickel plated brass, hex shaped.	1926-27	10.95	each
BW3	Bridge washer.	1926-27	1.35	each
LN3	Lock nut.	1926-27	1.35	each

ORIGINAL LOOKING HARDWARE for RUBBER STEM TUBES

Authentic looking dust covers and lock nut assemblies, secures to rubber valve stems by the thread that is normally covered by the plastic dust cap. This is a time and money saver when compared to replacing all your rubber stem tubes with metal stem tubes and hardware.

DC-RSBR	Brass	dust	cover	and	lock	nut	as	sembly,	for	rubber	stem
	tubes	•						1909-	16	19.95	each
DC-RSN	Nickel	plated	dust	cover	and	lock	nut	assembly	, for	rubber	stem
	tubes							1917-2	27	23.75	each

Lang's Tech Tip! Don't forget your rim flaps, see "RIM FLAPS and RIM BANDS" on page 37. For Information on Sizes, see "TIRES & Lang's Tech Tip" on page 38



RUBBER STEM TUBES

Rubber stem tubes with plastic caps, fit either wood or wire wheels.

RSHNR	28 X 3 Heavy duty tube, rubber stem, (Use with rim flap, part# RF-NR) 24.00 each
RSH1	30 X 3 Heavy duty tube, rubber stem, (Use with rim flap, part# RF1) 24.95 each
RSH2	30 X 3-1/2 Heavy duty tube, rubber stem, (Use with rim flap, part# RF2) 24.95 each
RSH3	21", Heavy duty tube, rubber stem. For wooden or wire wheels. (Use with rim flap, part# RF3) 24.95 each
RSH4	20 X 6.00 tube, rubber stem, (30 X 5). For 20" split rim Ton Truck wooden wheels (Use with rim flap, part# RF4) 44.95 each
RSH5	23 X 5.00 (32 X 4-1/2) rubber stem tube (Use with rim flap, part# RF2) 36.95 each



1909-27

1.50

each

REPLACEMENT PARTS, for TUBES

ST-CAP value stem cap. Nickel plated, small dome head style top that threads on top of rubber or metal stem tubes.

ST-CAPR Value stem cap. Black plastic, small dome head style top that threads on top of rubber or metal stem tubes.

ST-CAPT Value stem cap. Nickel plated prong head style for rubber or metal stem tubes. Top end of cap can



Metal stems for tubes, Ready to vulcanize to your tubes

be used to remove value stem core to deflate the tube.

ST3-3/8	Metal stem only, (brass stem): 3-3/8" stem for wooden wheels	1909-26	9.25	each
ST2	Metal stem only, (brass stem): 2" stem for wire wheels	1926-27	9.25	each

ST-CAPT

GAS TANKS

2900	Gas tank, end outlet, with attached mounting brackets. 10-3/4" diameter X 28" long. 10 gallon capacity. 1909-11 184.95 each
2900T	Gas tank, end outlet with attached sediment bowl and mounting brackets 10-3/4" diameter X 28" long. Brackets sold separately. 10 gallon capacity. 1911-12 214.95 each
2900TA	Gas tank, center outlet, with attached mounting brackets, 10-3/4" diameter X 28" long. 10 gallon capacity. 1912-13 184.95 each
2900TB	Torpedo gas tank & cap, with attached mounting brackets, 14" diameter X 23" long. 10 gallon capacity. 1911 299.95 each
2900TC	Torpedo gas tank & cap, 14" diameter X 23" 10 gallon capacity 1912 269.95 each
2900SS	Torpedo saddles and straps. 1912 119.95 each
2900TD	Coupe and Sedan tank, 8" high, 18-3/4" wide, 17" length. 10 gal- lons 1916-25 164.95 each
2900TE	Round gas tank, 10-3/4" diameter X 28" long. 10 gallons 1913-20 149.95 each
2900TF	Oval gas tank, 9" high, 13" wide, 28" length. 9-1/2 gallon capacity. (Used on cars from 1920-1925 but was also used on 1926-27 Fordor sedans and all Ton
	Trucks). 1920-25 149.95 each

SPEEDSTER GAS TANKS

2900FSR	Speedster steel gas tank, round, unpolished brass filler neck,	cap, and th	readed outlet.
	10-1/2" diameter, 28" long, 10 gallon capacity.	1909-27	229.95 each

2900FSO Speedster steel gas tank, oval, with unpolished solid brass filler neck, cap, and outlet, Accessory, NOTE: shipped unassembled so the individual restorer can decide where best to place the filler neck and outlet. American made, All tanks are excellent quality reproductions. (For use with mounting blocks #NO813 and straps #NO827) 16-5/8" high, 10-1/4" wide, 28-1/4" long 1912-13 gallon capacity. 1909-27 440.00 each

NO.813 Gas tank mounting blocks, For use with #2900FSO 70.00 pair NO.827 Gas tank support straps, For use with #2900FSO 75.00 pair

2900BR19 Brass Speedster Gas Tank, 19 Gallon. All new reproduction, polished brass gas tank with brass mounting straps. Polished brass low fin gas cap. Length – 28", Diameter – 14". Polished brass mounting straps, brass with bead strengthening ribs, Recessed filler neck fits Model T size hi-fin, low fin or accessory wing caps. Mounting bracket feet are 21-3/4" apart, center-to-center. Special order, call on lead time.

2900BR9 Brass Speedster Gas Tank, 9 Gallon. All new reproduction, polished brass gas tank with brass mounting straps. Polished brass low fin gas cap. Length – 28", Diameter – 9-3/4".Polished brass mounting straps , brass with bead strengthening ribs , Recessed filler neck fits Model T size hi-fin, low fin or accessory wing caps. Mounting bracket feet are 21-3/4" apart, center-to-center. Special order, call on lead time.

2900ST19 Speedster Steel Gas Tank, 19 Gallon. Same tank as above but made of steel. Special order, call on lead time.

1909-27 599.00

2900ST9 Speedster Steel Gas Tank, 9 Gallon. Same tank as above but made of steel. Special order, call on lead time. 1909-27 499.00

GAS TANK SUPPORT BRACKETS

Lang's Tech Tip! When mounting the tank support brackets to the frame be sure to only tighten the bolts to point where they are snug but won't rattle. If you overtighten them bracket will not be able to slightly move as the car frame flexes which can cause the bracket to dent the gas tank.

2900MS	Gas tank nut and bolt set, for mounting brackets to frame.	Set of 3 bolts and	l 3 castle	nuts
	used on all 1909-25 tanks plus 26-7 fordor and chassis	1909-25	6.25	set
2900SBO	Oval tank support brackets.	1920-25	26.95	pair
2900SBR	Round tank support brackets.	1913-20	21.95	pair



COWL VENT GASKET

2900CVG Cowl vent gasket, rubber, mounts under cowl door.

1926-27

1926

2.95 each

9.95 each

















2902-COV2

GAS TANK PADS

Strap pads for cowl mounted gas tanks. Rubber pads placed between the tank and 290PAD mounting straps. (1 pair required per car). 1926-27 9.85 pair 2925 Special cupped washer that slides on the gas tank support strap against the fire wall for all cowl gas tanks, 2 per car. 1926-27 2.50 each Tudor Sedan Gas Tank Cover. This is a hard cardboard cover that goes on top 2902-COV1 of the gas tank under the drivers seat. These pads were originally included with these cars at time of purchase. Stops rattling and keeps out the dust and dirt. 1924-25 16.95 each 2902-COV2 Coupe or Fordor Sedan Gas Tank Cover. Hard Cardboard. 1924-25 20.75 each 2917 Gas tank pad, webbed material. Upper pad for gas tank which goes between tank and upper part of cowl 1926-27 5.25 each Gas tank pad, original style cardboard pad that goes between the gas tank and cowl, used 2918 on all 1926-27 except fordor and trucks. 1926-27 24.95 each

FUEL LINE FILTER

firewall

2918A

2921

2902FiLT Fuel filter kit, in-line fuel filter kit a must for old dirty gas tanks, stops rust and debris from going into the carburetor. This is a good safety item for your T. It prevents lose of fuel supply to engine. This will work well on any year vehicle. 9.75

Front pad for 1926 gas tank, webbing strip style pad that goes between the tank and the

OVERFLOW VENT and PIPES

2900VKIT Gas tank vent and overflow kit. Directs fumes and overflow splashes away from the passengers of the car, for all cars with gas tank under the seat. 1909-27

2921E Overflow pipe set for cowl tanks only, complete with special mounting screw that holds this pipe to the tank outlet and a hook shaped clamp that holds the pipe to the bottom of the cowl. 3 piece set. Early 1926

> Overflow pipe set for cowl tanks only, complete with special mounting screw that holds this pipe to the tank outlet and a hook shaped clamp that holds the pipe to the bottom Late 1926 and 1927 of the cowl. 3 piece set. 29.95





GAS CAPS

2901BR	Gas cap, early recessed style, solid brass.	1909-11	8.75	each
2901T	Gas Cap, winged cap for torpedo roadsters, solid brass.	1911-12	65.95	each
2901Ci	Gas Cap, cast iron, originally used cars from Nov 1911	through Jan.	1912 and	then
	again from Nov. 1915 thru Dec. 1917.	1911-17	39.95	each
2901	Gas Cap, NEW REPRODUCTION, early recessed style, m	ade exact to th	e original	Ford
	print! Zinc die cast as original. Includes gasket.	1912-24	6.75	each
2901BQ	Gas cap, 2 piece with air vent splash guard as original, d	ie cast metal,	excellent	qual-
	ity.	1924-27	43.95	each
2901B	Gas cap, wing style, brass plated, no script.	1924-27	16.95	each
2901G	Gas cap gasket.	1909-27	.40	each

2901BO



Used and NOS Parts Call for Availability

Langs\

Technical Support 978-939-5500

SEDIMENT BOWL

NOTE: 1906-1925 Sediment bowls do not include the drain valve (petcock.) See "PETCOCK and SHUT OFFS (Drain Valve)" on page 45.

2902	Brass sediment bulb (bowl), threaded style.	1909-10	69.95 each
2902NRS	Sediment bowl (bulb) for gas tank, brass	1906-08	66.95 each
2902AB	Torpedo and open runabout sediment bowl, brass.	1911-12	69.95 each
2902B	Sediment bowl (bulb) and shut off, AMERICAN MADE, M	ade of brass	to be correct
	for early cars, but can be painted to look correct for the lat	ter cars that v	vere cast iron.
	This sediment bulb mounts under the gas tank. It fits all	1912-25 mod	els and 26-27
	fordor, sedans, and trucks that have frame mounted tank	s, It WILL N	NOT work on
	cowl mounted tanks. NOTE: sold without drain petcock	1912-27	64.95 each
2002CDO		1 C / D	111 1

2902CBQ Sediment bulb and shut off for gas tanks mounted in the cowl. Cast Brass and black powder coated to prevent corrosion. This is a excellent reproduction made in USA. It is much better quality than the foreign reproductions on the market. NOTE: 1926-27 fordor sedans and commercial chassis use Part# 2902B. 1926-27




2902HT	Sediment bowl handle remover, prevents mushrooming the	end. 1912-25	4.95 each
2903BSC	Internal filter screen for gas tanks that are mounted under shut-out valve where it goes into the gas tank. Prevents	sucking gas off	the bottom of
	the tank, and keeps dirt and sediment out of the gas line tanks that are mounted in the cowl)	es. (This is not 1909-27	for use on gas 5.25 each
2902C	Sediment bowl handle. Replace your missing or broken	sediment bowl	handle. This
	is for 1926-1927 sediment bowls that are mounted on the	he cowl tanks.	Exact replica
	of the original sediment bowl handle. Made of steel. Incl	ludes handle lo	ck washer and
	special handle nut.	1926-27	7.50 each
2902C-PAC	CK Replacement packing for 1926-27 sediment bowl	1926-27	3.50 each
2903SC	Sediment bowl screen. This screen is soldered onto the o	outlet of the se	ediment bowl.
	Keeps dirt and sediment from entering the fuel line.	1912-25	.95 each
2903CSC	Sediment bowl screen, for firewall mounted (cowl) cast ire		•
	on all 1926-27 cars except the fordor sedans. This screen		
	ply unscrew the drain valve and insert. Prevents dirt an		
	your carburetor.	1926-27	4.25 each
2905	Sediment flange lead gasket.	1912-25	1.20 each
2905B	Sediment flange lead gasket.	1926-27	1.50 each

2902NRS 69.95 each 2902AB 2902B 2902CBQ 2902HT 2903BSC











ELECTRONIC FUEL VALVE SHUT OFFS

Electronic fuel valve shut off, modern style. Shuts off the fuel to the carburetor with the ignition switch, battery disconnect switch, or an under the dash toggle switch. No more forgetting to turn off the manual valve. Easy to install, includes everything needed for installation and instructions. Mounts under the hood. Splices into the 1/4" fuel line that runs from the firewall to the carburetor.

A-EFV-6 Electronic fuel valve shut off, modern style, 6 volt. 89.00 each A-EFV-12 Electronic fuel valve shut off, modern style, 12 volt. 69.95 each



Order Phone 9-5:30 EST 800-T-PARTS-1 (800-872-7871)



Order Online www.modeltford.com

PETCOCK and SHUT OFFS (Drain Valve)

	· · · · · · · · · · · · · · · · · · ·	,	
2907	Stopcock, fuel line shut off, brass, excellent quality.	1909-12	58.95 each
2908OR	Petcock, drain valve for bottom of the sediment bowl, brass, or		•
	that mount under the seat only. Excellent reproduction.	1909-27	9.50 each
2908B	Petcock, drain valve for bottom of the sediment bowl, be gas tanks that are mounted in the cowl only. This is tion.	, ,	5
200000			
2908RE	Petcock, brass, not an original style but less expensive. Only	-	
	under the seat.	1909-27	7.50 each
6055	Gas line shut off valve, brass. Excellent quality vintage lookin right angle inlet connection (elbow) going into the carbure valve. Requires no modifications! A must to prevent lead es.	etor with a sa	afety shut off
6055RE	Gas shut off valve, brass. Modern looking accessory. Replaces	the right an	gle inlet con-
00331CE	nection going into the carburetor. Excellent safety access	_	C
	storing your T.	1909-27	19.95 each
2902LUB	Fuel fitting lube and sealant, high quality aviation fuel valve line sediment bowls. Helps stop leaks at shut off valves, ra		
	and gas line pack nuts. 5 ounce tube.	1909-27	22.50 each
TIMESAV-	Y Lapping Compound, "Time Saver" Brand, Yellow #100 Vo	eryfine FOR	SOFT MET-









2909

ALS. Recommended for fitting babbitt bearings, brass shut off valves, and bronze bearings, powdered form to be mixed with oil. Guaranteed not to imbed, 3 ounce

2909BR

1906-27

10.50 each

2909B

2909V

FUEL LINE and Parts

2909BR	Gas fuel line only, original brass, line from tank to carburetor.	1909-17	19.50 each
2909	Gas fuel line only, steel as original, from tank to carburetor. U	sed on cars	with gas tank
	under seat.	1917-27	3.95 each
2909B	Gas fuel line only, steel as original, from tank sediment bowl to ca	arburetor. Th	nis 1926-7 gas
	line is only to be used on T's with the gas tank in the cowl.)	1926-27	2.95 each
2909V	Vaporizer fuel line, steel, with bending instructions.	1926-27	2.95 each
2910	Gas feed pipe pack nut, brass, 2 per car.	1909-27	1.75 each
2913	Feed pipe felt, with part# 2910 pack nut to prevent leaks	1909-27	.65 each
2913N	Feed pipe gasket, neoprene, replaces felt gasket #2913.	1909-27	.50 each
2916	Gas line clamp, steel. 2 piece clamp with bolts and nuts. Ho	lds gas line	in place. At-
	taches to the front bolt inside the frame where the emerge	ency brake o	cross shaft at-
	taches to the frame.	1921-25	3.25 each





TIMESAV-Y

2902LUB







2910

2913

2913N





GAS TANK SEALER

2901TS Gas tank sealer, 1 quart can, compatible with modern gasoline that contains ethanol. NOTE: Hazardous material, can not be shipped via air. 1909-27 39.00 each

GAS TANK RESTORATION KIT

This kit provides you with everything to clean, prep and seal an old gas tank. More thorough than just the tank sealer, the kit gives you a specific cleaner to remove the gummy sludge normally left over in a old gas tank, a cleaner to remove rust, the gas tank sealer and fuel preservative. Kit Contains:

- <u>#POR-MC</u> MARINE CLEANTM to remove gum, sludge, varnish
- #POR-MR METAL READYTM to remove rust & prepare tank for sealer
- #2901TS Gas Tank Sealer to permanently seal tank
- #FUEL-STABILE Fuel preserves gas stabile so it will not go bad and fuel system clean
- DETAILED INSTRUCTIONS

GAS-TRK Gas tank restoration kit.

1909-27 75.95 kit



Used and NOS Parts Call for Availability



Technical Support 978-939-5500



METAL READY, Prep

Gently etches metal surfaces including steel, aluminum and polished surfaces. Provides the best adhesion for paint and primer. Ideal surface for coatings such as POR-15® and other paints and primers. Neutralizes any rust. Not caustic, corrosive, toxic or flammable.

POR-MR	Metal Ready, 1 quart spray container	17.50 g	quart
POR-MRGA	AL Metal Ready, 1 gallon jug	30.50	gal



MARINE CLEANTM removes grease, oil, mildew, algae, soap, wax, etc., without leaving residues. Clean canvas, vinyl, nylon, holding tanks, grease traps, auto parts and more. Water based, can be diluted with water while remaining more potent than other cleaners.

POR-MC MARINE CLEAN TM . 1 quart container	11.75 quart
POR-MCGAL MARINE CLEAN TM , 1 gallon container	20.95 gal

FUEL PRESERVATIVE AND STABILIZER

FUEL-STABILE Fuel preservative and stabilizer for gas/ethanol. When fuel sits for weeks or months at a time it breaks down chemically. Bad fuel will cause varnish and gum that can cause problems in your carburetor and fuel system. This product prevents that, keeping fuel fresh for up to 2 years. This 8 ounce container does 20 gallons.

FUEL ADDITIVE -LEAD SUBSTITUTE

FUEL-ADD Lead Substitute for gas. This should be used on any engine made before mid-1970's.

Prevents valve & seat damage in engines designed for leaded gasoline. Prolongs the life of engines without updated valve seats. Also cleans carburetor deposits. This 12 ounce bottle treats up to 120 gallons!.

11.00 each

FRAME PARTS

48103X	Anti-Squeak pad for under body of coupe, roadster and picku	p. 1926	5.50	each
2853RIVE	Front cross member rivet set, EARLY style with round head r	ivets	8.75	set
2853RIVL	Front cross member rivet set, LATE style, with the flat head ri	vets	8.75	set
2854RIV	Rear cross member rivets. 22 piece set	1909-27	8.75	set
2861E	Frame space bracket, for inside rear cross member, left	1909-13	33.25	each
2862E	Frame space bracket, for inside rear cross member, right.	1909-13	33.25	each
2863	Body bracket that mounts on frame, 4 per car.	1909-27	24.50	each
2863U	Body bracket that mounts on frame, USED.	1909-27	16.00	each
2863RIV	Body bracket to frame rivets. 8 piece set	1909-27	3.00	set

BODY BLOCK SETS and BRACKETS

3600A	Touring body block set.	1926-27	41.95	set
3600B	Coupe and Roadster body block set.	1926-27	53.95	set
3600C	Tudor body block set.	1926-27	58.95	set
3601T	Body bracket, front, 2 per car 1911 torpedo.	1911	34.95	each
3601A	Body bracket, 6 per car.	1909-16	27.50	each
3601B	Body bracket, 6 per car.	1917-25	27.50	each
3601C	Rear frame to body brackets, pair.	1911-13	49.95	pair
3601D	Front body mounting bracket, Driver's side	1921-25	31.95	each
3601E	Front body mounting bracket, Passenger's side	1921-25	31.95	each
3602E-FS	Body bracket to frame bolt and nut set, 12 piece.	1909-13	3.95	set
3602S	Body bracket to frame bolt and nut set, 12 piece.	1913-25	3.95	set
3603BS	Body bracket to wood sill mounting bolt.	1909-12	.85	each

FRAME TO BODY SHIMS

Body to frame shims. These adjust body on frame so doors open and close properly. Use between frame and body mounting brackets. Package of 10. 1909-27 6.25 pkg





FUEL-ADD



POR-MR



POR-MCGAL

POR-MC



















3602E-FS 3602S

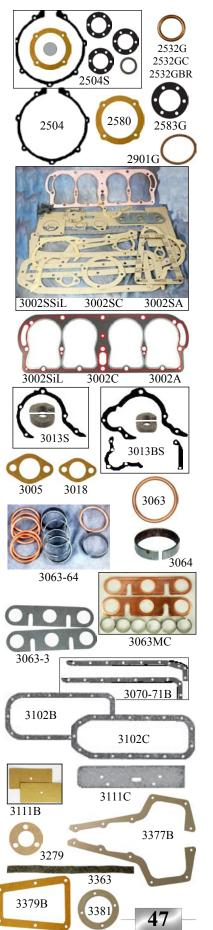






GASKETS

2504	Rear axle case paper gasket	1913-27	1.35	each
2504S	Rear end gasket set, 7 piece set.	1913-27	2.95	each
2532GBR	Oil drain plug gasket. Solid brass as original.	1909-27	1.25	each
2532GC	Copper differential housing oil plug gasket.	1909-27	.65	each
2532G	Differential housing oil plug gasket.	1909-27	.20	each
2580	U-joint gasket, one per car	1909-27	.95	each
2583G	Roller bearing housing gasket	1911-27	.50	each
2901G	Gas cap gasket.	1909-27	.40	each
3002SiL	Premium Head gasket, Steel/Silicone. A solid steel core insid	e heavy-duty	high de	ensity
	gasket material coated with silicone and high temperature	silicone sleev	es arou	nd all
	water passages. Install with NO additional sealants. (Wil	l not work w	rith "Z"	high
	compression heads part#3001H-14 or 3001HCH)	1909-27	24.95	
3002SSiL	Gasket set with Premium Steel/Silicone Head Gasket, see 30			
	gaskets for motor, transmission, pan, and manifold, 30 piece		45.50	set
3002C	Copper head gasket	1909-27	27.95	
3002SC	Gasket set with copper head gasket, includes all gaskets for			_
20024	and manifold, 30 piece	1909-27	45.95	set
3002A	Steel asbestos head gasket	1909-27	22.50	
3002SA	Gasket set as above but has a steel asbestos head gasket	1909-27	41.50	set
3002NH	Gasket set as above but without head gasket	1909-27	19.95	set
3005	Cylinder outlet connection gasket	1909-27		each
3013S	Timing cover (cylinder cover) gasket set, 3 piece.	1909-18	2.95	set
3013BS	Timing cover (cylinder cover) gasket set, 5 piece.	1919-27	2.95	set
3018	Cylinder water lower inlet gasket.	1909-27		each
3063MC	Manifold copper clad gasket set, 3 in 1 style. 8 piece set. Thi			
	set into the exhaust and manifold ports for excellent qualities recommended because it is easier to install than the original			
	hold the manifold in place to help prevent the manifold i			
	stantly being heated and cooled. This can be used on strain			
	folds.	1909-27	16.75	set
3063-64	Manifold gasket set, original type with gland rings. The g			
	engine block ports holding them in place to help prevent			
	ing as it is constantly being heated and cooled. Will only	work with s 1909-27	traight i 7.50	
2062.2	folds.			set
3063-3	Manifold gasket set, 3 in 1 type. Made from a stamped, flat a ommended for use with bent manifolds because the glands			
	kets will not allow a bent manifold to line up properly.			
3063	Manifold gasket copper ring only, set of 6	1909-27	3.75	set
3064	Manifold gasket gland ring only	1909-27		each
3070-71B	Crankcase to cylinder gaskets, 2 piece set.	1909-27	2.50	pair
3080BC	Copper drain plug gasket.	1909-27		each
3080B	Crankcase drain plug gasket.	1909-27		each
3102B	Crankcase lower cover gasket.	1912-24	3.25	
3102C	Crankcase lower cover gasket.	1924-27		each
3111B	Cylinder valve cover gasket, 2 piece.	1912-21	1.75	pair
3111C	Cylinder valve cover gasket, 2 piece.	1921-27		each
3279	Magneto post gasket.	1909-25		each
3363	Transmission cover front felt gasket.	1909-23		each
3377B	Transmission cover gasket, 2 piece.	1909-27		pair each
3379B	Transmission cover door gasket.	1911-27		_
3381	Starter drive cover gasket.	1919-27	.30	each



3416GS	Band changing gasket set, 9 piece set.	1909-27	5.95 each
3927	Radiator cap gasket.	1909-27	.30 each
3981	Fan pulley gasket.	1920-27	.35 each
5004C	Coil box cover gasket.	1926-27	1.95 each
5056	Starter mounting gasket, fits all cars.	1919-27	.85 each
5057	Generator mounting gasket, fits all cars.	1919-27	.65 each



FELTS

2500FS	Complete felt set, for motor and chassis, 15 piece.	1909-27	9.75	set
2510B	Axle housing cap felt washer, 2 per car.	1909-27	.65	each
2511F	Axle heavy inner felt, 1" thick felt seal, push into ho	using behind th	e outer	roll-
	er bearing. Up to 3 needed per side. This was an ac	cessory item that	at sold i	n the
	1920's and can be very difficult to install (we recomme	end part# 2511A	S for a l	better
	seal).	1909-27	1.50	each
2809	Front or rear hub felt washer, only.	1909-27	.70	each
2841	Front dust cap assembly, original felt style, fits inside fron	t hub, keeps dir	t out of	bear-
	ings.	1909-27	12.95	each
2913	Gas feed pipe felt, used as packing to prevent leaks with	n part# 2910 pa	ck nut.	2 per
	car.	1909-27	.65	each
3012	Crankshaft front seal, original felt style, 2 piece.	1909-27	.1.20	pair
3177	Timer felt, may require thickness to be cut down to prevent	timer shield fro	m rubbii	ng on
	timer brush. (NOTE: It is recommended that you install	a modern timer	oil seal	, part
	#3177OS. Using the original felt and brass shield can	be a source of	trouble	when
	they become worn or damaged).	1912-27	.50	each
3363	Transmission cover front felt gasket.	1909-27	.80	each
3544	Steering bracket felt washer.	1909-27	.50	each
3654	Firewall to body felt gasket.	1918-25	4.95	each
3983	Fan shaft felt washer.	1920-27	.40	each
5128	Generator small bearing felt washer.	1919-27	.35	each







3363

ENGINE STAND

Holds your Model T engine while it is out of your car.

T-ESS-DLX Engine stand, deluxe. Has steel casters for maneuverability. Welded steel frame which can be folded for storage. (Note: shipped assembled) 1909-27 165.95 each

T-ESADPT Engine Adapter Plate. Allows you to mount your engine block to any modern engine work stand. The engine block can easily be rotated for ease of assembly or disassembly. Mounting hardware included. 1909-27 56.95 each

Engine stand adapter. Specifically made to work with modern engine stands. This adapter will work on model T's as well as model A's. The unique design allows you access to the center main bolts when rebuilding the engine. It attaches to the water inlet bolt holes on the side of the block and the bottom attaches to two of the oil pan bolt holes in the block. Has a round shank that is 2-3/8" diameter, that fits into your standard engine stand. Powder coated black. USA

1909-27 125.00 each



ENGINE LIFT EYES, 1909-27

Threads into spark plug hole. Used to lift motor from car.

T-LFT-STD Engine hoist ring, Standard spark plug hole. 1909-27 8.95



T-LFT-STD

Order Online www.modeltford.com

6005-ADP

Order Phone 9-5:30 EST 800-T-PARTS-1 (800-872-7871)

ENGINE REPAIR AND RESTORATION BOOK

The Ford Engine, Repairing and restoring the Model T Ford, 54 pages, many RM3 photos and illustrations. Prepared by the Model T Ford Club of Ameri-1909-27 12.00 each ca.

VACUUM DIAGNOSTIC GAUGE for MODEL T

Helps diagnose many of your Model T's performance issues without having to rely on trial and error guesswork! It will help you find the cause of such problems as why you car runs erratically, won't idle, low compression and more.

This tool allows you to diagnosis: worn intake valve guides, burned valves, sticking valve(s), clogged or restricted exhaust, intake manifold leak, late valve timing, worn, leaking or bad rings and several other engine related problems. The kit includes the gauge and everything needed for installation. It also includes a diagnostic chart.

It fits between the carburetor and intake manifold. Simply loosen the bolts without actually removing the carburetor and slide it in place. Nothing needs to be removed, replaced or modified. It can be used temporarily or left in place as a diagnostic tool.

It allows you to perform maintenance and repairs based on what your car actually needs and not what you guess it needs.

T-VAC Vacuum Diagnostic Gauge for Model T. 67.50 kit

The Ford Engine

ng and Restor Model T Ford

RM3

3002SC 3002SSIL 3002SA



3002SiL 3002C 3002A



3002OH4



3002OH8C



GASK-SEAL





49

HEAD GASKETS and ENGINE GASKET SETS

NOTE: the manifold gaskets that are included in the following sets are the 3-in-1 two piece style, Part# 3063-3

3002SIL	Premium Head gasket, Steel/Silicone. This head gasket has heavy-duty high density gasket material coated with sili silicone sleeves around all water passages. Install with Nonot work with "Z" high compression heads part# 3001H-1	cone and hig O additional s	h tempei sealants.	rature (Will
3002SSiL	Gasket set with Premium Steel/Silicone Head Gasket, (se 3002SiL). Includes all gaskets for motor, transmissio piece	1		
3002SC	Motor and transmission gasket set with copper clad hear cludes all gaskets for motor, transmission, pan, set.	C		*
3002C	Copper head gasket only, Copper clad with copper fire rings, ern head gasket material.	grey filler ma 1909-27	de from 27.95	
3002SA	Gasket set as above, with steel head gasket.	1909-27	41.50	set
3002A	Steel head gasket only.	1909-27	22.50	each
3002NH	Gasket set as above, without head gasket.	1909-27	19.95	set
3002OH4	Overhead head gasket, fits Rajo 4 valve head.	1909-27	165.00	each
3002OH8C	Overhead head gasket, fits Rajo, Frontenac, and any 8 val-	ve overhead s	set-up, co	opper
	clad.	1909-27	59.95	each

GASKET SEALER

GASK-SEAL Gasket sealer, use to replace any gaskets including felt and other cut gaskets, forms a leak proof seal. Resists oil, grease, water, antifreeze, and transmission fluid. More flexible than conventional gaskets. It is also a hi-temp sealant and can be used on manifolds, mufflers and exhaust pipes. 3 ounce tube. 1909-27 9.75 each Silicone sealant, used on gaskets to end engine oil leaks. 3 oz. 1909-27 7.75 each S-SEAL

MOTOR NUT SET

3000NS Motor and transmission castle nut set, 36 piece set. Mounts oil pan to the engine and transmission. 1909-27

Used and NOS Parts Call for Availability



Technical Support 978-939-5500

HEADS

Note: Low heads are 2" tall and high heads are 2.5" tall, from the head gasket surface to under the head of the head bolt. LIMITED AVAILABILITY

3001U Cylinder head, USED, high style, but can be used on any year engine, ford script, (original on 1918-25), glass bead blasted. 1918-25 99.00 each

3001BU Cylinder head, USED, high style, no script as original for these years, glass beaded blasted. 1926-27 99.00 each

HIGH COMPRESSION HEADS

3001HP-14 High Compression Aluminum Head, 8-1. Modeled after the proven old Sherman Head style combustion chamber which had a compression ratio of 8 to 1. This is a "High" style head for use with 1918-1927 T's. U.S.A.

- Increases your horsepower, more power to go up hills.
- Casting is made from 356 Aluminum and specially heat-treated.
- Holds approximately one quart of extra water for cooling.
- Requires no modifications to your engine, just remove your old head and bolt this on. Uses standard head gasket.
- This head is built to be used only with standard pistons,
- Outside is similar to the original Model T heads, Has no Ford Script like 1926-1927 heads. Only weights 12-1/2 pounds

3001HP	High Compression Aluminum Head,	8-1,	Sherr	nan style	e,uses
	standard spark plugs	1918	3-27	400.00	each
3001HP-14	High Compression Aluminum Head,	8-1,	Sherr	nan styl	e,uses

14MM spark plugs for a better heat range for the higher compression. 1918-27 400.00 each

3001HCH High Compression Aluminum Head, High Style. Head has complete original appearance when installed. "Z" style combustion chamber. 6 to 1 compression ratio, extra water capacity, adds approximately 7 HP, use only with stock pistons and stock T spark plugs. This head cannot be used with high compression pistons. No modifications to your engine are required. Uses standard Model T head gasket.

1918-27 375.00 each

3001H-14 Aluminum high compression head, same as above high style head, but for use with 14mm modern style spark plugs. 1918-27 375.00 each

3001MBH Bolt & washer set: for installation of any high style aluminum head. Part# 3001HCH and 3001H-14. 1909-27 17.50 set

3001MBL Bolt & washer set: for installation of any LOW style aluminum head, The low style head is no longer available. 1909-27 15.95 set

3001W Special washers only for use with original head bolts on above high compression heads. 1909-27 5.60 set

3001AHS Aluminum Head Saver. This is recommended to be installed in coolant system, this sacrificial anode will dissolve instead of your aluminum head.


1909-27 8.50 each


HEAD BOLTS 3001AHS


3003	Low cylinder head bolt, original size and shape. Heat treated the head to the end of the bolt.	d bolt, 2-3/4" 1909-17		under each
3003S	Low cylinder head bolt, set of 15 bolts.	1909-17	11.95	set
3003B	High cylinder head bolt, original size and shape. Heat treate head to the end of the bolt.	d, 3-1/4" fro 1918-27	m unde 1.35	
	nead to the end of the bott.	1710-27	1.55	cacii
3003BS	High cylinder head bolt, set of 15 bolts.	1918-27	11.95	set
3003C	Nickel plated cylinder head bolt, domed head, heat treated, 3-	1/4". Original	for 192	26-27
	cars, but can used as an accessory on any high cylinder hea	id 1926-27	1.35	each
3003CS	Nickel plated cylinder head bolt, set of 15.	1926-27	18.50	set

SPARK PLUG & HEAD BOLT TOOLS

Spark plug & head bolt wrench, USED. 2335U 1909-27 20.00 each 3003T Head Bolt Removal Kit. Reproduction of a Stevens tool. Use to drill out broken head bolts using special drill guide. (Includes drill and drill 50 1909-27 guide) 24.95 kit













ACCESSORY THERMOSTAT

Mounts between the head and water outlet connection, no modifications required. Not visible after installation. Thermostats include gasket.

A-TH60	160° Thermostat, for cars without water pump.	1909-27	7.50 each
A-TH80	180° Thermostat, for cars with water pump.	1909-27	7.50 each
A-THGAS	K Gasket only for use with thermostat.	1909-27	1.95 each

WATER OUTLET CONNECTIONS

3004	Cylinder head water outlet, for use with a brass radiator, a Connects radiator hose to cylinder head at top of the engin	* *	tion, cast 22.95	
3004B	Cylinder head water upper outlet connection, reproduction	1917-25	23.95	each
3004BNOS	Cylinder head water upper outlet connection, NOS,		-	
	Stock.	1917-25	35.00	each
3004BU	Cylinder head water upper outlet connection, USED	1917-25	16.00	each
3004E	Cylinder head water upper outlet connection with fan brac	cket. This asso	embly is	com-
	plete with the outlet, the eccentric, and the eccentric plate	e which allow	s you to a	djust
	your fan belt. The Eccentric Plate is laser cut steel. The	castings are b	ronze and	l will
	never rust out like the originals. Excellent quality.	1926-27	104.00	
3005	Cylinder upper outlet connection gasket.	1909-27	.30	each
3008E	Cylinder upper outlet connection bolts, special thick head bo	olts. 1909-13	14.75	pair
3008	Cylinder upper outlet connection bolts.	1914-27	.75	pair
3008-3112I	Domed head engine bolt set for august 1926 to end of p	roduction in	1927. 13]	piece
	set which includes; 2 water inlet bolts, 2 water outlet	bolts, 2 front	motor m	ount
	bolts, 1 Generator bracket mounting bolt, 4 Manifold Mo	ounting bolts,	2 Valve C	Cover
	Bolts. Originally these were nickel plated steel bolts but	are now offer	ed in stai	nless
	steel.	1926-27	49.95	set
3008D	Domed head cylinder upper outlet connection bolt. Stainle	ess steel. Used	from A	ugust
	1926-1927	1926-27	7.90	pair

FRONT SEALS and TIMING GEAR COVERS

3009	Timing gear cover, used with 2- piece timer only, cast iron	1909-11	345.95	each
3009CU	Timing gear cover, USED, bead blasted.	1919-25	26.00	each
3009DU	Timing gear cover, USED, bead blasted.	1926-27	26.00	each
3009BS	Timing gear cover bolt set. For cars with NO generator	1912-21	8.95	set
3009CS	Timing gear cover bolt set. For cars with generator	1919-21	9.95	set
3012	Crankshaft front seal, original felt style, 2 piece.	1909-27	1.20	pair
3012RE	Crankshaft front seal, ROPE STYLE. This is a narrower rope			
	switched to this style seal in 1928 for a better seal than the			
	lows easy installation	1909-13	8.75	each
3012R	Crankshaft front seal, ROPE STYLE, Better seal than the fe	,	d switch	ed to
	this style seal in 1928. Two piece set allows easy installation	ı. 1913-27	3.25	pair
3012M	Crankshaft front seal, modern neoprene style, requires remova			
	ley and crankshaft to install.	1909-27		each
3012SL	Crankshaft Front Seal Repair Sleeve. Thin sleeve that slides or			
	(under where the front seal rides) to give a smooth surface			
	prevent oil leaks. Presses on and held in place with lock-tig			-
	tubing to press in place.	1909-27	41.95	
3013S	Timing cover (cylinder cover) gasket set, 3 piece for engines w			
	part# 3012 (2 piece) and 3013.	1909-18	2.95	set
3013BS	Timing cover gasket set, 5 piece set for engines with generate			
	piece), 3013B, 3013C, and 3017C.	1919-27	2.95	set
3013	Timing cover gasket, for engines without generators	1909-18	1.25	each
3013B	Timing cover gasket, for engines with generator.	1919-27	1.25	each
3013C	Timing cover, half cover gasket. Goes between the front tim	ning cover a	nd the ti	iming
	gear side cover.	1919-27	.75	each
3017C	Timing gear side cover gasket. The gasket that goes between t	he front tim	ing side	cover
	and the block.	1919-27		each



WATER INLET and TIMING SIDE COVER

577	Water Pump Inlet Connection Assembly, Goes between the racter pump on first 2500 Model T's. Rough casting, undrilled		e origina 120.00	
3015NOS	Cylinder water lower inlet connection, NOS, NEW OLD STO	CK, NEVER	USED	origi-
NEW	nal Ford stock. Bolts to side of engine. Cast iron, bead blasted	1 1909-27	39.95	each
3015	Cylinder water lower inlet connection	1909-27	28.95	each
3015U	Cylinder water lower inlet connection, USED, cast iron.	1909-27	20.00	each
3016E	Cylinder inlet connection bolts, special thick head bolts.	1909-13	13.25	pair
3016	Cylinder water inlet connection bolts.	1914-27	.85	pair
3016D	Domed head cylinder inlet bolt. Stainless steel. Used from Aug	ust 1926-27	7.90	pair
3017C	Timing gear side cover gasket, the gasket that goes between the	ne front timi	ng side	cover
	and the block.	1919-27	.60	each
3017U	Timing gear side cover, USED, bead blasted. This is the side	cover where	the gene	erator
	is mounted.	1919-27	28.95	each
3018	Cylinder water inlet gasket.	1909-27	.35	each

FREEZE PLUGS

3019	Freeze plugs, square drive hole, set of 3.	1909-13	3.75	set
3019BR	Freeze plugs, solid brass, set of 3.	1914-27	2.95	set
3019B	Freeze plugs for water jacket, 3 holes by the exhaust and	intake ports on	the eng	gine.
	Cadmium plated steel, set of 3.	1914-27	1.25	set

PISTON BUSHINGS

3022-1/2	Piston pin bushing, .934 outside diameter, set of 8.	1909-23	14.95	set
3022C	Piston pin bushing, .872 outside diameter, set of 8.	1923-27	19.95	set

PISTON POSITION SENSING KIT

3021SK Piston Position Sensing Kit. A neat, inexpensive tool used to find top dead center for ignition timing and for bending timer rods.. 1909-27

3021SKLED Ignition timing indicator with LED. Makes finding TDC (top dead center) simple when adjusting your timing and bending your rods. Calibrated scale in 360 degrees. LED indicates when the timer is firing. 1909-27 86.75 each

RING COMPRESSOR TOOL

3023X Ring compressor tool 1909-27 15.75 each

ALUMINUM PISTONS and RINGS

Lang's Tech Tip: When installing aluminum pistons the slot faces away from the camshaft.

Aluminum pistons, same style as original cast iron pistons, however the lighter weight reduces wear and tear on your engine. Complete with wrist pins. Sold in sets of four, fits all Model T engines from 1909-27.

Piston rings for these original style aluminum pistons. These rings have a one piece ring for easy installation. They are for pistons a with 1/8" ring groove. (Will not work with high compression pistons or pistons for use with Model A style connecting rods)

PISTONS

3021STD	Pistons, standard size	78.95 set
3021.020	Pistons, .020 oversize	78.95 set
3021.030	Pistons, .030 oversize	78.95 set
3021.040	Pistons, .040 oversize	78.95 set
3021.060	Pistons, .060 oversize	78.95 set

GRANT BRAND RINGS

3023ASTD	Grant rings, standard size	49.95 set
3023A.020	Grant rings, .020 oversize	49.95 set
3023A.030	Grant rings, .030 oversize	49.95 set
3023A.040	Grant rings, .040 oversize	49.95 set
3023A.060	Grant rings, .060 oversize	49.95 set
3023A.080	Grant rings, .080 oversize	49.95 set









3021SKLED

3021SK

HASTINGS BRAND RINGS

3023AHSTD	Hastings rings, standard size	72.95 set
3023AH.020	Hastings rings, .020 oversize	72.95 set
3023AH.030	Hastings rings, .030 oversize	72.95 set
3023AH.040	Hastings rings, .040 oversize	72.95 set
3023AH.060	Hastings rings, .060 oversize	72.95 set
3023AH.080	Hastings rings, .080 oversize	72.95 set



3023HCSTD









HIGH COMPRESSION PISTONS and RINGS

High compression aluminum pistons, complete with wrist pins. These pistons will increase the power and pickup of any Model T engine. The lighter weight not only increases power, it will also save wear and tear on your engine. Available in standard, .020, .030, .040, .060, and .080 oversize. These pistons can not be used with accessory high compression aluminum heads. Fit all engines from 1909-27. NOTE: High compression pistons require special rings.

High compression piston rings, for use only with high compression pistons with 5/64" compression rings and 3/16" oil rings.

High Compression Pistons

ingii Ct			
3021HCSTD	High compression pistons, standard	145.75	set
3021HC.020	High compression pistons, .020 o.s.	145.75	set
3021HC.030	High compression pistons, .030 o.s.	145.75	set
3021HC.040	High compression pistons, .040 o.s.	145.75	set
3021HC.060	High compression pistons, .060 o.s.	145.75	set
3021HC.080	High compression pistons, .080 o.s.	145.75	set

Rings for High Compression Pistons Only

tangs for fright Compression ristons Only					
3023HCSTD	Rings, standard	39.95 set			
3023HC.020	Rings, .020 o.s.	39.95 set			
3023HC.030	Rings, .030 o.s.	39.95 set			
3023HC.040	Rings, .040 o.s.	39.95 set			
3023HC.060	Rings, .060 o.s.	39.95 set			
3023HC.080	Rings, .080 o.s.	39.95 set			

RINGS for CAST IRON PISTONS

Rings for original **CAST IRON PISTONS ONLY**, one piece oil ring for easy installation. For pistons with 1/4" ring groove.

3023CSTD	Rings, standard size.	49.95 set	3023C.030	Rings, .030 oversize.	49.95	set
3023C.010	Rings, .010 oversize.	49.95 set	3023C.040	Rings, .040 oversize.	49.95	set
3023C.020	Rings, .020 oversize.	49.95 set	3023C.060	Rings, .060 oversize.	49.95	set

CONNECTING RODS, X-ed

Connecting rods, rebabbitted, These rods are X'ed (grooved) for better lubrication. For best lubrication use with 3024OD oil dip set. (One hole needs to be drilled in the cap to use the oil dip set.). Fit all engines from 1909-27.

NOTE: A rebuildable exchange rod core required for all connecting rods or a \$25.00 refundable core charge will be added. Rods must be the light weight style and complete with matched cap. Charges will be refunded for cores received within 90 days. Do not send your connecting rod wrist pin bolts. We pay \$10.00 for additional good cores.

3024RXSTD	Connecting rod, X'ed, standard.	1909-27	55.00 each
3024RX.010	Connecting rod, X'ed, .010 oversize.	1909-27	55.00 each
3024RX.020	Connecting rod, X'ed, .020 oversize.	1909-27	55.00 each
3024RX.030	Connecting rod, X'ed, .030 oversize.	1909-27	55.00 each

CONNECTING RODS, NON X'ed

Connecting rod, NOT X'ed, Set of 4 are matched by weight Rebabbitted and machined as original. (NOT X'ed) For best lubrication use with 3024OD oil dip set. (One hole needs to be drilled in the cap to use the oil dip set.

NOTE: A rebuildable exchange rod core required for all connecting rods or a \$25.00 refundable core charge will be added. Rods must be the light weight style and complete with matched cap. Charges will be refunded for cores received within 90 days. Do not send your connecting rod wrist pin bolts. We pay \$10.00 for additional good cores.

3024RNST	D Connecting rods, NOT X'ed standard.	1909-27	68.95 each
3024RN.01	0 Connecting rods, NOT X'ed .010 oversize.	1909-27	68.95 each
3024RN.02	Connecting rods, NOT X'ed .020 oversize.	1909-27	68.95 each
3024RN.03	O Connecting rods, NOT X'ed .030 oversize.	1909-27	68.95 each
3024OD	Connecting rod oil dips, improves oil lubrication b	y forcing	oil into rod
	caps.	1909-27	12.75 set
3025S	Connecting rod cap bolt and nut set. Holds the cap to the rod oil dippers. Check clearance of bolt to camshaft, these can ing heavy early style rods. 16 piece set.		
3025	Connecting rod bolt and nut, 1 bolt and nut only.	1909-27	9.25 each
3027	Connecting rod shim set, 8 piece set, shims are the laminated fitting.	style that ca 1909-27	in be peeled for 6.45 set
3029	Wrist pin bolt. (Connecting rod clamp screw). Holds rod to thick head bolt with a hole. Requires 1 per rod.	wrist pin in 1909-27	n piston. Has a 2.50 each













SCAT COUNTERBALANCED CRANKSHAFT, Standard

Made of forged 4340 steel for grain flow direction which provides added strength and allows the crank to withstand higher torsional twist. Fully counterbalanced which cancels out much of the engine vibration and dampens the rest. Machined and heat treated.

This crank has the original 4" stroke with 1.2485" main journals and will bolt into your engine using the same pistons, rings, standard size connecting rods and standard size crankshaft main bearings as any Model T. U.S.A.

3030CB SCAT Crankshaft, NOT drilled. For use with 3024RXSTD or 3024RN-STD. 1909-27 1385.00 each

3030CBD SCAT Crankshaft, counter balanced. Standard stroke. This is drilled for pressurized oil. Requires an oil pump and internal piping to be added to the car. For use with 3024RNSTD rods. The adapter, Part #VWS1, will allow you to use a VW oil pump being driven off the end of the cam shaft. 1909-27 1625.00 each



SCAT STROKER COUNTERBALANCED CRANK, Increased Power

Must be used with H-beam connecting rods or stock Model A rods, and heavy-duty crankshaft main bearing caps. The pistons have to be the style made to be used with these rods and are listed in "SPEED EQUIPMENT" on page 181. Also requires an added spacer or deep sump oil pan to allow clearance by the oil pan inspection cover.

Increases the horse power of each stroke of the engine by increasing the length of stroke to 4.25" with 1.4985" rod journals and 1.590" main journals. Made of forged 4340 steel for grain flow direction which provides added strength and allows the crank to withstand higher torsional twist. Fully counterbalanced which cancels out much of the engine vibration and dampens the rest. Machined and heat treated, U.S.A.

3030CBA SCAT Stroker Crankshaft, fully counter balanced. Increased stroke. NOT drilled 1909-27 1385.00 each

3030CBDA SCAT Stroker Crankshaft, fully counter balanced. Increased stroke length. This is drilled for pressurized oil. Requires an oil pump and internal piping to be added to the car. The adapter, Part #VWS1, will allow you to use a VW oil pump being driven off the end of the cam shaft.

1909-27 1625.00 each



AT-1

HEAVY DUTY MAIN BEARING CAPS

AT-1 Main bearing caps, manganese bronze use with Model A cranks and Scat Stroker cranks. set of 3. These are rough castings and need to be machined to the correct size for your engine.

1909-27 179.95 set

3031S-1-1/2 Heavy duty main bearing caps, set of 3. No cores required. You need to babbitt these caps when you do the block, to match the size of your new crankshaft. (NOTE:

These are not for use with SCAT crankshafts)

1909-27

225.00 each
3031SBS

Bolt set for heavy main bearing caps.

1909-27

99.95 set



30318-1-1/2



3031SBS

OIL PAN SPACER

Oil pan spacer for 4 dip oil pans. For use with a Scat Stroker or Model A crankshaft., Bolts between the oil pan inspection cover and the oil pan. Provides added clearance so the crank will not hit the inspection cover. Made of 5/8" thick, cast aluminum. Heat treated. NOTE: This is for use only with the later engines with a 4 dip pan.

1924-27

82.95

each

CONNECTING RODS FOR USE WITH SCAT or MODEL A CRANK

3024CBDA Connection rods All new, H-Beam style. For use with Crank #3030CBDA. These improved style rods have a H-Beam design and provide the strongest design with the lightest weight. They are made of 100% machined and heat treated forged 4340 steel. Includes an improved design modern insert bearing which can be easily replaced. Made in U.S.A. Set of 4. (For use with Scat Stroker or Model A crankshaft.) Can be easily modifed for use with oil dippers.

1909-27 475.00 set

3024ASTD Connecting rods, standard size Model A style, rebabbitted. Sold exchange only. NOTE:

A rebuildable exchange rod core with matched cap required or a \$30.00 refundable core charge will be added. Charges will be refunded for cores received within 90 days. Do not send your connecting rod wrist pin bolts.

1909-27 56.95 each



See More "SPEED EQUIPMENT" on page 181



Order Phone 9-5:30 EST 800-T-PARTS-1 (800-872-7871)



Order Online www.modeltford.com

3024ASTD

BEARING TOOLS and BABBITT

3024BT	Rod bearing babbitt mold. Allows you to pour your own babbitt	t.1909-27	89.95 each
3024BJ	Rod boring jig.	1909-27	124.95 each
3031BT	Main bearing babbitt mold allows you to pour your own babbitt	1909-27	89.95 each
3030T	Main bearing and connecting rod scraping tool, same	tool as	used in the
	20's for fitting bearings to the crankshaft. Hollow	ground	with triangle
	blade.	1909-27	15.50 each
KRW-BBT	Babbitt pouring blocks, set of 6. Place on engine block and use pouring babbitt. Reproduction of an original KRW tool.	as a funne 1909-27	l when you are 149.95 set
R-BAB	Babbitt for Model T engines, "Power Nickel" babbitt, very clo	se to Ford	's original reci-
	pe. 2 lb. ingot, 2 needed for one engine.	1909-27	45.95 each
R-PLG3	Flexigauge, range .001003, takes the guess work out of meas	suring rod	and main bear-
	ing clearance	1909-27	3.50 each
R-PLG6	Flexigauge, range .002006	1909-27	3.50 each
R-PLG9	Flexigauge, range .004009	1909-27	6.50 each
R-PTX	Permatex Prussian blue, marking dye for detecting high spo	ts when fi	tting babbitted
	bearings.	1909-27	5.85 each
TIMESAV-	-Y Lapping Compound, "Time Saver" Brand, Yellow #100 Ve	ryfine FO	R SOFT MET-
	ALS. Recommended for fitting babbitt bearings, brass sho	ıt off valv	es, and bronze
	bearings, powdered form to be mixed with oil. Guarantee	d not to in	mbed, 3 ounce
	can.	1909-27	10.50 each

COUNTER WEIGHTS

3030CW Crankshaft Counter Weights, bolts on to stock diamond web crankshaft only. Mount between number 1 and 2 rod and between number 3 and 4 rods. Used to help engine run smoother. Crank and counter weights then must be balanced for proper use. This is a copy of an original accessory that was very popular in its day.1909-27 149.50 set


CRANKSHAFT SHIM

3030SHIM Crankshaft end play repair shim. Copy of an original accessory. This part bolts onto the front of the block and behind the crankshaft pulley and will help stop the crank from sliding back when the rear main thrust surface is worn. It will need to be machined to fit your engine. 1 per car 1909-27 19.95 each

CRANKSHAFT MAIN BEARINGS

NOTE: A rebuildable exchange core required for all main bearing caps or a \$20.00 core charge will be added. Core charge will be refunded for cores received within 90 days. All these crankshaft bearings fit 1909-27 Model T's. Front main bearings are 1-5/16" long. Center main bearings are 2-1/32" long. Rear main bearings are 3-5/32" long.

	. 8	. 0	
3031STD	Crankshaft rear main bearing cap, rebabbitted, standard	75.95	each
3031.003	Crankshaft rear main bearing cap, rebabbitted, .003 oversize	75.95	each
3031.005	Crankshaft rear main bearing cap, rebabbitted, .005 oversize	75.95	each
3031.010	Crankshaft rear main bearing cap, rebabbitted, .010 oversize	75.95	each
3031.020	Crankshaft rear main bearing cap, rebabbitted, .020 oversize	75.95	each
3032STD	Crankshaft front main bearing cap, rebabbitted, standard	67.00	each
3032.003	Crankshaft front main bearing cap, rebabbitted, .003 oversize	67.00	each
3032.005	Crankshaft front main bearing cap, rebabbitted, .005 oversize	67.00	each
3032.010	Crankshaft front main bearing cap, rebabbitted, .010 oversize	67.00	each
3032.020	Crankshaft front main bearing cap, rebabbitted, .020 oversize	67.00	each
3033STD	Crankshaft center main bearing cap, rebabbitted, standard	67.00	each
3033.003	Crankshaft center main bearing cap, rebabbitted .003 oversize	67.00	each
3033.005	Crankshaft center main bearing cap, rebabbitted .005 oversize	67.00	each
3033.010	Crankshaft center main bearing cap, rebabbitted .010 oversize	67.00	each
3033.020	Crankshaft center main bearing cap, rebabbitted .020 oversize	67.00	each
3039S	Crankshaft main bearing shim set, 6 piece set., Laminated type that can be	peeled fo	or fit-
	ting. 6 piece set for front, center and rear main bearings. 1909-27	6.75	set





TIMESAV-Y

R-PLG3







CRANKSHAFT PULLEY PIN

Crankshaft pulley pins hold the lower pulley on the crankshaft and the starting crank ratchet grabs onto the pin while hand cranking the car.

3040	Crankshaft starting pin, For 3"" pulley.	1909-16	.75 each
3040B	Crankshaft starting pin, For 3-1/2" pulley.	1917-27	.95 each



3040B

CAMSHAFTS, NEW REPRODUCTION

3041N STIPE camshaft for Model T. Standard lift and duration, (stock grind .250). New Improved Cam, replace your worn out camshaft with the original size. As the original camshaft wears it looses power, this brings you back to original Model T condition when new. Restores power and quiets the engine. Easy set-up. Uses stock lifters. No core required. Set valve lash at .010. (NOTE: Original size for 1924-27 but can be used on 1909-23 engines by using the later size front cam bearing, Part#3042STD)

3041NP STIPE High Performance Camshaft for Model T, 280 Improved lift and duration. For country driving this is an intermediate grind between the stock and laurel-roof cams. Has a higher lift and duration which gives the lower torque for hill climbing and better mid-range acceleration. Also gives you a quieter engine with easy set-up. No core required. Uses stock lifters. Set valve lash at .010. (NOTE: Original size for 1924-27 but can be used on 1909-23 engines by using the later size front cam bearing, Part#3042STD)

3041NXP STIPE High Performance Camshaft for Model T, 290 Super lift and duration. Gives the engine more high end torque giving more speed, BUT, less low end torque providing less power going up hills. Also gives you a quieter engine with easy set-up. Uses stock lifters. Set valve lash at .010. (NOTE: Original size for 1924-27 but can be used on 1909-23 engines by using the later size front cam bearing, Part#3042STD)

1909-27 399.95 each











CAMSHAFT NOISE ELIMINATION KIT

3042TK Camshaft thrust washer kit, helps eliminate noise. Necessary when installing a reground cam in an engine. The thrust surface on the cam is removed when it is reground. This kit will keep the first lobe of the cam from dropping into the slot on the front cam bearing which will cause noise and damage to the cam. 1912-24 33.95 kit

CAMSHAFT BEARINGS, (No cores required)

ALL NEW construction, cast iron housing, new babbitt. Available in standard and .003 oversize for worn cams. No need for the hassle of sending in exchange cores.

NOTE: If all the lobes of your camshaft are the same width, you have the 1909-24 style camshaft. If the number one lobe of your cam is longer than the other lobes you have a 1924-27 style camshaft.

V			
3042NSTD	Camshaft front bearing, standard.	1909-24	65.50 each
3042N	Camshaft front bearing, .003 oversize for worn journal.	1909-24	65.50 each
3042STD	Camshaft front bearing, standard.	1924-27	65.50 each
3042BN	Camshaft front bearing .003 oversize for worn journal.	1924-27	65.50 each
3043STD	Camshaft center bearing, standard.	1909-27	65.50 each
3043N	Camshaft center bearing, .003 oversize for worn journal.	1909-27	65.50 each
3044	Camshaft rear bearing, brass, 1" o.d., .750" i.d 1-1/2" long.	1909-27	5.25 each
3044T	Camshaft bearing and triple gear flange bushing driver, harden	ed.1911-27	14.50 each
3045	Camshaft bearing ring clip, holds the 2 halves of the cam bear	aring in place	e, (2 required
	per car).	1909-27	1.50 each
3046E	Early Camshaft bearing set screw with slotted head.	1909-13	3.50 each
3046	Camshaft bearing set screw, Holds bearing in place. 2 per ca	ır, used on b	oth front and
56	center bearings.	1914-27	2.95 each



3044T



TIMING GEARS

Lang's Tech Tip: Cars without generators originally used straight cut gears. You will need to replace both the small and the large gears with spiral style so the mesh will match properly.

3047NYL Large timing spiral gear, nylon. The is a quieter running gear with excellent vibration resistance. Gear is made of plastics that are used in modern transmissions and many other heavy duty industrial applications. Light weight. requires little lubrication. High impact resistant material, withstands extreme heat without distortion. 1909-27 62.95 each 7.5 Advanced timing, Large timing spiral gear, nylon. This gear advances your tim-3047NYLA ing to increase low end torque when at low RPMs. Comes with special cam gear nut. This is a quieter running gear with excellent vibration resistance. Gear is made of nylon plastics that are used in modern transmissions and many other heavy duty industrial applications. Light weight, requires little lubrication. High impact resistant material, withstands extreme heat without distortion. 1909-27 62.95 each Large timing spiral gear, Aluminum, excellent for T engines, especially cars with gen-3047BA erators that are used a lot. 1909-27 53.50 each 3047BA.005 Camshaft Aluminum, Large spiral cut timing gear, SIZE. If you are only replacing your large timing gear, you probably will need this oversize gear. It the gear lash between the gears is too great it will cause both gears to wear much faster. 1909-27 53.75 each 3047BAUN Camshaft Large spiral cup timing gear, Aluminum, .005 UNDER SIZE. If the main bearings are worn and the crankshaft is riding high, this will give a better mesh between the large and small timing gears than the standard size large 1909-27 59.95 each 3047BB Large timing spiral gear for camshaft, Bronze which runs quieter than the aluminum gear, excellent for all engines, a must for engines with overhead valves. 149.95 each 3048BO Small steel timing gear, heat treated, high quality hardened steel gear 46.50 each 16.95 each 3048B Small timing spiral gear for crankshaft. 3049 Camshaft gear dowel pin, holds the large timing gear in proper position on the camshaft. (2 required per car). 1909-27 1.00 each 3050B Camshaft gear lock nut, holds camshaft gear on camshaft. 1912-27 3.95 each 3050BT Socket tool for removing or installing nut, Part# camshaft gear lock 3050B. 1909-27 31.95 each 3051 Small timing gear key, holds the gear in place on the crankshaft 1909-27 .45 each



3052SS	Valve, stainless steel, standard size stem. (.312)	1909-27	7.95 each
3052SSB	Valve, stainless steel, 1/64 (.015) oversize stem. (.327)	1909-27	7.95 each
3052SSC	Valve, stainless steel, 1/32 (.030) oversize stem. (.342)	1909-27	7.95 each
3054S	Valve spring replacement 24 piece set, includes	springs,	seats and
	pins.	1909-27	11.95 set
3054	Valve spring.	1909-27	.65 each
3056	Valve spring seat (retainer), cupped style as o	riginal. H	olds spring
	place.	1909-27	.70 each
3057	Valve pin, hold valve spring seat in place on valve stem.	1909-27	.25 each

VALVE HEAD SEAT for WORN BLOCKS

3052VHS Valve head seat, heat treated and hardened steel. For blocks that are worn from years of grinding the valves in. Can be used with unleaded gas. Block has to be machined to install.

1909-27 2.75 each



Used and NOS Parts Call for Availability



Technical Support 978-939-5500

3057

3052VHS

57

3052BR

3052CR

3052SS 3052SSB 3052SSC

MODERN STYLE VALVES

Larger valve head diameter allows more fuel into combustion chamber giving you more power. Valve stems diameter is .030 oversize and requires a special valve seat, part #3056M. No need to modify head or gasket!

3052M	Valve, Modern style .030 oversize stem, 1.543" head diameter.	1909-27	8.95 each
3054	Valve spring. (Same spring as used for all valves)	1909-27	.65 each
3056M	Valve seat spring retainer for modern large head valves only,	Part# 3052N	1. Holds the
	spring onto the valve.	1909-27	2.95 each
3057M	Valve spring retainer split keeper, Locks the valve spring reta		lve. Sold as
	one pair for one valve. (Valve spring retainer is part# 3056M)1909-27	.75 pair
3052BRM	Valve reamer for modern valve #3052M only.	1909-27	45.95 each

VALVE TOOLS and LAPPING COMPOUND

3052KRW Valve timing gauge, NEW HANDS FREE DESIGN! At the valves according to piston height so that every amount of gas and opens the exhaust valve at the corresponding to the exhaust valve at the e	y cylinder takes the same ect time. For use with stock
cams.	1909-27 16.50 each
3052BR Reamer for installing 1/64 oversize stem. (.015 oversize) (.3	327 stem). For use with valve
part# 3052SSB	1909-27 45.95 each
3052CR Reamer for installing 1/32 oversize valve, (.030 oversize	() (.342 stem). For use with
valve part# 3052SSC	1909-27 45.95 each
Valve lapping tool, has suctions cups on both ends.	1909-27 7.95 each
TIMESAV-G Lapping Compound, "Time Saver" Brand, Green #333	Veryfine FOR HARD MET-
ALS. Recommended for lapping in valves and seats a	and hard cast iron and steel
parts, powdered form to be mixed with oil. Guarant	eed not to imbed, 3 ounce
can.	1906-27 10.50 each
3052VGC Valve grinding compound, for hard valves, Perr	natex Brand, 1.5 ounce
tube.	1906-27 4.95 each

PUSH RODS, (LIFTERS)

PUSH RODS - NON-ADJUSTABLE, 1909-27

Solid, original style. Valve stem needs to be ground for adjustment. 8 per car.

3058	Non-Adjustable push rod, standard, .437 stem.	7.95 each
3058B	Non-Adjustable push rod, 1/64 oversize (.015 oversize)452 stem.	7.95 each

ADJUSTABLE PUSH RODS, SELF-LOCKING SCREWS

Easiest to use! Allows you to adjust the push rods with ease. Requires only 2 wrenches to adjust. Use with all T's engines. This set has self-locking screws. 1909-27

3058CB	Adjustable push rod, standard, .437 stem.	1909-27	84.95	set
3058DB	Adjustable push rod, 1/64 oversize (.015), .452 stem.	1909-27	84.95	set
3058EB	Adjustable push rod, 1/32 oversize (.030), .467 stem.	1909-27	84.95	set

ADJUSTABLE PUSH RODS, 1909-27

These rods have screw lock nuts. 8 piece sets. Requires 3 wrenches to adjust, part# 3058-TOOL.

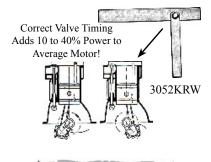
3058C	Adjustable push rod, standard, .437 stem.	56.95	set
3058D	Adjustable push rod, 1/64 oversize (.015), .452 stem.	56.95	set
3058E	Adjustable push rod, 1/32 oversize (.030), .467 stem.	56.95	set
3058MB	Bolt with nut for adjustable push rods (3058C, 3058D, 3058E).	1.10	each

WRENCH SET FOR ADJUSTABLE LIFTERS

3058-TOOL Wrench set for Adjustable lifters. This set of three thin wrenches is used for setting the adjustable lifters. It eliminates the need to grind down your own wrenches to make them fit the nuts. Works on all style adjustable lifters. 1909-27 19.95

Reamer for installing 1/32 oversize push rods, (.030 o.s.), .467 stem.









TIMESAV-G





3058ER

3058E

3058EB

PUSH ROD REAMERS - 1909-1927

3058ER

3058DR Reamer for installing 1/64 oversize push rods. (.015 o.s.), .452 stem. 3058DR

MANIFOLDS

Lang's Tech Tip: To check for a straight manifold, place a straight edge across the bottom edge of the 4 manifold holes. They should all be in alignment. If your manifold is warped (bent), the hole closest to the exhaust pack nut will be lower than the rest.

Complete Intake and Exhaust Replacement Kit.

3060KIT Complete Intake and Exhaust Replacement Kit. This replacement includes the items you need to completely replace both the intake and exhaust manifold on your Model

T. 1913-26 224.95 kit

The kit contains all new parts, including:

- (1) 3060B Exhaust Manifold
- (1) 3061 Exhaust Manifold Pack Nut, brass
- (1) 3062HV Intake Manifold, High Volume
- (1) 3063-64 Intake and Exhaust Manifold Gasket Set, original type with glands.
- (4) 3065 Manifold Clamps
- (4) 3066-6B Manifold Clamp Studs and Nuts.

*NOTE: If you do not own one, you also need to purchase a 3061W Exhaust Pack Nut Wrench separately.



EXHAUST MANIFOLD

3060B Exhaust manifold, USA, duplicate of original exhaust manifold 1909-27 83.95 each

NOTE: 1909-1912 used a slightly different style of manifold that looked similar to this from the outside. This manifold will work on the 1909-1912 engines but you will also have to use the 4037C exhaust pipe with it.

1927 originally used a Vaporizer manifold and carburetor, if your carburetor has been changed to a Holley NH 3060B is the correct manifold to be used with it.

3066MTG Manifold installation tool kit, makes aligning the intake and exhaust manifolds for installation trouble free. Use this tool kit to hold the manifolds in place while attaching the manifold clamps and then remove the kit. (Not for use with dual manifolds)

1909-27 31.95 kit

Exhaust pipe pack nut, brass. Slides over exhaust pipe and threads onto manifold. 1909-27 9.95 each

3061W Exhaust pack nut wrench, large cast wrench for installing or removing part# 3061. Duplicate of original. 1909-27 35.95 each

Exhaust pack nut lock clamp. Stops pack nut from loosening up. This accessory clamps around the exhaust pipe and holds the pack nut in place, stainless steel. Copy of a T era accessory.

1909-27

5.45 each

3061REPL Pack nut replacement kit. (Tail pipe to exhaust manifold mounting kit.) This accessory does away with brass exhaust nut part# 3061. For use with manifolds that have bad threads. Easy to install instructions.

1909-27 66.95 kit

INTAKE MANIFOLD

3062A Dog leg aluminum intake manifold. Exact duplicate of original style with curved shaped leg. 1909-11 138.95 each

3062B Aluminum intake manifold, original style. (Shaped like the 1911-1913 intake manifold but can be used on all cars) 1911-13 99.00 each

3062U Intake manifold, USED. Original style for 1911-27 but can be used on all engines except ones with vaporizer carburetor. 1913-27 15.00 each

High volume intake manifold. This new manifold allows for an increase of over 50% in the air flow intake. It works well with any style Model T carburetor to increase your engine's power. (This is the same style manifold that was originally used on 1911-1913 Model T's).

1909-27 99.00 each





Used and NOS Parts Call for Availability

3062HV

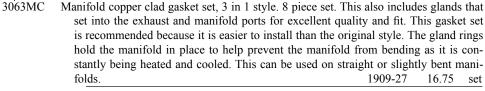


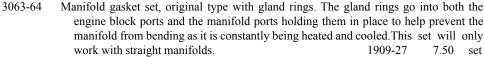
Technical Support 978-939-5500



MANIFOLD GASKETS

Lang's Tech Tip: To check for a straight manifold, place a straight edge across the bottom edge of the 4 manifold holes. They should all be in alignment. If your manifold is warped (bent), the hole closest to the exhaust pack nut will be lower than the rest.





Manifold gasket set, 3 in 1 type. Made from a stamped, flat asbestos like material. Rec-3063-3 ommended for manifolds that are already bent because the glands on the other styles of gaskets will not allow a bent manifold to line up properly. 1909-27 3063i Manifold copper ring only, for use with part# 3064. 1909-27 .65 each

3064 Manifold gasket gland ring only, for use with straight manifolds only. Can be used with part# 3063-3 or to replace one in the 3063-64. These are included in the 3063MC sets. .85 each

DUAL EXHAUST MANIFOLD

3060DE Dual exhaust manifold, copy of original accessory high volume cast iron exhaust manifold. Replace your old cast iron manifold for a significant increase in horse power and performance. 100% increase in volume. Special flange on the back for two ex-1909-27 328.95 each haust pipes. Requires custom exhaust system to be made.

3060DEG Dual Exhaust Manifold to Exhaust Pipe flange gasket, Dual, goes between the manifold and the plate that holds the tailpipes 1909-27

MODEL A MANIFOLD ADAPTER KIT

3060AT Model A Manifold Adapter Kit. This kit includes everything needed to mount Model A intake and exhaust manifolds on a Model T engine. Model A manifolds allow more air to be delivered to the combustion chamber and less back pressure in the exhaust which gives you more power. Includes Model A manifolds, manifold adapter plate and all bolts and gaskets needed. 1909-27 316.95

Model A Manifold adapter plate. This is the steel adapter plate only. Used to adapt your MAN-A engine for use with Model A intake and exhaust manifolds to increase airflow to the combustion chambers. Fits over the manifold studs. 1917-27 79.50 each

MANIFOLD CLAMPS AND BOLTS

3065 Inlet and exhaust manifold clamp, ductile iron, reproduction, Original for 09-23 but can be used on all years. (Caution, manifold clamps will break if tightened excessive-1909-27 5.95 each 1909-23 Inlet & exhaust manifold clamp, USED 12.00 each 3065U 1924-27 Inlet & exhaust manifold clamp, USED. 3065BU 14.00 each 3066-6B Manifold clamp stud and nut. These studs attach manifold clamp to engine block. The nut holds the clamps part# 3065 in place to secure the manifold to engine. (4 required 1.75 each Manifold clamp bolt, domed head. These are the original shape bolts that were used 3066D

CRANKCASE ALIGNMENT TOOL, KRW

KRW-CCL Crankcase Alignment tool - Exact copy of K. R. Wilson tool that slides over the tail shaft of the transmission and checks if it is centered within the pan and transmission cover. Broken crankshafts are often the result of misaligned transmission tail shafts. If it is not centered your oil pan needs to be straightened on a pan straightening jig. (Check with local T engine rebuilders or call us for a refer-60 ence). 32.95 each

1926-27

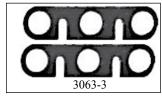
15.75



3063MC



3063-64





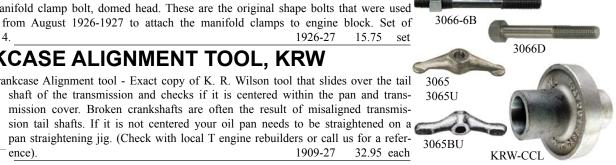












OIL BREATHER CAP

Oil breather cap, brass, Ford script, original for 1911-13 cars but will work on all Model
T's. 1911-13 18.25 each

3068ST Oil breather cap, steel, 3 flute style correct for 1917-1927 cars and trucks. Will work on other years. Exact reproduction of original. Excellent quality. 1914-27 19.95 each



Original Ford NOS, New Old Stock, Never Used. This is the part of the engine oil pan that the front hand crank passes through. Bead blasted.

3069BNFront engine support, for oil pan nose, Narrow style, NOS1911-1739.00 each3069CNFront engine support, for oil pan nose, Wide style, NOS1917-2739.00 each

CRANKCASE TO CYLINDER GASKETS

3070-71B Crankcase to cylinder gaskets, For between oil pan and the block. 2 piece set 1909-27 2.50 pair

CRANKCASE FRONT BEARING CAP

This is the cap that goes on top of the front motor mount and holds the front of the motor to the frame.

3077U	Crankcase fi	ront bear	ring cap, US	SED.				1909-27	12.00 each
3077NOS	Crankcase	front	bearing	cap.	New	Old	Stock.	Limited	Availabili-
	ty							1909-27	20.00 each
3078	Crankcase fi	ront bear	ring cap scr	ew, fine	thread.			1909-21	3.10 each
3078B	Crankcase fi	ront bear	ing cap scr	ew, cou	rse threa	d.		1921-25	.45 each
3078D	Crankcase f	ront bear	ring cap sc	rew, ori	ginal do	med he	ead, stain	less steel, c	ourse thread.
	Set of 2.							1926-27	7.90 pair

OIL PETCOCK

3079	Outlet petcock, solid brass, original style.	1909-27	10.95 each
3079RE	Outlet petcock, brass, not an original style but less expensive.	1909-27	7.50 each

OIL SIGHT GAUGES OIL

3079OB Oil sight gauge, All brass. Glass allows you to see if the oil level is between top and bottom petcocks. 1909-27 32.50 each

3079O Oil sight gauge, brass with steel stem. Glass allows you to see if the oil level is between top and bottom petcocks. 1909-27 15.95 each

AKURET OIL CHECK GAUGE

petcock on the oil pan with this dipstick.

This is an accurate reproduction of an original accessory dipstick. Allows you to check the oil levels without crawling under the car or even raising your hood. Dipstick reads "DANGER - LOW - O.K. and EXCESS". AKURET OIL GAUGE is engraved on the Brass knob which is visible at the side of the car. Mounts to the lower petcock of the motor and comes through a hole you'll have to make in the splash apron. Includes a rubber grommet to prevent rattle at the splash apron. Instructions included. ALSO, Includes frame quality copy of the front cover the May 1921 Ford Car Trade Journal and a copy of the 1920 Akuret Oil Gauge Patent.

3079AKE	Akuret Oil Gauge (Use 3079AKL for 1924-25 sedans)	1909-25	50.75	kit
3079AKL	Akuret Oil Gauge (Also used on 1924-25 sedans)	1926-27	50.75	kit

OIL CHECK TOOLS

3079CK	Oil check tool, rod with tool on end that allows you to open	the petcock	and check the	e ∟
	oil without crawling under the car.	1909-27	6.50 each	1
3079GCR	Crankcase oil check tool, authentic period accessory. Wood pin to clean petcock. No crawling under the car			
3079DS	Dip stick for Model T, Accessory modern style oil dip stick from under hood, no modifications are needed to your "T"			

1909-27

41.95



3079CK

OIL PLUGS

NOTE: 2 per car, one used for drain plug on engine and one on rear axle housing.

3080E	Oil drain plug, early style with slot on head. Fine thread	1909-12	4.95 each
3080	Oil drain plug, original style hex head. Ford design of PART# 1349 (Ford hub cap wrench) to remo	ned this to use th	ne hex hole
	thread.	1913-27	2.75 each
3080M	Oil drain plug, black oxide finish and built-in magnet the ticles. 13-25 style but will fit all T's.	nat will collect loos 1909-27	se metal par- 5.95 each
3080BBR	Oil plug gasket, Solid brass as original.	1909-27	1.25 each
3080BC	Oil plug gasket, Copper gasket.	1909-27	.65 each
3080B	Oil drain plug fiber gasket, 2 per car.	1909-27	.20 each



OIL DRAIN PLUG THREAD REPAIR KITS

3080RKW Drain plug thread repair insert, If the threads in the oil pan are stripped, this insert can be welded into the pan providing new threads, for use with any year original or reproduction plugs. Requires motor to be pulled from car for cleaning and weld-

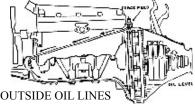
3080RK Oil drain plug thread repair kit, Includes a self tapping adapter and a smaller drain plug, Slightly oversized threads of adapter allow you to screw into damaged threads. Comes with detailed instructions. Can be installed while motor is still in the 1909-27 12.75 set





INSIDE OIL LINE, Large Funnel

Inside oil tube, large funnel. A must for replacing the early style small funnel oil lines. Larger funnel collects more oil from the back of engine to oil the front bearings. Fits in same location as original oil tube. 49.95 each



INTERNAL OIL LINE, ACCESSORY

Internal accessory oil line, IMPROVED FOR BETTER OIL FLOW, Bolts inside of engine pan on driver's side and is held in place by bolts for any 3 or 4 dip lower cover. Supplies oil from the flywheel to the front of the engine. NOT visible on outside of engine. When used with Part# 3081CC and 3081ACCP provides 200% more oil than standard set-up.

3081ACCP	Internal accessory oil line, Passenger's side.	1911-27	45.95 each
3081ACC	Internal accessory oil line, Driver's side of engine.	1911-27	45.95 each



OUTSIDE OIL LINES

3081HVOL High volume outside oil line kit. Increase oil volume to the front of the engine more that any other outside oil line kit. Includes a scoop for inside the transmission cover to direct the oil. Holes have to be drilled in the transmission cover and oil pan for in-1909-27 stallation. 86.50

3081OLF Outside oil line replacement fitting post for front of engine. Mounts on front timing cover.. This part is often broken when over-tightening. It can used with any outside oil line with a connection on the front timing cover. Made with tough 4130 Steel. Fits 5/16" copper line. 1909-27 15.95 each

3082OL Outside oil line kit, complete. Delivers extra oil to the front motor bearings to insure proper lubrication. No holes need to be to drilled! Install it yourself in 10 minutes with a screw driver and a small wrench. 1909-25 29.25 set 3082BOL Outside oil line kit, complete, as above. 1926-27 25.95



3082LC



3081OLF



MODERN STYLE OUTSIDE OILER KIT

3082LC Super Duty Outside Oiler Kit. Large capacity oil line with 5/8 inside diameter complete kit with transparent hose, clamps, hogs head fitting, engine pan fitting, screws, drill bit and tap. Instructions included pan and hogs head must be removed and drilled for installation. 1909-27 75.95

3082LCFK Optional oil filter kit for use with 3082LC outside oil line kit only this oil filter system will keep your oil clean. Includes a replaceable modern oil fil-1909-27 128.75 ter.

OIL PAN MOUNTING WOOD and BOLT SETS

Lang's Tech Tip! When mounting the engine pan arm to the frame be sure to only tighten the bolts to point where they are snug but won't rattle. If you overtighten them crankcase arm will not be able slide slightly when the car frame flexes which can cause the arm to crack and break.

3083	Engine oil pan arm wood block, (crank case arm), treated hard		
	support the rear engine pan brackets. (2 per car.)	1909-27	3.50 each
3083BS	Engine oil pan arm mounting bolt set. For bolting engine	pan arms to	frame. In-
	cludes drilled bolts, castle nuts and cotter pins. 12	2 Piece set,	1 set per
	car.	1909-27	7.75 set
3088BS	Engine pan & hood shelf bolt and nut set. Used to bolt the er		
	the frame and the hood shelves to the top of frame. Inclu	ides bolts, nuts	and cotter
	pins. 24 Piece set.	1917-25	1.50 set
3088CS	Engine pan & hood shelf bolt & nut set, 12 piece.	1926-27	1.65 set
3100AS	Oil pan bolt and nut set, for cars WITHOUT starter. Complete	set to mount of	il pan to en-
	gine block and transmission cover, Includes original style th	nick head bolts	, castle nuts
	and cotter pins.	1909-22	49.95 set
3100AS-RE	Oil pan bolt and nut set, This non-original set includes regu	lar modern bol	ts and plain
	hex nuts, lock washers. For cars WITHOUT starter.	1909-22	9.95 set
3100BS	Oil pan bolt and nut set, complete set to mount oil pan to engi	ne block and tr	ansmission
	cover, Includes original style thick head bolts, lock washer	s and cotter pin	ns. For cars
	with starter. 84 piece set.	1919-27	44.95 set
3100BS-RE	Oil pan bolt and nut set, Non-original set includes re	egular modern	bolts and
	plain hex nuts, lock washers. Complete set for cars	s with starter	. 84 piec-
	es.	1919-27	9.95 set
3100WS	Oil pan sealing nylon washer set, stops leaks at bolts. Include	des washers fo	r crankcase
	lower cover, valve cover, plug, slow speed adjusting screw	w and transmis	sion cover
	do <u>o</u> r.	1911-27	3.75 set





3100WS











3100BS-RE



3100CUP



3101U













OIL PAN and CRANKCASE LOWER COVER

3100U	Oil pan, (Crankcase), USED, 3 dip Oil pan, wide PLY	nose. LIN 1917-24	IITED SUP- 125.00 each
3100CUP	"T-Cup" oil drain sump, weld-in metal cup. This is the part of plug threads into. (Drain plug part number 3080E.) If you is damaged you can replace it with this ORThis can be make them look like 1909-1913 pans. This is a good heavy	r sump has to added to la	oad threads or ter oil pans to
	stamping. Has an excellent edge for the plug gasket seal.	1909-13	32.95 each
3101U	Crankcase pan lower cover, 3 dip. USED,	1912-24	20.00 each
3101BS	Crankcase pan lower cover bolt set, 17 pieces.	1909-27	1.95 set
3102B	Crankcase pan lower cover gasket, for short 3-dip pan.	1912-24	3.25 each
3102C	Crankcase Pan lower cover gasket, for long 4-dip pan.	1924-27	3.65 each

CYLINDER VALVE COVER

3110WN	Wing nut for cylinder valve cover, (side cover), cast steel, nal.	, excellent c 1911-12	opy of origi- 49.95 pair
3110	Cylinder valve cover, (side cover), for 2-piece style cover.	ver only, 2 1911-21	required per 10.25 each
3110BU	Cylinder valve cover, (side cover), USED, for 1-piece valve	covers only (Only used on
	cars that do NOT use a vaporizer carburetor)	1921-26	22.00 each
3111B	Cylinder valve cover gasket, 2 piece.	1912-21	1.75 pair
3111C	Cylinder valve cover gasket, 1 piece.	1921-27	1.85 each
3112E	Cylinder valve cover stud. 2 per car	1911-24	2.95 pair
3112B	Cylinder valve cover bolt, 2 per car, used through mid-1926	1924-26	4.75 each
3112D	Cylinder valve cover bolt, 1 pair per car, domed head, stainles	s steel. Used	from August
	1926-27	1926-27	7.90 pair

OIL PAN SUPPORTS

ENGINE PANS

Engine pans.

Engine pans.

Engine pans.

pins. 12 Piece set.

3084-5

3084-5A

3084-5B

3084-5C

3088BS

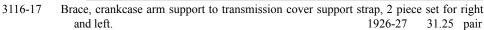
3088CS

4073

4073B

4073C

3114ACC Oil pan support brace. If your oil pan support ears are cracked, broken or if you want to add extra strength, these braces can be welded to the supports to give them extra strength. The oil pan must be removed for installation. 1909-27 28.95 each



Oil pan corner supports. Reproduction. Located in the corner of the oil pan un-3118-19 der the lip of the pan to give support. Helps support the oil pan, where the block and Hogshead meet, slips under the lip of the pan to help prevent flex that can cause crankshaft failure. Originally used on 1925-27 T's but a good addition for all 1909-27 29.95 pair

3118-19U Oil pan upport, Used. Located in the corner of the oil pan under the lip of the pan to give support. Helps support the oil pan, where the block and Hogshead meet, slips under the lip of the pan to help prevent flex that can cause crankshaft failure. Originally used on 1925-27 T's but a good addition for all cars. 1909-27 25.00 pair

3084-5TR Transmission pans. Stamped steel, mount between transmission and frame. Some trim-

Engine pan & hood shelf bolt and nut set. Used to bolt the engine pan to the bottom of the frame and the hood shelves to the top of frame. Includes bolts, nuts and cotter

1909-14

1909-11

1911-14

1915-18

1919-27

1917-25

1926-27

1917-22

1923-25

1926-27

69.95

180.00

180.00

180.00

180.00

1.50

1.65

14.95

18.50

19.95

pair

set

set

set

set

set

set

set

set

These engine pans are American made, They are duplicates of the original pans.

ming may be required, fit before painting.

Engine pan & hood shelf bolt & nut set, 24 piece.

Engine pan & hood shelf wood block set.

Engine pan & hood shelf wood block set.

Engine pan & hood shelf wood block set.

Engine pans for open valve engines.





















TIMER PARTS (COMMUTATOR)

Lang's Tech Tip: Proper way to insure correct timing and prevent broken arms when cranking your T is to check timing with a timer gauge such as #3170. The large hole mounts over the head of the fan mounting bolt, the small hole goes over the end of the rod that goes to the timer. This tool puts the timer in the correct position in relation to the commuter (spark) rod.

















TIMER CASE SUPPORT BOLT and SPRING

3162 Commutator case support bolt. This bolt holds the commutator case spring and timer to the front timing cover. Original bolt used a 5/8" wrench this bolt uses a 9/16" wrench. 1912-19 3162B Commutator case support bolt for use with car equipped with generators. This bolt holds the Commutator case spring and timer to the front timing cover. Original bolt used a 5/8" wrench this bolt uses a 9/16" wrench. 1919-27 .75 each 3162DT Commutator case support bolt, for distributor. 1919-27 1.95 each Commutator case spring (timer spring). Holds timer to front of motor. Mounts on gen-3163 erator bolt. 1912-27 1.95 each

TIMER OILER

3176C Timer oiler, flip top, press into timer. 1917-27 .95 each



Order Phone 9-5:30 EST 800-T-PARTS-1 (800-872-7871)



Order Online www.modeltford.com

TIMER FELT and OIL SEAT

Timer felt, may require thickness to be cut down to prevent timer shield from rubbing on timer brush.

1912-27 .50 each

Lang's Tech Tip: The area in the timing cover where the seal mounts varies in diameter and occasionally this seal fits loosely in the timing cover. To fix this situation place the seal in a vise between two pieces of wood and squeeze front and back sides together which will increase the outer diameter and improve the fit.

Timer oil seal, modern neoprene seal, use to replace timer felt and brass shield by pressing into front timing cover. (It is highly recommended that you install a modern timer oil seal, part #3177OS. Using the original felt and brass shield can be a source of trouble when they become worn or damaged.)

1914-27

4.50 each



TIMER BRUSH CAP and PIN

3206	Timer 1	brush	cap,	hold	the	timer	brush	cap	pin	in	position	so	it	will	not	fall
	out.										190)9-2	7	1.	25 e	each
2207	TP: 1.	1.		. тт.	1.14	1 1	.111		a		41 4		141.		45	

Timer brush cap pin. Holds the brush, roller or flapper that comes with you timer in place on the camshaft. 1909-27 .25 each



3220E



TIMER THUMB NUT

Brass knurled nuts, set of 4. These mount on the commutator (timer) and hold the commutator wires in place.

1909-17 3.25 set



TIMER LOCK NUT

3220E Commutator lock nut, fine thread with nylon jam, used on 2 piece timers This is a self-locking nut that will not work loose like standard nut. 1909-11 1.50 each

Commutator lock nut. Special thin nut, that holds the roller, brush or flapper, that is used with your style timer, to the camshaft.

1909-27

1.75 each



TIMER SHIELD

3220

Commutator shield, brass, only for use with felt timer seal. Unfortunately this shield is the only one available on the market at this time. It is made incorrectly. The outer diameter was originally made large enough to prevent the shield from going inside the timer. As a result is can spin with the camshaft which causes it to wear out quickly. (For this reason we recommend using the modern neoprene seal Part#3177OS in place of the shield and felt.

1912-27
2.85 each



TIMER WIRE RETAINER

5033B Commutator wire retainer, holds wires away from timer. Original for 1923-25, but will work on any year engine. 2 per car 1909-27 3.95 each



3009T

TIMING ALIGNMENT GAUGE

3221KRW KRW Timing alignment gauge. This is a excellent reproduction of an original KRW Wilson tool. It is a great design you put it over the end of the camshaft and it allows you to center the front timing cover on the camshaft to ensure the proper alignment for the timer.

1912-27 39.95 each

Timer gauge, aligns the commutator rod to the timer. 1909-27 1.25 each Timing cover alignment gauge with instructions. Slips over the end of the cam and helps

Timing cover alignment gauge with instructions. Slips over the end of the cam and helps to center the timing cover to properly align the timer. 1912-27 14.25 each



Used and NOS Parts Call for Availability

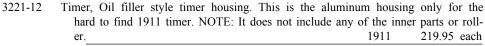


Technical Support 978-939-5500



TIMERS, Original Style

Lang's Tech Tip: Roller Style Timers need to be oiled liberally with 10 weight oil. Occasionally you to need wipe them clean of residue on the contacts and the inside of the edge where it builds up and shorts out the timer. Check contacts on timer to make sure they are round, smooth and have no bumps, a rough or misshaped surface will cause problems.



3221 Stamped steel, roller timer. Reproduction of the stamped steel style timer that was manufactured by Ford. Comes with a new roller assembly. The roller spins on a hardened sleeve which is included. Roller and sleeve have been heat treated to 50 R.C for strength and durability, the contacts are copper plated and the housing is powder coated black. Finally an American made "Tiger" style roller style tim-1912-27 69.75 each er.

3221ROL Timer roller only, for original or tiger timers. The roller spins on a hardened sleeve. Roller and sleeve are heat treated to 50 R.C for strength. 1912-27 20.50 each


















ANCO TIMER AND PARTS

A complete reproduction of a popular period accessory Flapper style timer. All new casing and parts. Includes a heat treated flapper style rotor for long life. Also includes brush cap and pin. This is one of the best running and most reliable timers available.

Timer Kit, complete with ANCO Timer. This includes all the parts necessary to replace your timer (commutator) with an Anco timer from the Anderson Company. Includes a heat treated flapper style rotor for long life. This is one of the best running and most reliable timers available. In addition to the timer and rotating flapper this kit also includes: the time case spring, lock nut, brush cap, brush cap pin, a modern neoprene timer oil seal and a lubrication packet. 1912-27 71.50

3221ANCO Anderson Company, (ANCO), Flapper style timer. Includes rotor (flapper), brush cap and pin. All new casing and parts, heat treated, long lasting. 1912-27 64.50 each

3221LUB Lubrication for Anderson timer, 1/4 ounce packet 1.45 each

3221ANFL ANCO Rotor only, flapper style, heat treated, long lasting. For use with ANCO timer only, Part# 3221ANCO. Comes with retainer collar and pin. 1912-27 33.95

Spacer shims for camshaft, package of 3 (2 at .025 thickness and 1 at .050) Used only 3177SH with Anderson timer when a fibre timing gear is in your car. Spaces out flapper for proper fit. 1912-27

3221FLRS Anco Flapper Repair Spring, This includes a replacement spring that puts presser on the flapper and a brass clip to hold the pivot pin in place. ONLY for use on the Anco flap-1912-27 4.95 each

CARBON BRUSH TIMER



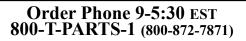


3221ROL

Ford Roller Timers Rebuilt with Carbon Brush. The Timer housing is completely rebuilt 3221CB with all new parts & CNC machined for consistent accuracy. Then the roller assembly is replaced with a Carbon Brush assembly. This eliminates the roller skip & jump which causes an uneven running T. The brush is made of carbon with a copper spring and copper ground strap to insure excellent contact. The brush rides on the inside circle of the timer contacts with constant spring pressure. 1912-27 84.95 each

3221CBR Replacment Brush for Carbon Brush Timer, ROUND Style, This has a 1/4" round style brush end that is used with most of the reproduction Carbon Brush Timers produced AFTER 10/2014. (Check our existing brush before ordering.)1912-27

> Replacment Brush for Carbon Brush Timer, RECTANGLE Style. This is a rectangle style brush. The end measures 3/8" X 1/4". It was used with most of the reproduction Carbon Brush Timers produced BEFORE 10/2014.





Order Online www.modeltford.com







CRYSTAL TIMER BASE

3221CRY Crystal Timer Base, replaces the old pot metal base so you can still use your crystal timer. It mounts below the glass crystal cap that has the contacts. The base is a ring made of aluminum that replaces the original pot metal that has swollen or been damages over the years.

1911-27 19.95 each



ELECTRONIC "E-Timer"

The E-Timer is an Electronic Timer for the Model T housed in the same original style timer case as the Anderson (ANCO) timer. It replaces the original timer and Ford coils without any modification to the car or wiring. The coils still vibrate and buzz providing the sound and appearance of stock car, but performance is remarkably improved.

Programmable timing modes allow you to manually adjust the timing, as original or set for automatic timing.

FEATURES:

- ▶ Precision Ignition Timing For Your Model T, Fully electronic ignition
- ► Smooth, steady acceleration even driving at low speeds
- ▶ No mechanical timer contacts to align, wear out or replace
- ▶ No critical points adjustment, periodic maintenance or replacement
- ► Works on 6V, 8V, 10V or 12V Battery (Dead Mag? No Problem!)
- ► Simple installation and operation
- ► Eliminates "hit or miss" surging and jerking
- ► More horse power per dynamo-meter test data, better hill climbing

3221ET The E-Timer is an Electronic Timer for the Model T 1912-27 399.95 each 3221ET-FJ Replacement Fuse Jumpers for E-Timer only, set of 4 1912-27 5.00 set





3221ET-FJ

DISTRIBUTOR

NOTE: Distributors eliminate original timers and coils. Distributors can be used with 6 or 12 volt coil.

Clip on distributor, over the years, many different distributors have been built to replace the original coils and magneto in the Model T Ford. This distributor is superior to any other design providing top performance and reliability

This Distributor features:

- ► A single stainless steel control rod, for a smooth and firm spark control.
- ► Sealed control rod ends for reduced wear and smooth and firm spark control (instead of 2 rods and a bell crank).
- ► Stainless steel shaft, turning on maintenance-free sealed ball bearings.
- ► Smooth running helical-cut heat-treated gears.
- ▶ Mounts vertically, as to not interfere with the oil filler cap or the fan adjuster.
- ▶ Mounts easily and securely to the timing cover, without modification.

▶ DT-CLB also has a strong mounting bracket

DT-CLB Clip on distributor, described above 1909-27 325.00 kit

DT-CLB

nima Iri

DT-MKIT16 DT-MKIT12

DISTRIBUTOR INSTALLATION KIT

Everything you need to install any of the these distributors. Includes wiring kit, wire holders, cam shaft seal, coil, and coil mounting bracket.

DT-MKIT6 Distributor kit, 6 volt, 1909-27 55.95 set
DT-MKIT12 Distributor kit, 12 volt, 1909-27 55.95 set

DISTRIBUTOR LUBRICANT

DT-LUBE LUBRICAM SL-2 distributor silicone lubricant. 7/8 ounce 1909-27 8.50 each

DT-LUBE

Used and NOS Parts Call for Availability



Technical Support 978-939-5500



DISTRIBUTOR PAMPHLETS

Instructions for Installing Delco Ignition Equipment on Ford Cars. Instructions for most distributors, old or modern. 4 pages.

C1 Bosch Deluxe Ignition System for Fords Front plate parts and instruction book, 4 pages 2.95

DISTRIBUTOR COILS and BRACKETS

DT-EL6 Electronic ignition for distributor. Fits any 6 volt distributor we sell or any Bosch 009 distributor head. Replaces points and condenser for an easier starting engine, smoother running idle. Never again buy, change, or adjust points and condenser. Installs easily and completely inside distributor head with no modifications. 1909-27 92.50 each DT-EL12 Electronic ignition for distributor. 12 volt 1909-27 89.95 each DT-ELCoil High performance 12-Volt igniter coil, for use with electronic ignitions, Chrome plated, Produces a very hot 40,000 volts. It is American made of the highest quality. For 12 volt systems only. 1912-27 39.95 each DTCoil6 Distributor ignition Coil, 6-volt, may be used with any 6 volt distribu-1912-27 14.90 each DTCoil12 Distributor ignition coil, 12-volt, may be used with any 12 volt distribu-1912-27 18.95 each DT-MB Coil mounting bracket only, steel. 1912-27 2.70 each 1.95 3162DT Commutator case support bolt, for distributor. 1919-27 each





DR1





DTCoil6 DT-ELCoil DTCoil12

3162DT

DT-MB

DISTRIBUTOR WIRING

DT-WK Distributor wiring set, can be used with any distributor, includes coil wire, 4 spark plug wires, all connection ends and boots. Yellow and black tracer 1912-27 DT-WKOR Distributor wiring set. Original color black with red tracer wire. Can be used with

any distributor, includes coil wire, 4 spark plug wires, all connection ends and 1919-27

Spark plug wire holders, 1 pair, copy of original "T" accessory, mount on head DT-WH 12.95 pair 1912-27

DT-WHB Spark plug wire holder, BOSCH distributor style, metal bracket with tube style wire holder, mounts on head bolt. 1912-27 18.25 each

Spark plug wire holder, DELCO distributor style, metal bracket with fiber wire holder,

mounts on head bolt. 1912-27 21.50 each Plug wire, yellow with black tracer, 9MM, sold by the foot 1909-27 1.75 foot 5029W

5029BDR Plug wire, original color, black with double red tracer, 9MM. Sold by the foot. 1919-27 1.75 foot





5029BDR

DT-WK DT-WH DT-WKOR DT-WHB DT-WHD 5029W

BOSCH DISTRIBUTOR PARTS

DT-CAPBQ Distributor cap, only. Best quality parts, manufactured by Bosch. Fits our distributors or any 009 Bosch distributor 1912-27 9.95 each Rotor. Best quality parts, manufactured by Bosch. Fits our distributors or any 009 DT-ROTBQ

Bosch distributor 1912-27 5.95 each DT-PNTBO Points, Best quality, manufactured by Bosch, for any 009, JF4 or VW06 Bosch distributor 1912-27 5.75 each

Best quality, manufactured by Bosch, for any VW01 Bosch distribu-DT-PNTBQB Points, 1912-27 16.50 each

Condenser, Best quality parts, manufactured by Bosch. Fits our distributors or any DT-CONBQ 009 Bosch distributor 1912-27 9.95 each

BBC1 Bosch Linkage Bell Crank, For original front plate Bosch distributors. The distributor control linkage attaches to the small, brass bell crank. It pivots on the bell crank shaft, part# BBCS. 1912-1927 26.95 each

Bosch front plate distributor shaft, for original distributors. 9" long. **BO-SH** 45.50 each

Bosch adjustment arm, for original Bosch front plate distributors only. Stamped Made BPA1 in U.S.A. as on the original. 38.95 each

Bosch Bell Crank Shaft, for Original Bosch distributor only. Mounts on the front of the timing cover. The bell crank, part# BBC1 pivots on this small shaft. Drilled for cotter pin. 1912-1927 7.75 each









BO-SH



BBCS

DT-WHD

68

BOSCH CONVERSION KIT

- BP-KIT Conversion Kit For original Bosch Front Plate Distributors. Allow you to use a modern distributor head on your original Bosch front plate distributor. Includes Modern Distributor head, Conversion Shaft, Cam nut, And Gear Set.

 1912-27 242.80 kit
- BPS-4 Distributor shaft. For use in converting an original Bosch front plate distributor to accept a modern Bosch #009 distributor head. (This is only the shaft the complete conversion kit is Part# BP-KIT 1912-27 47.95 each

DISTRIBUTOR GEARS

BO1	Bosch (clip on type mounting), gear set for cam shaft and distributor shaft, Model 600	. 1912-27	52.75	set
BO2	Bosch front plate distributor gears for cam and distributor shaft, Model FI-513	1912-27	62.00	set
BO-LN	Bosch front plate distributor gear lock nut (replaces 3050B)	1912-27	15.95	each
AK-G1	Atwater-Kent early cast iron distributor with vertical distributor shaft gear set	for cam	and distr	ibutor
	shaft.	1912-27	73.95	set

AK-G3 Atwater-Kent early cast iron distributor with slanted distributor shaft gear set for cam and distributor shaft.

1912-27 64.95 set





ACCESSORY MAGNETO DRIVES

MAG-ES Eiseman Magneto Attachment Co. (MATCO) cross drive magneto drive gears, chrome nickel steel, properly heat treated for added strength. 168.95 pair

MAG-ESN Eiseman/MATCO magneto nut for drive gears. This nut is for use with a MATCO cross drive magneto. This nut mounts the drive gear to camshaft. For stock thickness timing gears.

58.50 each

MAG-ESNS Eiseman/MATCO magneto nut for drive gears, short. This shorter nut is for use with a MATCO cross drive magneto. This nut mounts the drive gear to camshaft. For thicker then stock timing gears.

58.50 each

3939CDM Water Pipe connection, for Cross Drive Eiseman Magneto Attachment Co. (MATCO), Has a dip in the water connection to clear the cross drive bracket. 225.00 each

MAG-COL Columbo magneto drive, gears and gear couplings, includes both gears and pin drive cam nut, chrome nickel steel, properly heat treated. 239.95 pair







BO₁







MAG RINGS, (Magneto Coil Assembly)

Identific	cation C	hart	Removable			Magnet	
Number	Year	Spool	Spool pole	Material	Width	Thickness	Notes
3250	1909	double stack round	yes	stamped steel	3/8" each stack	1/2"	first 17500 cars
3250A	1910	double stack round	yes	stamped steel	1/4" each stack	9/16"	17501 to 20500
3250B	1910-12	double stack round	yes	stamped steel	1/4" each stack	5/8"	2 flat sides on pole plate
3250B2	1912-14	double stack round	no	cast iron	1/4" each stack	5/8"	
3250C	1915-17	double stack oval	no	cast iron	1/4" each stack	3/4"	
3250D	1917-18	single stack oval	no	cast iron	1/4"	3/4"	without starter notch
3250E	1919-22	single stack oval	no	cast iron	1/4"	3/4"	with starter notch
3250F	1922-27	single stack oval	no	cast iron	3/16"	3/4"	with starter notch

Rebuilding details: Best rebuild available. All new copper (not just rewound, except on 1909 which has to reuse the original copper) Copper is insulated with "short proof" polyester film tape which is good to 600 degrees and oil proof. Windings are then wrapped with a silk tape. Finally the entire magneto coil is dipped in insulating solution and baked to cure the surface, this prevents additives in oil from damaging coils. New very hard heat proof fiber plaster contact block installed

Optional surface grinding for any of the rebuilt magneto rings. Both sides of the Mag ring are surface ground making them parallel and flat. This allows for extremely easy clearance set-up for the mag ring. Please allow 2-4 additional weeks for delivery of resurfaced magneto rings.

1909-27 60.00 each

REBUILT MAG RINGS, 1909-14

There are several variations of double stack round spool mag rings that were used from 1909-1914. For the following 4 items <u>WE MUST HAVE YOUR CORE</u> FIRST TO REBUILD, Please allow approximately 4 weeks for rebuilding.

3250	Mag ring, double stack round spool.	1909	284.95	each
3250A	Mag ring, double stack round spool.	1910	284.95	each
3250B	Mag ring, double stack round spool.	1910-12	284.95	each
3250B2	Mag ring, double stack round spool.	1913-14	284.95	each



REBUILT MAG RINGS, 1915-27

A rebuildable double stack core required for part# 3250C or a \$65.00 refundable core charge will be added. All single stack magneto rings have a \$50.00 refundable core charge. All cores must have intact windings. Core charge will be refunded for cores received within 90 days. (We will pay \$10.00 for extra rebuildable cores)

For complete description of Magneto rings "MAG RINGS, (Magneto Coil Assembly)" on page 69

3250C	Mag ring, double stack, oval spool.	1915-17	284.95	each
3250D	Mag ring, single stack, for cars with no starter.	1917-18	284.95	each
3250E	Mag ring, for cars with starter.	1919	219.95	each
3250F	Mag ring, single stack, for cars with starter.	1919-27	219.95	each
3250FS	Fordson magneto field coil, rebuilt, must have your coil first to	rebuild	219.95	each

MAG COIL INSULATING VARNISH

3250VAR Insulating varnish for magneto coil. Resistant to oil and moisture, 16 ounce can. Also used on starter and generator armatures.

MAG COIL MOUNTING BOLTS

3250BS Bolt that mounts the magneto coil assembly to the back of the block, set of 4 bolts with safety wire. 1909-27 5.75 set

MAGNETO TOOLS

KRW1 Gap gauge, K.R. Wilson magneto and flywheel gap gauge, exact reproduction of original tool, with instructions. Used to set the clearance between the field coil and magnets

1909-27 199.95 each

MAG-SLMT Magneto output tester. A reproduction of an original "ST. Louis Electric Works" magneto tester. Allows you to test your magneto output while still in the car regardless of engine speed. High quality. Exact duplicate of original tool. Likely the best magneto tester ever designed. 1909-27 174.95 each

MAGNETO POST and GASKETS

NOTE: The following magneto posts are NOT work with an outside oil line.

3260E1	Magneto post, brass post, show quality.	1909-12	63.95	each
3260E2	Magneto post, brass post, show quality.	1913-14	63.95	each
3260E3	Magneto post, brass post, show quality.	1915-17	63.95	each
3260AX	Magneto post. Hard black rubber, original style, excellen	t show qual	ity. Inc	ludes
	mounting screws. NOTE: You must use your old metal re	etainer cap or	r order	Part#
	32 <u>60AXR</u> .	1918-25	49.95	each
3260ARX	Metal retainer cap for magneto post. NOS (New Old Stock).	Placed over	the ma	gneto
	post and prevents the screws from digging into the post.	1918-25	9.95	each
3260S	Magneto post contact spring and stud, steel. Extends up throu	gh the center	of the	mag-
	neto post housing. (The mag post wire attached to this stud)	1918-25	20.95	each
3260	Magneto post, brass, not original shape. (Will not work with an	y outside oil	line kit	.)
		1917-25	16.25	each
3260B	Magneto post with gasket, steel, Screw in style. Closer to orig	inal shape the	an alum	inum
	reproductions.	1926-27	15.75	kit
3266	Magneto post mounting screw, 3 per car. (Note: Will not work	on outside o	il line k	its or
	non-original mag posts)	1909-27	1.50	each
3279	Magneto post gasket, fiber	1909-25	.45	each
3279BC	Magneto post gasket, copper	1926-27	.65	each
3279B	Magneto post gasket, fiber	1926-27	.20	each













MAG-SLMT







3279



3260S







Order Phone 9-5:30 EST 800-T-PARTS-1 (800-872-7871)

FLYWHEEL and RING GEAR

3268	Flywheel ring gear, mounts to flywheel using magnet	clamp	screws, Part#
	3278RES.	1919-27	42.75 each
3269CU	Flywheel, USED, for cars without starter, not sandblasted	1911-19	50.00 each
3269DU	USED Flywheel with ring gear groove 19-27 can be used wheel with ring gear groove 19-27 can be used wheel with ring gear groove 19-27 can be used wheel with ring gear groove 19-27 can be used wheel with ring gear groove 19-27 can be used wheel with ring gear groove 19-27 can be used wheel wheel with ring gear groove 19-27 can be used wheel	hen conve	erting to have a
	starter. Not Sold sandblasted	1919-27	50.00 each
3270	Flywheel cap screw, attaches flywheel to crankshaft. 4 per car	1909-27	4.50 each
3271	Flywheel dowel pin. These are pressed into the end of the fly	wheel and	d align it to the
	crankshaft when installing.	1909-27	2.25 each
3277	Magnet clamp (plate), small. This is the flat plate which holds	the mag	nets in place on
	your flywheel. Use with Part# 3278 screws and 3257 spools	s to moun	t your magnets.
	16 per car.	1911-27	2.90 each



3278RE	Magneto clamping screws, brass, (1/4 - 24), These brass s magnets and flywheel ring gear. DO NOT USE OL is enough stock to peen over ends. These screws are	D SCREWS	unless	there
	inal, reproduction ring gears only (part# 3268). 16 p	per car 1909-	27 .70	each
3278RES	Magnet clamp screw set of 16, (as above for repro ring gears	# 3268)	10.25	set
3278	Magnet clamp screw with special thread, solid brass. Holds f nets in place. Sold each. (16 required per car.) Do not use have enough length left to properly peen over the ends. T	your old screw	vs unles	s you
	with original ring gears only	1911-27		each
3278S	Magnet clamp screw, (for original ring gears only) set of 16	1911-27	7.50	set

MAGNETO COIL SHIMS and MOUNTING BOLT

3252	Magneto support screw, holds mag ring to block, 4 per car	1909-27	1.30 each
3272B	Magneto support steel shim, 4 per car	1909-27	1.75 each
3272BR	Magneto support shim, laminated brass so you can make fine	e adjustments	of your mag
	ring clearance by taking a razor blade and splitting	the shim. Co	omes in .034
	thickness, 4 per car.	1909-27	1.60 each

MAGNETO SPOOL

3254U	Magnet bolt, USED, holds magnet to the flywheel. 16 per car.	1909-27	1.25 each
3255U	Magnet bolt washer, special thick washer, USED	1911-27	1.00 each
3257	Magneto support spool, aluminum spool spacer for flywheel	magneto	coil assembly.
	Sold each. (16 required per car.)	1909-27	1.25 each

OIL SLINGERS

Allows you to remove the heavy magnets from the flywheel and the magneto coil assembly while ensuring good oil flow to the front of the motor. This lightens up the flywheel for better acceleration. An important accessory for use with Distributors. Also Excellent on speedsters. Also great for all cars and trucks. Sets of 4 slingers. NOTE: Oil slingers are NOT for use with non-generator cars that need the magneto to power the coils.

3276SL Oil slingers. Mounts with 2 bolts. Includes mounting bolts 1909-27 40.95 set

MAGNETS

NOTE: Your old flywheel magnets can be recharged as good as new. 16 per set.

A rebuildable core required or a 50.00 refundable core charge will be added. Core charge will be refunded for cores received within 90 days. Only clean magnets that are not cracked or broken will be accepted or a \$30.00 cleaning fee will be deducted from your refund. (If the magnets are damaged they are not rechargeable. (We will pay 15.00 for extra rebuildable magnet sets).. If you would like to use your own magnets. Please call for details.

32/6	Magnet set, recharged. We must have your complete set of m	nagnets to	recharge	these
	early style magnets, 16 per set, 5/8" thick	1909-14	59.95	set
3276B	Magnet set, recharged,. A complete set of exchange cores requ	uired or a	\$50.00 re	fund-
	able core charge will be added 16 per set 3/4" thick	1915-27	59 95	set














RECHARGED MAGNETS

K C WARFORD AUXILIARY TRANSMISSION

WARFTR K C Warford Auxiliary Transmisson. Under-drive, direct-drive, and overdrive. Gear box will not stick between gears. Allows the same gear ratio as a 3:1 high speed ring & pinion gear, but you won't have to sacrifice your climbing ability. Your drive shaft housing and shaft need to be shortened for installation. Instructions included. 1909-27 3445.00 each

REBUILT TRANSMISSION

Rebuilding includes:

- 1. Degreasing
- 4. Recharging magnets
- 7. Rebushing

3300TS

- 2. Disassembly and inspection
- 5. Rebabbitted universal ball cap6. Assembly and adjustment
- 3. New ring gear


NOTE: A rebuildable exchange core required or a \$400.00 refundable core charge will be added Additional charges may apply if any parts of your exchange transmission are not usable.

3300RT	Transmission assembly rebuilding	1909-25	1345.00
3300RTB	Transmission assembly rebuilding	1926-27	1345.00
OPTION-TA	Ball bearing universal ball cap.	1909-27	159.95
OPTION-TD	Turbo 400 Clutch assembly.	1909-27	109.95
OPTION-TG	Grind and Polish drums to fine finish	1909-27	99.95



3300TS Transmission storage stand, holds transmission off the floor to help keep magnets clean. 1909-27 45.95





REBUILT TRANSMISSION

TRANSMISSION DRUMS

ALL NEW transmission drums including a new gear or shaft. NO Core Required!

3301N	Reverse drum, complete new drum with new gear.	1909-27	569.95 each
3306N	Slow speed drum, new drum with new gear.	1909-27	559.95 each
3311N	Transmission brake drum with shaft, all new. Uses new	1926-27 style lu	g shoes to in-
	sure long life (part# 3312S which is included).	1909-25	659.95 each
3311BN	Transmission brake drum with shaft, all new. Uses new	1926-27 style lu	g shoes to in-
	sure long life (part# 3312S which is included).	1926-27	669.95 each

NOTE: The following have NEW drums but use your old gear or shaft, A new drum can be installed on your gear so you still have matching gears or sold on an exchange basis. A Core with a reusable gear required FIRST for rebuilding. Gear must NOT have damaged teeth or be severely worn. (Will pay 15.00 for extra good gear cores).

3301	Reverse drum, new drum with used gear.	1909-27	329.95 each
3306	Slow speed drum, New drum with used gear	1909-27	339.95 each
3311	Brake drum, uses 26-7 style lug shoes that are included, shaft. Core Shaft must not be worn more than .001.		
3311B	Brake drum, NEW, with used shaft, Core Shaft must	not be wo	rn more than
	.001.	1926-27	450.95 each

TRANSMISSION DRUM PARTS

3301RIV	Transmission reverse drum rivet, 8 per drum.	1909-27	1.00	each
3304	Transmission reverse bushing. Included in set Part# 3327S.	1909-27	11.60	each
3306RIV	Transmission slow speed drum rivet, 8 per drum.	1909-15	1.00	each
3306RIVL	Transmission slow speed drum rivet, used from May 1915.	1915-27	1.95	each
3309	Slow speed gear bushing. Included in set Part# 3327S	1909-27	7.75	each
3311RIV	Transmission brake drum rivet, 8 per drum.	1909-27	1.95	each
3311RIVO	Transmission drum rivet. OVERSIZE. for drums and hubs wit	h worn holes.	This ri	vet is
	.262 Diameter x 7/8" long.	1909-27	1.60	each
3312	Transmission brake drum lug shoe, 6 per car.	1926-27	2.65	each
3312S	Transmission brake drum lug shoe set of 6.	1926-27	14.95	set









TRANSMISSION BUSHINGS

3327S	Transmission bushing set, 8 piece set. This set includes triple gear bushings that at made from Z-bronze and grooved for better lubrication and longer wear than the star dard oillite bushings available on the market. (Included bushings #3304, 3309, 3314)				
	1/2, 3320C and 3327B)	1909-27	51.95	set	
3304	Transmission reverse bushing.	1909-27	11.60	each	
3309	Transmission slow speed gear bushing.	1909-27	7.75	each	
3314-1/2	Transmission triple gear flange bushing, 3 per car.	1911-27	9.85	each	
3314T	Triple gear flange bushing driving tool.	1911-27	14.25	each	
3320C	Transmission driven gear sleeve bushing, 2 per car. Original	for later year	cars, bu	t can	
	be used on all year cars with the use of part #3320BW	1909-27	5.45	each	
3327B	Transmission driving plate bushing.	1909-27	3.75	each	
3327B		1909-27	3.75	each	

33278



TRANSMISSION TRIPLE GEARS

3313	Triple gears, set of 3. New gears precisely machined to origina	l Ford spec	ifications	s. The
	bushings are not included Part# 3314-1/2	1909-27	279.95	set
3313U	USED Transmission triple gear assembly.	1909-27	25.00	set
3314-1/2	Transmission triple gear flange bushing, 3 per car	1911-27	9.85	each
3314T	Triple gear bushing and cam shaft bearing driving tool.	1911-27	14.25	each
3315	Triple gear pin. These are the pins that press into the flywheel.	1909-27	8.75	each



3314T

CLUTCH DRUM PULLER and GAP GAUGE

5Z-314 Clutch drum puller, reproduction of Steven's Tool Manufacturing too. Quality and necessary tool, it is required to disassemble the transmission. 1909-27 109.95 each

Transmission Clutch Gap Tool. This handy tool allows you to adjust the three clutch finger screws through the cover door to the proper clearance gap of 13/16". Very difficult to do without this tool. 1909-27 11.95 each

TRANSMISSION DRIVEN GEAR

3317	Transmission driven gear, new, excellent quality.	1909-27	59.95 each
3317U	Transmission driven gear, USED.	1909-27	40.00 each
3320C	Driven gear sleeve bushing, (2 required per car.) Original for	1919-1927	year cars, but
	can be used on all year cars with the use of part #3320BW.	1909-27	5.45 each

NOTE: 3320C is used on the transmission clutch disc drum 3332LU which has 2 holes around the outer edge. 3332EU has 6 holes and uses a gear sleeve bushing that is not available so 3320C can be adapted for use by using the 3320BW and 3320D spacers.

3320BW Washer used to convert the early brake drum to accept a later style bushing 3320C, use one of these .025 washers and 2 of part# 3320D washers which are .042 thick. This washer goes on the transmission shaft, inside the brake drum. 1909-19 14.95 each 3320D Driven gear sleeve washer, 3 per car. 1909-27 2.10 each Driving plate screw. Holds plate brake drum, 6 per car. 1909-25 1.25 each 3323 3323B Transmission driving plate screw, 6 per car. 1926-27 6.50 each 3324B Transmission driving plate shaft plug, goes in tail shaft of drive plate, part 1909-27 .50 each #3321. 3325RIV Transmission driving plate rivet. These special rivets hold the shaft to the driving plate assembly. Sold each, 8 used per car. 1909-27 1.95 each Transmission driving plate bushing. Included in set Part# 3327S 1909-27 3327B 3.75 each



3329BE Modern Turbo 400 clutch disc set. Improved, smooth shifting. Gives a definite neutral which stops car from creeping forward when cold. Includes transmission clutch disc drum machined to accept the modern style clutch discs utilizing all of the original inner disc surface, replaces small discs only, uses your original large clutch discs and clutch spring, instructions included. 1909-27 109.95 3328-9S Transmission clutch disc set, original style. 25 piece set. 1909-27 104.95 Transmission clutch disc, small, (12 per car) 1909-27 3328 4.95 each 3329 Transmission clutch disc, large, (13 per car) 1909-27 4.25 each











3327B

CLUTCH PARTS

3331	Transmission shaft. Center Shaft made to a tolerance of +(in making sure the transmission is in alignment to the cran		
	heat treated.	1909-27	215.00 each
3331U	Transmission gear shaft, USED	1909-27	65.00 each
3332EU	Transmission clutch disc drum, USED, 6 holes around outer rin	m1909-19	25.00 each
3332LU	Transmission clutch disc drum, USED, 2 holes around outer rin	m1919-27	25.00 each
3333	Transmission clutch disc drum key, 1 per car.	1909-27	1.85 each
3334	Transmission clutch disc drum set screw	1909-27	5.60 each
3336U	Transmission clutch push ring, USED	1909-27	20.00 each
3337-1/2	Transmission clutch finger screw	1909-25	1.25 each
3338	Clutch finger pin with head, exact reproduction	1909-25	2.75 each
3338B	Clutch finger pin with head, exact reproduction	1926-27	1.75 each
3340	Transmission clutch spring, Identical to original, however, the	force facto	r has been in-
	creased 10%. Can be used with standard Ford clutch as v		
	clutches. Old weak spring can cause transmission to slip.	1909-27	28.50 each
3340SP	Spacer for weak clutch spring. To give it more force this sp		
	spring. Requires removing only the transmission cover plat		
	work like new.	1909-27	15.50 each
3341	Clutch spring support, USED	1909-27	21.00 each
3342	Clutch support pin. Holds the spring and support on tail shaft.	1909-27	.95 each
3344U	Transmission clutch shift collar, USED	1909-27	20.00 each

3332EU 3332LU 3333EU 3332LU 33336U 3337-1/2 3338 3338B 3340SP

3331

TRANSMISSION BALL CAP

Available in standard, .003, .005, and .010 oversize. Best quality available on market. Fits any year Model T. A rebuildable exchange core required or a \$25.00 refundable core charge will be added. Core charge will be refunded for cores received within 90 days. (We will pay 5.00 for extra core).

3369STD	Ball cap, rebabbitted, Standard size. Best quality availal size from 1.558 - 1.561, Ball cap inside diameter from	1.564.) Re	quires .004 to
	.006 clearance for oil.	1909-27	87.95 each
3369.003	Ball cap, rebabbitted, .003 oversize. Best quality availal size from 1.555 - 1.558, Ball cap inside diameter from		`
	.006 clearance for oil.	1909-27	87.95 each
3369.005	Ball cap, rebabbitted, .005 oversize. Best quality availal size from 1.553 - 1.556, Ball cap inside diameter from	1.559.) Re	quires .004 to
	.006 clearance for oil.	1909-27	87.95 each
3369.010	Ball cap, rebabbitted, .010 oversize. Best quality availal	ole on mark	et. (For shaft
	size from 1.548 - 1.551, Ball cap inside diameter from	1.554.) Re	quires .004 to
	.006 clearance for oil.	1909-27	87.95 each

3369BBD Ball Bearing Universal ball cap, uses a high quality sealed bearing to eliminate oil leaks, vibration and crankshaft fatigue. Can be installed without removing the transmission to machine the tail shaft!! Has new cast silicone bronze housing, no need for an exchange core. Ball on drive shaft tube has to be cut 3/8" and the sleeve that is supplied in this kit has to be machined to fit your tailshaft.

1909-27 159.95 each

3369RB Ball Bearing Universal ball cap, uses a sealed ball bearing. Requires transmission to be removed and tail shaft to be turned. Has new cast silicon bronze housing, no need for an exchange core. Ball on drive shaft tube has to be cut 3/8". 1909-27 139.95 each

3369STD 3369.003 3369.005 3369.010 3369BBD

3344U

MOUNTING BOLT SET

2571MB Universal joint mounting bolt set. Bolts cap to back of oil pan. 1909-27 5.75





Order Online www.modeltford.com

2571MB

3369RB

TRANSMISSION COVER

	IOMIOOIOM OOTEM					
3363	Transmission cover front felt gasket.		19	09-27	.80	each
3367	Transmission cover door screw, 6 per car.		19	09-27	.20	each
3376N	Aluminum transmission cover, with square door	r cover. Or			de to fit na	arrow
	one piece oil pan.			09-10	995.00	
3376W	Aluminum transmission cover, with square doc	or cover. C	-	-		
	one piece oil pan.		19	11	995.00	each
3376AU	Transmission cover, USED, for cars without star	rter	19	16-19	99.95	each
3376BU	Transmission cover, USED, for cars with starter		19	19-27	99.95	each
3376CU	Transmission cover, USED, for cars with starter		19	26-27	99.95	each
3377B	Transmission cover gasket, 2 piece.		19	09-27	2.90	set
3378-11	Transmission cover with correct "Ford"	' Script	for r	nid 1	911 to	mid
	1912.			11-12	41.95	
3378-12	Transmission cover door with correct "Ford	Made In				
	through mid 1913			12-13	41.95	
3378N	Transmission cover door, flat steel with no scr					
	and punched as original, not laser cut. Unpair	nted.	19	13-17	33.95	each
3378EU	Transmission cover door, USED.	1913-17	16.00	each	0	
3378U	Transmission cover door, USED.	1918-27	16.00	each	337	79B
3379B	Transmission cover door gasket.	1911-27	1.25	each		, _
3380	Starter drive cover, spun steel. This cover is place	ed over th	e bendix	ί.		
		1919-27	9.95	each	25	
3381	Starter drive cover gasket.	1919-27	.50	each	0	
3383U	Front block off plate for starter opening.	1919-27	11.00	each		EA
3384	Transmission cover to back of block cap screw.	1926-27	.85	each		
3272B	Transmission cover to block shim (2 per car).	1926-27	1.75	each		50)
				_	1	





3381











3378U



3384

3272B

fits under transmission cover door. Directs oil to bands and filters out dirt and lint. A necessary accessory for all Model T's.

NOTE: Highly recommended for all T's. This screen comes with a magnet that helps to filter out any small metal flakes in the oil. It

TRANSMISSION OIL SCREEN

3378OS	Transmission oil screen	1911-27	27.95	each
3378OSG	Transmission oil screen, with 2 door gaskets	1911-27	29.95	set

CLUTCH RELEASE

3400U	Transmission clutch release ring, USED.	1909-27	22.50	each
3402S	Clutch arm shaft seal, neoprene, stops oil leak where clutch shaft enters. 1909-19 used 2 sea			
	Cover needs to be machined to accept these	1909-27	6.50	each
3403	Clutch lever screw and nut	1909-27	1.25	each
3405	Clutch lever pin.	1909-27	.25	each
3406C	Clutch release fork pin.	1913-27	.60	each
3409	Clutch release fork screw, 2 per car.	1909-14	1.25	each
3411	Clutch lever clevis pin.	1909-27	.20	each



3383U



LOW BAND ADJUSTING SCREW

3415	Transmission band washer, 2 per car.	1909-27	1.10 each
3419	Low band (slow speed) adjusting screw. Note: If your Model	T has bands	with detach-
	able ears use must use Part #3419B.	1909-25	12.75 each
3419B	Low band (slow speed) adjusting screw, original for 1926-1927	7 Model T's l	but this is for
	use on all T's that use bands with detachable ears.	1909-27	13.25 each
3420	Low band adjusting screw lock nut.	1909-27	2.75 each



3378OSG







3420

BAND LININGS

NOTE: Kevlar Band Linings have proven more durable than either Scandinavia or cotton bands. They may be the last set of bands you need to buy. Kevlar bands help prevent slipping, chattering and the need for frequent adjusting. Kevlar can withstand temperatures of 400°. They mount with rivets just like original bands.

3416BKL	Kevlar band lining set, with rivets.	1909-25	87.95	set
3416DKL	Kevlar band lining set, with rivets.	1926-27	94.95	set

NOTE: Cotton bands are what Ford originally used, (they tend to have to be adjusted frequently until they seat in. The cotton bands produce the most lint and the use of a transmission oil screen (part# 3378OS) is a must. - The oil screen is highly recommended for use with any bands to prevent clogging inside oil line. Scandinavia bands are a coated fabric band that produce less lint than cotton and last a little longer.

3416BS	"Scandinavia" band lining set with rivets.	1909-25	59.95	set
3416DS	"Scandinavia" band lining set with rivets.	1926-27	89.95	set









3 Narrow Bands

One Wide and Two Narrow Bands

BAND CHANGING GASKETS SET

Band changing gasket set, 9 piece set. 1909-27 5.95

BAND CHANGING TOOLS

1917U Band Adjusting Wrench. An original #1917 Ford Script wrench. A double openended wrench that came in the tool set provided with the car when new. These wrenches are not being remanufactured. They are original parts in good used condi-1909-27 10.00 each

3416TNW Band nut and washer tool, new design tool that holds the band nut and washer so they can't fall into the transmission. 1909-27 19.95 each 3416T 1909-27

Band changing tool, pulls the band around the drum. 11.75 each 3416TCW Band clamp and wrench tool, clamp holds the bands in place while tightening nut with

the wrench. 1909-27 13.50 each 3422RST Rivet Setting Pliers for installing transmission band split rivets. Splits the rivet end and bends it back over into the band material. This tool allows you to easily install the rivet tightly because it is clamps onto both sides of the rivet at once. 8-1/2"

3422RT Transmission band/hood lacing rivet punch tool. Splits and curls rivets. You support the rivet head on a flat surface and use this punch with a hammer to split and curl the rivet. 1909-27 24.95 each

1909-27

27.95 each

3416GS





3425BO





BAND SPRING

long.

NOTE: Transmission band springs are used to return the pedals after use and keep bands away from drums. Weak springs can cause damage to your bands. We recommend 3425BQ which is made to the original Ford specs, with the exception that it is slightly longer to provide adequate spring pressure when used with modern Kevlar band linings. The gold colored, T-3425 springs are to short for most Model T's.

Band spring, best quality, longer to help prevent drag, A MUST WHEN USING KEV-3425BQ LAR BANDS and recommended for all cars. 1909-27 2.50 each Band spring, gold colored, 3 per car. 3425 .55 each

BAND RIVETS, SPRING, NUT and WASHER

3422B	Band rivets, brass, package of 25, enough for all the bands	1909-27	1.50	set
3422OV	Band rivet, oversize, longer than standard rivet in band kits.	Package of 25,	enoug	h for
	all the bands.	1909-27	6.25	set
3415	Band adjusting nut washer, 2 per car.	1909-27	1.10	each
3426	Band adjusting nut, 2 per car.	1909-27	1.35	each

EXTERNAL BAND ADJUSTERS

3426BA External Band Adjusters. Make reverse and brake band adjusting fast, easy, and clean without removing the transmission door cover. Includes "O" rings to insure no leaks. Install in minutes. No modifications to transmission required. Fits all types of Model T's with or without a starter. Instructions included. 1909-27 69.95



PEDALS AND CONTROLLER SHAFT

Lang's tech tip: Pedal shafts can be easily modified for use with later removable clip bands by cutting the shaft back so that only 3/4" is sticking out from step, part #3419B has to be used with this style band

3427-35S	Pedal shaft seal, "O" ring seal that fits between pedal shaf	t cam and transm	niccion	cover
3427-333	on pedal shafts, set of 3.	1909-27	.75	set
3427	Slow speed shaft.	1909-25	8.85	each
3427B	Slow speed shaft, for bands with detachable ears only.	1909-27	8.75	each
3428	Slow speed notch, this is the part that attaches to the slow	speed shaft on	the insi	de of
	the engine. It mates against the clutch pedal support Part		_	
	cause damaged bands and drums.	1909-27	17.95	each
3429	Slow speed notch pin.	1909-27	.25	each
3432	Hand brake cast cam for controller shaft, speed lever	1909-16	65.95	each
3434R	Pedal head, lettered "R", same style as brass era pedals, cas	t ductile iron Re	place th	ne old
	worn pedals. Just cut off the old ones and weld these in p	lace.1909-14	12.95	each
3434B	Pedal head, lettered "B", weld on as above.	1909-14	12.95	each
3434C	Pedal head, lettered "C", weld on as above.	1909-14	12.95	each
3434-15	Pedal head, ribbed, weld on as above. This pedal head wa	s used for all thi	ree ped	als in
	that year (Also used on many Canadian cars).	1915	14.50	each
3435	Brake and reverse pedal shaft.	1909-27	10.95	each
3436	Brake and reverse pedal support. This is the cam the	nat bolts to the	outsic	de of
	the hogs head which usually wears out and can	cause damaged	bands	and
	drums.	1909-27	15.95	each
3437	Pedal support bolt and nut. Bolts brake and reverse pedal	l support to the	transmi	ission
	cover.	1909-25	3.95	each
3437C	Pedal support bolt and nut. Bolts brake and reverse peda	l support to the	transmi	ission
	cover.	1926-27	3.50	set
3441	Pedal pin.	1909-27	.25	each
3442	Clutch pedal support cam, Bolts to the inside of the hogs	s head. Part# 34	28, the	slow
	speed notch mates against this.	1909-27	15.75	each
3443	Clutch pedal support bolt.	1909-27	2.15	each

PEDAL PADS

3439PS	Pedal pads, Lettered C, R, and B. black rubber, helps preven	t foot from slip	ping on	ped-
	al. 3 piece set.	1909-25	8.25	set
3439RS	Pedal pads, Lettered C, R, and B. black rubber, helps preven	t foot from slip	ping on	ped-
	al. 3 piece set.	1926-27	7.95	set

PEDAL EXTENSIONS, Accessories

3439 - 40D	redai Extensions. In 1920 Ford widehed it's clutch and brake pedals to make them easi-
	er to use. These cast iron make the 1909-25 pedals similar to that style. They slip over
	your existing pedals and are held in place with a set screw. The pedals had slight dif-
	ferences from 1909-25 so some filing may be necessary. 1909-25 56.95 pair
3439EX	Pedal Extension, for reverse pedal only, never get your boots caught be-
	tween the pedals again! Patterned after original period accessory. High qual-
	ity cast aluminum with set screw. Slides over pedal 1909-25 32.95 each

SLOW SPEED CONNECTION

3445	Slow speed connection.	1909-27	7.50	each
3445-7SE	Slow speed connection set, complete 6 piece set. This set	includes the orig	ginal style	e cast
	iron clevis Part# 3447E.	1909-19	23.95	set
3445-7S	Slow speed connection set, complete 6 piece set. This	set includes the	original	style
	rolled steel clevis.	1920-27	11.95	set
3447E	Slow speed connection clevis, cast iron, original style	1909-19	17.35	each







HAND BRAKE QUADRANTS

3448Q	Hand brake quadrant, 4 hole, excellent quality	1909-25	35.95 each
3448BQ	Hand brake quadrant, 2 hole, excellent quality	1925-27	35.95 each
3448-RH	Right-Hand Drive brake quadrant, excellent quality	1909-25	39.95 each
3448B-RH	Right-Hand Drive brake quadrant, excellent quality	1925-27	39.95 each
3448RIV	Brake quadrant rivet set.	1909-27	1.50 set

HANDBRAKE PAWL and PINS

3456B	Hand brake lever pin. Holds the hand brake lever	onto the	cross shaft.
	USA	1909-27	.25 each
3458E	Hand brake lever pawl, cast.	1909-18	11.50 each
3458	Hand brake lever pawl, stamped steel.	1919-27	5.90 each
3459	Hand brake lever pawl pin, special step rivet.	1909-27	.50 each

HANDBRAKE LEVER PULL RODS

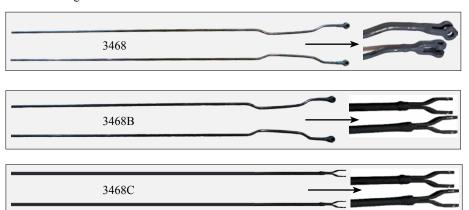
3460	Hand brake lever pull rod, solid brass rod from	hand release	handle to
	pawl.	1909-11	13.50 each
3460B	Hand brake lever pull rod, as above but Steel	1911-27	11.95 each
3461	Hand brake release handle rivets only, original style, (ONE	for the top en	d of the pull
	rod and ONE for the pivot on the sheet metal handle)	1926-27	1.50 pair

HANDBRAKE LEVER SPRINGS

3463	Hand brake lever spring, original style, includes rivets.	(NOTE: will not work on Ton
	Trucks)	1909-27 1.75 each
3463R	Snap on hand brake spring, replaces hand brake lever	spring, fits between pawl and
	emergency brake shaft.	1909-27 2.10 each
3466	Hub brake lever pin. Holds hub brake levers on	emergency brake cross shaft.
	U.S.A.	1909-27 .30 each

BRAKE RODS

BRAKE RODS: The best quality emergency brake rods listed below are the exact reproductions of Ford's originals.



3468	Brake rod, cast clevis end.	1909-17	78.50 pair
3468B	Brake rod stamped clevis end	1918-25	67.95 pair
3468C	Brake rod, straight rod.	1926-27	64.95 pair

BRAKE ROD CLEVIS END

3467E	Brake rod clevis end, cast iron, Original style. Threads onto the front end of brake rod.		
		1909-19	15.75 each
3467	Brake rod clevis end. Original style, rolled steel. (Note:	the Model A style	part#A2461 is
	different from this Model T style.)	1920-27	5.75 each



3448Q

3448BQ

3458E

3459

3463

3461

3456B

3460 3460B

3463R

3466



3467



BRAKE RODS SUPPORT BRACKETS

NOTE: These brackets are duplicates of the originals and a show quality reproduction.

3470-71E	Brake rod support bracket	1910-13	69.95	pair
3470-71E2	Brake rod support bracket	1914-15	54.95	pair
3470	Brake rod support bracket, RIGHT	1916-27	9.95	each
3471	Brake rod support bracket, LEFT	1916-27	9.95	each
3472	Support bracket bolt and nut. Correct head carriage bolt and nut	t.1914-27	4.50	pair

STEERING COLUMN SUPPORTS

3500	Steering column to support bracket, cast aluminum, adds umn, mounts from firewall (or dash) to steering of style.	-	-
3500H	Steering column support bracket, cast aluminum, as above b wire tube to pass through.	ut has groove 1915-23	e for the horn 21.50 each
3500BR	Steering column support bracket, Brass, no horn wire tube	groove, (wil	1 fit any year
	speedster).	1909-23	88.50 each
3500FL	Torpedo steering column flange, brass. Used to convert stan	dard column	in a torpedo
	style column.	1910-11	129.95 each
3500C	Steering to dash support bracket, 2 piece.	1922-25	54.50 set
3500CB	Steering to dash support bracket, bottom half only.	1922-25	8.95 each
3500RC	Steering column rubber cushion. This pad was used on	n roadsters,	touring cars
	and c-cab trucks. It mounts between the dash	and dash b	racket, Part#
	3500C	1922-25	1.90 each

STEERING WHEEL RIMS

NOTE: Rims only - DOES NOT include the center spider

3501WA Wood rim for steering wheel, approximately 15" o.d., 12-5/8 i.d. smooth mahogany rim, for use with an original cast iron spider. Unfinished wood. 1913-19 145.95 each Wood rim for steering wheel, 16" o.d., 13-5/8" i.d., smooth mahogany rim, for use with 3501WB an original stamped steel spider. Unfinished wood. 1919-25 3501BL Black rim for steering wheel, 16" o.d. This is a duplicate of the original 1919-1925 steering rims. Made out of high strength ABS plastic, for use with an original stamped steel spider. 55.95 each Wood rim for steering wheel, 17" o.d., 14-5/8" i.d., smooth mahogany rim, for use with 3501WC an original stamped steel spider. Unfinished wood. 1926-27 128.95 each

STEERING WHEEL RIMS SCREWS

3502BR	Steering wheel rim brass screw set. Will work with any	brass spider and	wood w	neel.
	Original for 1909-12. Set of 4.	1909-12	4.95	set
3502S	Steering wheel rim raven finished screw set. For use with	n original cast iro	n spider	and
	wood wheel. Set of 4.	1913-17	5.25	set
3502	Steering wheel rim screw set. Used with original 1918-27	Fordite steering r	ims. Ste	el as
	original. Set of 4. This is a special size screw, if the w	rong size is used	it will b	reak
	the Fordite rim	1018 27	4.50	cot

STEERING WHEELS with SPIDERS

3503B-SP	Steering wheel with smooth wood rim and brass spider, 12-1/2 o.d., 10 ⁻¹ i.d., for speed-
	sters (or "fat bellies"). Rim is made of unfinished mahogany. 1909-10 334.95 each
3503B	Steering wheel with smooth wood rim and polished brass spider, 14-1/2 o.d rim,
	12" i.d. rim. Rim is made of unfinished mahogany. 1911-12, but can be used on all
	years 1909-27 334.95 each
3503BC	Steering wheel with smooth wood rim and chrome spider. 14-1/2 o.d., 12" i.d. rim. Rim
	is made of unfinished mahogany, accessory. 1909-27 359.95 each
3503BL	Steering wheel, painted black with and polished brass spider, 14-1/2 o.d rim, 12" i.d.
	rim. 1919-25 334.95 each
3503BC-SI	P Steering wheel with smooth wood rim and chrome spider, 12-1/2 o.d., 10" i.d.,
	for speedsters (or "fat bellies") . Rim is made of unfinished mahogany. accesso-
	ry 1909-27 359.95 each



TILT STEERING WHEEL BRACKET

Tilt Wheel Bracket. "Fat Man Bracket". Easy installation, just remove the steering wheel then attach the bracket to the steering gear shaft with key and special nut that is supplied. The steering wheel is mounted back on top of the bracket using the original key and steering wheel nut. The top release knob is pulled to allow the steering wheel to be tilted for easy entrance into your T.

3503TW	Solid polished brass, Tilt Wheel Bracket. "Fat Man"	1909-27	295.95 each
3503TWC	Chrome plated brass, Tilt Wheel Bracket. "Fat Man"	1909-27	299.95 each









COLUMN COVER and QUADRANT

Steering gear cover, solid brass. Steering gear cover, solid polished brass. Covers the steering gear case under the steering wheel. 1909-14 35.50 each Set Screw for steering gear cover. This is the small, brass set screw that screws into the 3505 top of the steering gear cover 1909-1916 20 each 3505ST Set Screw for steering gear cover. This is the small set screw that screws into the top of the steering gear cover, Stainless steel. 1917-1927 3507R Steering gear case brass rivet, set of 6. Rivets together 2 piece early gear case at top of steering shaft. 1909-14 1.30 set 37.95 each 1909-14 3509 Steering gear quadrant, solid brass. 3509RBR Steering Quadrant to column rivet, brass, .166 diameter X 2" long. Length can be cut to size required. Hold the steering quadrant to the steering column. 2 required per 1909-14 3509RBO Steering Quadrant rivets, brass, oversize, .183 diameter X 1-1/2" long. Hold

the steering quadrant to the steering column. 2 required per car, sold

1909-14

1915-27

1.00 each

.30 each

3509RST Steering Quadrant to column rivet, steel, .155 diameter X 1-3/8" long. Hold the steering quadrant to the steering column. 2 required per car.

each.

STEERING WHEEL NUTS

These nuts hold the steering wheel to the steering column.

3511LC	Steering wheel nut, brass, low crown, accessory	1906-14	9.75 each
3511B	Steering wheel nut, polished solid brass, high crown, For 1906	6-13 Fords b	ut can also be
	used as a brass accessory on 1915-1927 steering columns.	1906-13	8.50 each
3511	Steering wheel nut, steel, high crown.	1913-27	3.25 each
3511C	Steering wheel nut, chrome, high crown. Accessory	1917-27	7.75 each



3509RBR 3509RBO 3509RST



3511B 3511 3511C



3511LC





COLUMN TO FIREWALL BOLT SETS

3513MB	Bolt set for mounting steering column to firewall. Bra	ass oval head screv	vs, washers	and
	nuts. 12 piece set.	1909-11	16.95	set
3513MBB	Bolt set for mounting steering column to firewall. Bra	ass oval head screv	vs, washers	and
	nuts. 12 piece set.	1911-12	17.95	set
3513MBC	Bolt set for mounting steering column to wood firewa	all. Steel carriage	bolts, was	hers,
	nuts. 12 piece set.	1913-23	2.50	set
3513MBD	Bolt set for mounting steering column to steel firewa	all. Steel carriage	bolts, was	hers,
	nuts. 12 piece set.	1923-27	3.95	set

STEERING COLUMN SHAFT

3516E

3516E Steering column shaft only, 5:1 gear ratio. 1926-27 235.95 each

Steering shaft kit, 5:1 gear ratio. This ratio increases steering leverage and makes driving less tiring and less dangerous. Includes shaft, pinion and 3 gears. Original for 1926-27 but fits 1912-27 cars and trucks. Requires no modifications to car and looks 100% original after installation. USA. 1912-27 279.95



3516ES

80

3516ES

STEERING GEAR CASE PARTS

3517-19	Steering gear drive pinion and gear set, 4-1 gear ratio, set of 4.	1919-24	56.95	set
3517-19B	Steering gear drive pinion and gear set, 5-1 gear ratio, set of 4.	1925-27	56.95	set
3517-19W	Steering gear drive pinion and gear set, 4-1 gear ratio, 4 p			
	ion shaft to take up play in gear cover. Cover may	have to be	machine	ed to
	fit.	1919-24	56.95	set
3517-19BW	Steering gear drive pinion and gear set, 5-1 gear ratio, 4 pie	ece set, OVE	RSIZE p	inion
	(as described above).	1925-27	56.95	set
3518SB	Steering gear pin set, 3 piece These are the pins that the 3 pinice	on gears pivo	t on. (Se	t in-
	cludes 4 pins so it will fit all years.)	1909-27	1.75	set
3520	Steering gear drive pinion key	1909-27	.95	each
3523	Steering gear post castle nut. (Shaft castle nut)	1909-27	1.15	each







SPARK and GAS RODS

Cut ends for use with Spark and Gas Knobs 1909-1912 Flattened Tapered ends 1913-1916

These are the rods that run down the steering column and control the spark advance and throttle speed. The 1909-1912 rods have cut ends and use the spark and rod knobs. The 1913-1927 have flatted ends and can use only the accessory extensions if desired.

	The 1913 1927 have native ends and can also only the accessory extensions if desired.							
3524E1	Spark and gas rods, Solid Brass	1909-10	65.95	pair				
3524E2	Spark and gas rods, Solid Brass	1911-12	65.95	pair				
3524E-12	Spark and gas rods, Solid Brass (for one piece dash)	1912	65.95	pair				
3524ET	Spark and gas rods, Solid Brass, Torpedo Roadster and Runab	outs. 1911	65.95	pair				
3524E3	Spark and gas rods, Solid Brass, tapered ends	1913-16	86.50	pair				
3524SS	Stainless steel spark and gas rods	1917-27	85.00	pair				
3524-25T	Γ Spark and throttle rod retainer. Accessory. Made from red oak. It allows easy adjust-							
	ment of the retention on both the spark and throttle rods and keeps them from un-							
	wanted movement while driving at a constant speed	1909-27	15.50	each				



3526

3524SS 1917-1927 Spark and Gas Rods

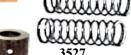
SPARK and GAS KNOBS

These lever extensions can be used on door levers or spark and gas rods. They allow easier access to the levers and rods.

Spark and gas rod knobs, original style 2 piece	set, Black	plastic, press
fit	1909-12	24.95 pair
Accessory spark & gas lever extensions, polished brass	1915-27	23.95 pair
Accessory spark & gas lever extensions, nickel plated	1917-27	23.95 pair
Accessory spark & gas lever extensions, chrome plated	1917-27	23.95 pair
	fit. Accessory spark & gas lever extensions, polished brass Accessory spark & gas lever extensions, nickel plated	Accessory spark & gas lever extensions, polished brass Accessory spark & gas lever extensions, nickel plated 1917-27











3529

3528



3530E



3530

SPARK and GAS ROD PARTS

3527	Spark and throttle control rod springs.	1909-27	.85	pair
3528A	Spark and throttle rod spring collar, set of 2	1909-16	9.95	pair
3528	Spark and throttle rod spring cup, set of 2	1917-27	5.25	pair
3529	Spark and throttle control rod pins.	1909-27	.40	pair

SPARK ROD LEVERS

3530E	Spark rod lever, early cast, angle style. This lever attact that runs down the steering column with a pin. The	
	the steering column to the timer hooks to this lever	1909-14 11.95 each
3530	Spark rod lever, early cast, straight style. This lever atta	iches to the end of the spark rod
	that runs down the steering column with a pin. The	commutator rod that goes from
	the steering column to the timer hooks to this lever	1915-27 8.95 each

Used and NOS Parts Call for Availability



Technical Support 978-939-5500



THROTTLE ROD LEVERS and GUIDES

3531	Throttle rod lever, two pin.	1909-14	9.75 each
3531A	Throttle rod lever, one pin.	1915-26	9.75 each
3532E	Throttle rod guide, cast iron	1909-12	17.50 each
3532	Throttle rod guide, cast	1913-16	18.95 each
3532B	Throttle rod guide, stamped steel	1917-27	5.25 each

COMMUTATOR & CARBURETOR RODS

3534TL	Timer Rod Bending Tool set, Now it's easy to set the correct position of the timer on your Model T Ford. Three different tools are offered for various adjusting						
	methods of the timer control rod, whether on or off the car	1909-27	17.95				
3534B	Commutator rod, correct for 1921-25 but fits all	1909-25	5.10				
3534C	Commutator rod.	1926-27	3.95				
3535E	Carburetor throttle rod (pull rod) with adjustable angle jo	int. Exceller	nt repro-				
Z. IEW	tuction. This rod runs from the carburetor to the gas rod	on the stee	ring col-				
ZNE	umn.	1909-15	24.95				
3535	Carburetor throttle rod, correct for 1915-25 but fits 1909-25	1909-25	5.25				
3535B	Carburetor throttle rod.	1926-27	5.25				
6297	Steering rod throttle lever, bolt on style. For use on a non-va-	aporizer stee	ring col-				
	umn to allow use of vaporizer carburetor.	1926-27	23.95				

LOWER STEERING COLUMN BRACKET

3539B	Steering gear to frame bracket, with bushing, torpedo.	1911	324.95
3539CU	Steering gear to frame bracket, USED.	1911-25	25.00
3540-1	Steering bracket bolt and nut set, 9 piece.	1909-27	5.95
3544	Steering bracket felt washer.	1909-27	.50
3545	Steering bracket bushing, 1" X 3/4" X 1-1/4, From approx. ets required 2 per car, The later cars used 1.	1909-1921 1909-25	the brack- 6.50
3545B	Steering bracket bushing, 7/8" X 3/4" X 1-1/4".one per car.	1926-27	4.95
3546	Steering bracket wood block.	1909-27	2.50

STEERING GEAR BALL ARM

3547 Steering gear ball arm, (pitman arm). Cast Steel. Mounts on bottom of steering column using key Part# 3548 and held in place by castle nut. 1909-27 35.25

3548 Steering gear ball arm key. 1909-27 .95

GREASE CUPS

3596BR	Steering bracket grease cup, brass, accessory	1909-27	8.45
3596S	Steering bracket grease cup, steel.	1909-27	3.40

FLOOR BOARD TRIM

NOTE: Best quality, made to original Ford specifications and Includes correct odd size mounting screws. Each of these best quality sets has 3 pieces and includes the correct mounting screws.

3625-33BR	Flat	pedal a	nd em	nergency brak	ke lever	trim se	et, Unj	polisł	ned Brass	1909	-11	109.9) 5
3625-33E2	Flat	pedal	and	emergency	brake	lever	trim	set,	steel	with	coun	tersu	ık
	h	ole								1911	-12	47.9) 5
3625-33E3	Flat	pedal	and	emergency	brake	lever	trim	set,	steel w	ithout	coun	tersu	nk
	h	oles								1913	-17	42.7	75

3625ES	Pedal trim only, flat steel, non-original.	1911-18	25.75 pair
3633E	Emergency brake lever trim only, flat steel, non-original	1911-18	7.50 each
3625AS	Pedal trim only, stamped steel, as original.	1919-25	15.50 pair
3633	Emergency brake lever trim only, stamped steel, as original	1919-25	2.75 each
P189TRIM	I Floor board lever trim, flat steel. For Ruckstell shift lever only	1909-27	10.50 each
3625BS	Pedal trim only, stamped steel, as original.	1926-27	15.85 pair
3633D	Emergency brake lever trim only, stamped steel, as original.	1926-27	3.50 each





3547





FLOORBOARD DRAFT DEFLECTOR

Floorboard draft deflector, attaches below the floorboards to keep hot (or cold) air from coming up through the three pedal slots, powder coated black. 1926-27 6.95 each 1926-27 1.35 set

3631DDR Rivet set for mounting draft deflector. Set of 4.

3631DD

FLOOR BOARD JOINING PLATE

Floorboard joining bracket. Holds the two floorboard pieces that form the angle by the bottom of the pedals together on closed cars and trucks. Steel, 3 per car.

FLOOR BOARDS

These are the best quality floor boards available for Model T Fords. They are exact reproductions, to the original Ford specifications and fit like the originals. Made locally in the USA

All floorboards are available in hardwood, which is what Ford originally used, or a furniture grade birch plywood which is an economical alternative to the hardwood boards.





Tech Tip: Originally finished in a semi-flat black paint. (Closed car and truck floorboards use three metal brackets to fasten them together. Part#3626BR if you need to replace yours.)









3626ARDH









3626BQH 3626AQH1 3626AQH2

Front Roadsters and Touring Car Floorboards Sets **Plywood**

	Hardwood		
3626ORH	Roadster and Touring	1909-10	149.95
3626TRH	Torpedo roadster	1911	224.95
3626-12H	Touring with 4 doors	Early 1912	149.95
3626EH	Roadster and Touring	1911-14	149.95
3626AQH1A	Roadster and Touring, V	With slot for speeds	someter
	cable	1915-18	149.95
3626AQH1B	Roadster and Touring, V	With NO slot for sp	eedometei
	cable	1915-18	149.95
626AQH2	Roadster and Touring	1919-25	149.95
3626BQH	Roadster and Touring	1926-27	149.95

3626E	Roadster and Touring	1911-14	114.95
3626AQ1	Roadster and Touring, Wi	th slot for	
	speedometer cable	1915-18	114.95
3626AQ1B	Roadster and Touring, Wi	ith NO slot fo	r
	speedometer cable	1915-18	114.95
3626AQ2	Roadster and Touring	1919-25	114.95
3626BQ	Roadster and Touring	1926-27	114.95

Rear Touring Car Floorboards Sets

3626ERDH	Touring	1913-19	74.95
3626ARDH	Touring	1919-25	110.95
3626BRDH	Touring	1926-27	114.95

Hardwood

Plywood

3626ARD	Touring	1919-25	54.95
3626BRD	Touring	1926-27	110.95

Used and NOS Parts Call for Availability



Technical Support 978-939-5500



Front Coupe and Tudor Sedan Floorboards Sets





3626TFH





1924-25

12.50

Hardwood

3626TUSH	

	2242 42 11 0 0 42				<u> </u>		
3626CE1H	Coupelet	1915-18	149.95	3626CE1	Coupelet	1915-18	114.95
3626CE2H	Coupe, used on cars made before cl	hange to hi	gh	3626CE2	Coupe, used on cars made before	e change to	
	engine head	1918-19	149.95		high engine head	1918-19	114.95
3626CEH	Coupe	1919-23	149.95	3626CE	Coupe	1919-23	114.95
3626CAH	Coupe and Tudor	1924-25	149.95	3626CA	Coupe and Tudor	1924-25	114.95
3626CBH	Coupe and Tudor	1926-27	149.95	3626CB	Coupe and Tudor	1926-27	114.95
3626TUSH	Floorboard that is located at the bo	ttom of the	front under seat	storage area	a. Made form hardwood.	1926-27	140.00

Center and Rear Tudor Sedan Floorboards Sets

Hardwood **Plywood** Tudor Sedan Rear, half lap joint Tudor Sedan Rear, half lap joint 3626TF1H 1924-25 114.95 3626TF1 1924-25 74.95 Tudor Sedan Rear, NO lap joint Tudor Sedan Rear, NO lap joint 3626TF2H 1924-25 114.95 3626TF2 1924-25 74.95 Tudor Sedan Rear - 1 Piece version 1926-27 114.95 Tudor Sedan Rear - 1 Piece version 1926-27 3626TFH 3626TF 74.95 3626TF3H Tudor Sedan Rear - 2 Piece version 1926-27 114.95 3626TF3 Tudor Sedan Rear - 2 Piece version 1926-27 74.95 3626TCH Tudor Sedan Center 1926-27 114.95 3626TC Tudor Sedan Center 1926-27 74.95 17549-COV Tudor Sedan, Rear Cross Member Housing Anti-Rattler for Tudor Sedans. This is a cardboard panel that covers the floor under

Front Center Door Sedan Floorboards Sets

	<u>Hardwood</u>					<u>Plywood</u>	<u></u>	
3626CDH1	Center Door Sedan	1915-18	149.95		3626CD1	Center Door Sedan	1915-18	114.95
3626CDH	Center Door Sedan	1919-22	149.95	3	3626CD	Center Door Sedan	1919-22	114.95
3626CDAH	Center Door Sedan	1923	149.95	3	3626CDA	Center Door Sedan	1923	114.95

NOTE: The rear floor boards are not available at the time this catalog went to press. Call for current availability.

Front Fordor Sedan Floorboards Sets

the rear seat. This panel is a copy of an original.

	<u>Harawooa</u>				<u>Piywood</u>	
3626CAFH	Fordor Sedan	1923-25 14	44.95	3626CFA	Fordor Sedan	1923-25 114.95
3626CBFH	Fordor Sedan	1926-27 14	44.95	3626CBF	Fordor Sedan	1926-27 114.95

Rear Fordor Sedan Floorboards Sets

Hardwood

84

These are all hardwood floor board sets. NOTE: If you need the boards that fasten permanently to the body they are also available, you need to order them separately Part# 16020, 16022A and 16022B.

3626CRH1	Fordor Sedan Rear, hardwood. Does not include part# 16020 or 1622A	1923-24	39.95
3626CRH2	Fordor Sedan Rear, hardwood. Does not include part# 16020 or 16022A.	1924-25	39.95
3626CRH3	Fordor Sedan Rear, early 1926 (for cars that had two individual boards that run half way across the floor	or plus the battery	cover),
	hardwood, Does not include part# 16022B.	Early 1926	39.95
3626CRH4	Fordor Sedan Rear, late 1926-27 (for cars that had a the boards on the passenger's side that run half wa	y across the floor j	oined
	together with 2 cleats mounted on the bottom, hardwood. Does not include part# 16022B.	Late-1926-27	59.95
16020	Floorboard that screws permanently under rear of the front seat riser, hardwood	1923-25	24.95
16022A	Floorboard that screws permanently under the front of the rear seat riser, hardwood	1923-25	24.95
16022B	Floorboard that screws permanently under the front of the rear seat riser, hardwood	1926-27	24.95

Order Phone 9-5:30 EST 800-T-PARTS-1 (800-872-7871)



Order Online www.modeltford.com

Battery Trap Doors, Sold Separately, Hardwood

			•
16112A	Fordor battery trap door, half lap joint	1923-24	59.95
16112B	Fordor battery trap door, no half lap joint	1924-25	59.95
16112C	Fordor battery trap door	1926-27	59.95
10645	Coupe battery trap door	1919-25	49.95
57319A	Coupe battery trap door	1926	74.95
57319B	Coupe battery trap door, 37-3/4"	1926	114.95
57319C	Coupe battery trap door, 22-13/16"	1926-27	74.95
10074	Center door	1919-23	45.95
5308	Roadster battery trap door	1920-25	33.95

Ton Truck, Closed Cab Floorboards

Hardwood

3626CCAH	Ton truck, closed cab	1924-25	149.95
3626CCBH	Ton truck, closed cab	1926-27	149.95



TT Open C-C	Plywood	TT Closed Ca	Cab	
3626CCA	Ton truck, closed cab	1924-25	114.95	
3626CCB	Ton truck closed cab	1926-27	114 95	

Plywood

Ton truck, open C-Cab

Ton truck, open C-Cab

Ton Truck, Open C-Cab Floorboards

Hardwood 3626COAH Ton truck, open C-Cab 1923-25 149.95 149.95

3626COBH	Ton truck, open C-Cab	1926-27
		6



3624D



3626COA

3626COB



1923-25 114.95

114.95

1926-27

FLOOR MATS White Floor Mats

3624DW

3624DW Front mat, open car, WHITE rubber. 30-1/2" wide x 28-1/4" tall 1909-14

3676A

50.00 each 3676B

Ford

3676C

Early Rear Cocoa Fiber Mats, With bound edges

3676A	Cocoa rear mat, excellent reproduction 31" X 32".	1909-10	69.95 each
3676B	Cocoa rear mat, excellent reproduction 28" X 30".	1911-21	68.95 each

Black Rubber Floor Mats

These Ford Script mat are made of heavy duty black rubber.

3624D	Front floor mat, open car, rubber. 30-1/2" wide x 28-1/4" tall 1909-14 31.50 each
3624E	Front floor mat, open car, rubber, these mats are correct for 1915-24 only, they drop in on 1925 floor but leave a gap at the top. There are no mats being reproduced for 1925 that will fit exactly. 35-3/4" wide x 27-3/4" tall. The tapered top edge is 23-1/2" wide 1915-25 39.50 each
3624F	Front floor mat, open car, rubber. 33-1/4" wide x 29-1/4" tall. Top edge is 30-3/4" wide 1926-27 32.50 each
3676C	Rear mat, open car, rubber. 28-1/2" wide x 19-1/4" tall. 1916-25 25.95 each
3676D	Rear mat, open car, rubber. 41-1/4" wide x 20-1/4" tall. Top edge is 40" wide 1926-27 28.95 each

CARPET SETS, Closed cars



3676D



PEDAL BOOTS

These accessory boots will Cut down drafts, heat, and noise, black leatherette.

3677	Pedal boot only.	1909-25	26.50	each
3677B	Pedal & emergency lever boot.	1909-25	28.50	each
3677A	Pedal boot only.	1926-27	26.50	each
3677C	Pedal & emergency lever boot.	1926-27	28.50	each

FIREWALL BRACKETS

3639MB	Firewall bracket bolt, nut and washer. Brass. Mounts bra			
	1-5/16" x 28 tpi.	1909-10	4.10	each
3640-41A	Firewall to frame brackets. Fits all body styles	1909-10	155.95	pair
3640-41T	Torpedo and open runabout firewall to frame bracket, pair	1911	169.95	pair
3640-41B	Firewall to frame bracket, pair. Fits all body styles	except	torpedo	road-
	sters.	1911-16	79.95	pair
3640-41BBR	Firewall to frame brackets, polished solid Brass, accessory.	1911-16	149.00	pair
3640C	Firewall (dash) brackets for wood firewall.	1917-23	13.50	pair
3640D	Firewall (dash) brackets. For steel firewall (1926-27 style)	1923-27	13.50	pair
3640MB	Firewall Bracket to Frame Bolt set. These are the bolts that n	nount the	firewall br	acket
	to the frame.	1909-16	9.00	set
3640MB2	Firewall Bracket to Frame Bolt set. These are the bolts that n	nount the	firewall br	acket
	to the frame.	1917-27	9.00	set
3645	Bolt set, mounts firewall to 3640-41 brackets.	1911-16	3.95	set
3651	Firewall to floorboard riser bracket (butterfly).	1911-16	20.75	each
3652	Bolt set, for mounting. For firewall to butterfly brackets.	1911-16	2.95	set



3634DB	Dash brackets, brass, for 2 piece dash.	1909-11	25.95	set
3634DBMB	Dash bracket mounting screw and nut set, (round head),			nting
	3634DB, 13 piece.	1909-11	5.00	set
3634DW	Dash to windshield brackets, brass. Holds windshield	ield frame	to the	fire-
	wall.	1909-11	18.50	set
3635DWBR	Dash to windshield brackets, brass. Holds frame to the firew	all.1912-14	18.50	set
3635MBR	Dash bracket mounting screw and nut set, (round head),	brass, use	for mou	nting
	3634DW and 3635DWBR, 8 piece set.	1909-14	4.00	set
3635NOR	Dash bracket mounting nut set, Original style. These brass	nuts hold th	ne brass v	vind-
	shield brackets to the firewall. They are a special thread a	nd size nut.	Set of 4.	Used
	with part# 3634DW and 3635DWBR.	1913-14	27.95	set
3635DWS	Dash to windshield brackets, steel.	1912-14	32.75	set
3635MS	Dash bracket mounting screw and nut set, (round head)	, steel, use	for mou	nting
	3635DWS, 8 piece.	1912-14	2.50	set

DEPOT HACK, WINDSHIELD

3636DP Depot hack wood firewall to windshield brackets, with oil side light mounts, for use with 1917-22 open car windshield 1917-27 142.95 pair 7818-19W Windshield Hinges for Wooden Windshields. Used on depot

hack and wooden truck bodies. Stamped steel, Powder Coated Black

1909-27

115.00 each

BODY SIDE SUPPORT BRACKETS

2599-2600 Side Body Brackets. Supports the side of the body.

Mounts in front of the doors, by the hinges. Used on
Torpedo Roadsters only. These steel iron brackets have
the part numbers cast right into the brackets as original.

1911 295.00 pair







3640C



3640D





SIDE LIGHT BRACKETS

3657MB	Bolt, nut and washer, brass, mount sidelight brackets to firewall, 4 per car. 1909-12 3.95 each
3657MS	Bolt, nut and washer, steel, for sidelight brackets to firewall 1913-14 1.25 each
6597	Castellated nut, brass. Special shape slotted nut for mounting oil lights, 3/8-24 thread,
0371	originally painted black on most cars. 1915-18 3.95 each
6597B	Castellated nut, steel. For mounting oil lights 1919-27 3.95 each
3655-6T	Side lamp brackets, UNPOLISHED BRASS, for torpedo roadster and open runabout.
	Correct for cars made BEFORE 2/15/11. Early 1911 124.95 pair
3655-6TS	Side lamp brackets, CAST STEEL, for torpedo roadster and open runabout. Correct for
	cars made AFTER 2/15/11. Late-1911 124.95 pair
3655-6B	Side lamp brackets, black, countersunk holes. 1911-12 39.95 pair
3655E3	Side light brackets, Laser cut, Made to original specifications. Excellent Reproduction
	Black gloss powder coated. Can be Brass plated for car made in Late 1910 to Feb. 14,
	1911 1911-12 69.95 pair
3655AQ	Side light brackets, Laser cut, Made to original specifications. Excellent Reproduction
	Black gloss powder coated. 1913 69.95 pair
3655BQ	Side light brackets, Laser cut, Made to original specifications. Excellent Reproduction
	Black gloss powder coated. 1914 69.95 pair
3655AS	Side lamp brackets, black, pair. Mounts to windshield posts. 1923-25 32.75 pair
3655BS	Side lamp brackets, touring or roadster, pair. Mounts to windshield
	posts. 1926-27 55.00 pair
3655SE	Side lamp brackets, sedan, pair. 1915-27 48.95 pair
3655DE	Side lamp brackets, truck or depot hack, pair. 1915-27 49.95 pair











6597











TAIL LIGHT BRACKETS + LICENSE PLATE BRACKETS

3660D

3660TL Accessory tail light bracket. A great safety item! This bracket attaches to the top saddle arms on any touring or roadster and allows you to easily mount electric tail lights or turn signals (part# 6593TL-R). Made of ductile iron and powder coated 1909-27 black 72.95 each Tail light bracket, 1909-1911 coupe and 1912 delivery 1909-12 111.95 each 3660CPE 1909-12 Tail lamp bracket, roadster or touring, iron as original 20.75 each 3660 3660ABR Tail lamp bracket, roadster or touring, polished brass. 1909-12 38.95 each 3660BR "Neverout" tail lamp and license bracket, brass. 1909-16 99.95 each 3660Ci "Neverout" tail lamp and license bracket, to be painted black. 1909-16 78.95 each 27.50 each 3660B Tail lamp bracket, touring. 1913-14 3660BBR Tail lamp bracket, touring, polished brass. 1913-14 42.95 each 5267 Tail Light Bracket, Coupelet 1915-17 69.95 each 3660C Tail lamp and license bracket touring and sedan 1915-19 49.95 each 3660D Tail lamp and license bracket, roadster. 1915-19 32.95 each 3660DP Roadster pickup drop tail lamp bracket. 1925-27 64.50 each 8785L Fender to tail light bracket, Left. Use with backing plate #8785PL. Mounts 26-27 Ford Drum style stop light or reproduction light #8786CX. 1926-27 19.50 each 8785R Fender to tail light bracket, Right, use with backing plate #8785PL. Mounts 26-27 Ford Drum style stop light or reproduction light #8786CX. 1926-27 10.50 each Backing plate, for use the brackets Part# 8785R and 8785L. Mounts 26-27 Ford Drum 8785PL style stop light or reproduction light #8786CX. 1926-27 8.50 each.

3655DE 3655DE 3655AS 3655AS 3655AS 3660CPE 3660B 3660BBR 3660BBR 3660ABR 8785PL

3665

3660DP

3663-4

HEADLIGHT BRACKETS

The following brackets measure 7" between the forks, from center to center.

3663-64	Gas headlight brackets, (forks)	1911-14	99.50 pair
3663-4BR	Gas headlight brackets, (forks), polished brass.	1911-14	148.95 pair
3665	Nut for headlight brackets and bucket with post. Castle nut.	1909-25	1.15 each

NOTE: For more brackets -

- See listings in areas that the brackets are used on the car.

LICENSE PLATE, CRANK HOLDER and ANTI-THEFT ACCESSORY

Front license plate and starting crank holder, solid brass, available polished or unpolished.

This is a copy of an original accessory made during the era of the Model T. Looks good on your car and is a interesting conversation piece.

This bracket was also designed to act as an anti-theft device. The U-Arm on the top lowers to hold the crank and has a place for a padlock to prevent the crank from being able to be used.

Designed to work the 1909-1921 Model T's that have the 2 U-bolts holding the front spring. It attaches to the U-Bolt nuts.

Made of solid brass, Manufactured in the USA.

3664CHPO Front license plate, crank holder and anti-theft accessory. Polished brass. 1909-21 144.95 each

3664CH Front license plate, crank holder and anti-theft accessory. Unpolished brass, you can paint or buff and polish it. 1909-21 114.95 each

FRONT LICENSE PLATE BRACKETS

3664BR Brass front license plate bracket, highly polished brass, one piece style. For the early 2 U-bolt style motor mounts. (NOTE: Will not work with the later single style U-bolt.) 1909-21 68.50 each 3664E Front license bracket, 2 piece. Original style. Mounts on the 2 U-bolts that hold the front

spring 1909-21 3.75 set

3664 Front license bracket, 1 piece. Original style. Mounts on nuts of front motor

mount. 1922-27 4.25 each

Front license bracket for headlight bar, complete set of 2 clamps. Black powder coated

steel 1926-27 3.95 set

3664BSS Front license bracket for headlight bar, complete set of 2 clamps. Polished stainless Steel, accessory 1926-27 6.95 set

LICENSE PLATE BOLTS "Safety Reflectors"

Great safety item. Used for fastening license plates and tags on cars, (or anything!) Corrosion resistant hardware. Make your car more visible on the way home at night.

REFL-R Red Reflector license plate bolts with wing nuts. Head of bolt is a reflector. 1909-27 1.25 pair

REFL-A Amber Reflector license plate bolts with wing nuts. Head of bolt is a reflector. 1909-27 1.25 pair

A-LFR License plate frame, This frame has a chrome finish with a black background. The top sports the official Model T era Ford wings logo. The bottom reads "Ford MODEL T".

Great for plates on your T, modern car or as a gift.

15.95 pair

FRONT SPRINGS

3800	Front spring, "Tapered Leaf", 7 leaf, with bushings and spring	clamps, ex	cellent i	epro-
	duction of original spring.	1909-17	225.00	each
3800CL7	Front spring, seven leaf, high arch, "clip end" spring.	1917-25	209.95	each
3800CL6	Front spring, six leaf, high arch, "clip end" spring, roadster only	.1923-25	305.00	each
3800CL8	Front spring, eight leaf, low arch, "clip end" spring.	1926-27	195.95	each
3800CL9	Front spring, nine leaf, high arch, "clip end"	spring,	Ton	truck
	only.	1925-27	209.95	each
3800RV	Reverse eye front main leaf spring for a speedster. Original ac	cessory, des	signed to	low-
	er the front end on a speedster.		126.25	each
3800NS	Shackle and spring castellated nut set. 18 piece	1909-27	17.95	set







SPRINGS

REAR SPRINGS

3824TPR8	Rear "Tapered Leaf" 8 leaf spring	1909-18	675.00	each
3824TPR7	Rear tapered 7 leaf spring 1911 for torpedo roadsters	1911	570.00	each
3824WT	Wide Track Rear "tapered leaf", 8 leaf spring, wil	l fit wide	track	cars •
	on <u>l</u> y.	1909-17	489.95	each
3824CL8	Rear spring, 8 leaf, all new, "Clip End". Original for all body			
	depot hacks which used part# 3824CL9, (and some 1923-25 on all bodies.	, ,	but will 390.00	
3824CL9	Rear spring, 9 leaf, "clip end" all new, for sedan and trucks		and p 410.95	
3824CL10	Rear spring, 10 leaf, "clip end" all new, for depot hacks and wooden bodies		ks and 1 450.95	-
3824RVA	Reverse eye rear main leaf only, this is the bottom leaf only that	it is designe	d to low	er the
	rear end on a speedster. Original accessory, Replaces just t	he bottom le	eaf of a	stock
	spring	1909-25	129.95	each
3824RVB	Reverse eye rear main leaf only, this is the bottom leaf only that	•		
	rear end on a speedster. Original accessory, Replaces just t			
	spring	1926-27	129.95	each
3824TT	Ton Truck rear nine leaf springs, clip end. Set of 2	1918-27	525.00	pair

GRAPHITE SPRING PAINT

3800P Graphite Dry film lubricant/coating, brush-on between spring leafs to lubricate them.

(Also called Slip-Paint). 1 quart. 1909-27 31.25 quart

SHACKLES - 1909-17

All these 1909-17 sets are duplicates of the original spring shackles, made in USA. Show Quality. Sets includes shackles, castle nuts and cotter pins. (Bushings and oilers sold separate, oilers part# 3817, front bushing Part# 3820 and rear bushings Part# 3844))

3813-40	"Mae West" shackles, set of 4 for front & rear springs	1909-12	239.95	set
3813F	"Mae West" shackles, set for front spring ONLY.	1909-12	122.50	set
3840R	"Mae West" shackles, set for rear spring ONLY	1909-12	122.50	set
3813-40B	"Figure 8" shackles, set of 4, for front & rear springs	1913-17	239.95	set
3813BF	"Figure 8" shackles, set for front spring only.	1913-17	122.50	set
3840BR	"Figure 8" shackles, set for rear end only	1913-17	122.50	set

FRONT SHACKLE SETS - 1917-27

Front shackle set, L-style. Original looking when on car, but not made with same process as originals. This style was originally used from 1917-1922 but can be used on all cars. Set Includes shackles, bushings, nuts and cotter pins. 1917-22 34.95 set

3813B-OR Shackle and bushing set, original style U-shaped front shackle set with bushings, nuts, and hanger bar, original design correct for show cars 1923-27 115.95 set

3813LBR Front shackle set, replacement L-Style, Tapped for modern zerk grease fittings to allow easier greasing. Set includes shackles, bushings, nuts and zerk grease fittings

1917-27 49.85 set

3813BRE Front shackle set, non-original U-style. A less expensive alternative to the original style shackle sets. Includes shackles, bushings, nuts + cotter pins. 1909-27 26.95 set

REAR SHACKLE SETS - 1917-27

3840B Rear shackle set, L-style, Original looking when on car, but not made with same process as originals. This style was originally used from 1917-1922 but can be used on all cars. Set Includes shackles, bushings, nuts and cotter pins. 1917-22 36.50 set

3840B-OR Shackle and bushing set, U-shaped rear shackle set with bushings, nuts, and hanger bar, original design correct for show cars. 1923-27 115.95 set

3840LBR Rear shackle set, L-Style. Tapped for modern zerk grease fittings to allow easier greasing. Set includes shackles, bushings, nuts and zerk grease fittings

1917-27 52.95 set

3840BRE Rear shackle set, non-original U-style. A less expensive alternative to the original style shackle sets. Includes shackles, bushings, nuts + cotter pins. 1909-27 27.95 set





3813BRE 3840BRE

89

3813B-OR

FRONT SPRING PARTS

3809	Front spring clip castle nut. 4 per car, for front spring U-bolt	1909-20	1.15 each
3076C	Front spring clip castle nut. 2 per car, for front spring U-bolt	1921-22	1.65 each
3810U	Front spring clip bar, USED.	1921-27	17.50 each
3811	Front spring tie bolt and nut, square headed bolt and square center hole on the spring leafs and holds the spring together		s through the .95 each
3811C	Front spring tie bolt and nut, square headed bolt and square center hole on the spring leafs and holds the spring together		s through the .95 each
3811N	Square nut only for front spring tie bolt, 3811C	(fits both 1909-27	3811 and .20 each
3814U	Front shackle hanger bar, USED.	1923-27	6.00 each
3815	Front spring hanger castle nut.	1909-27	.70 each
3817	Brass shackle oiler, for early cars, 12 per car. 1/8" pipe thread	1909-17	7.50 each

Lang's Tech Tip: When installing the bushings into the new perch, a slight bevel may have to be ground on the edge of the bushing to start the perch into the hole.

V *				
3818B	Front spring perch, right.	1919-27	36.95	each
3819B	Front spring perch, left.	1919-27	36.95	each
3818T	Perch removal tool, knock off tool that protects threads when	pressing or l	hammerir	ng out
	front perch. Also used as knock off rear wheel puller	1909-27	3.50	each
3820BR	Front spring bushings, brass.	1909-13	7.25	each
3820	Front spring bushings, steel, set of 4.	1909-27	1.95	set
3820-44T	Shackle and spindle arm bushing driver, used to remove and	l install new	front and	d rear
	bushings.	1909-27	14.75	each
3821	Front spring perch nut.	1909-19	1.25	each
3821B	Front spring perch nut. (Tapered bottom)	1919-27	4.75	each
3823L	Front spring pad, leather as original. This leather pad fits	between spr	ing and	frame
	cross member	1909-20	5.85	each
3823	Front spring pad, rubber, as original. This rubber pad fits between	een spring a	nd frame	cross
	member (Can be used on all years)	1921-27	1.30	each
3847B	Front spring clamps with bolts and nuts, set of 2.	1916-27	3.95	set
3847X	Front spring clamp square head bolts and nuts.2 bolts and 2 nu	uts 1913-14	2.50	pair
3847R	Rivet for early T front spring clamp, 2 per car	1909-12	.75	each
	·			

REAMER, FRONT and REAR SPRING BUSHING

3820-44R Reamer for Front and Rear spring shackle bushings. This hand reamer is for both the par# 3820 front spring bushings and #3844 rear spring bushings 1909-27 99.95 each

SPRING OILERS

3817	Brass oiler, twist type, used on spindles, tie rod bolt and sl	hackles (12 per ca	r) 1/8" pipe
	threads.	1909-16	7.50 each
3846	Spring and perch oiler, flip top press in style, steel. Fits	into a 5/16" hole	Note: Oil-
	er part# 2715D fits into a 3/8" hole. Used on springs a	perches and 1926-	27 rear hub

1917-27

1.00 each

FLIP TOP OILER SETS

brake cams.

38468	Other set, flip top, press in style, plated steel as original, co			, ,
	large oilers for spindle and tie rods bolts and 8 small of	oilers for front an	ıd rear sp	ring
	shackles.)	1917-25	9.60	set
3846SB	Oiler set, flip top, press in style, plated steel as original, co	omplete 14 piece	set for ca	ır, (4
	large oilers for spindle and tie rods bolts and 8 small of	oilers for front an	id rear sp	ring [*]
00	shackles, plus the 2 hub cam oilers)	1926-27	11.75	set
90				















REAR SPRING PARTS

3834	Rear spring clip castle nut. 4 per car, for rear spring U-bolt	1909-27	1.65	each
3835	Rear Spring Clip Bar, Steel. Mounts on the threaded end of	the spring U-l	bolts ar	nd the
	leaf spring into the cross member. Two per car	1909-27	7.25	each
3838OR	Rear spring tie bolt and nut with special original style thick			
My	This bolt is made longer than the original to make it easier			
SVEN	length. NOTE: This thick head bolt is original for 1909-19			
MA	years. 2-15/16" shank	1909-27		each
3838	Rear spring tie bolt and nut, square headed bolt and squ			
	the center hole on the spring leafs and holds the			
	shank	1909-25		each
3838B	Rear spring tie bolt and nut, square headed bolt and squ			_
	the center hole on the spring leafs and holds the			
	shank.	1926-27		each
3838N	Square nut only for rear spring tie bolt,	(fits both	3838	and
20.427	3838B	1909-27		each
3842L	F & F,	etween top	leaf	and
	frame	1909-20		each
3842	Rear spring pad, rubber, as original, Can be used on all years	1921-27		each
3844	Rear spring bushings, set of 4.	1909-27	2.70	set
3844BR	Rear spring bushing, brass.	1909-13	5.50	each
3844S	Bushing set for springs and tie rod ends, steel, 10 piece. Inc	cludes 4 front	spring	bush-
	ings Part# 3820, 4 rear spring bushings Part# 3844, and 2	tie rod end bu	ıshings	Part#
	2714	1909-27	6.50	set
3845N	Rear spring perch castle nut, this is a special low profile cast	le nut. It holds	the per	rch to
	backing plate	1909-25	3.00	each
3848R	Rivet for early T rear spring clamp, 2 per car	1909-12	.95	each
3848B	Rear spring clamps, set of 2	1918-27	5.75	set



STARTING CRANK

390KIT Starting crank rebuilding kit, includes crank sleeve, crank pin, crank spring, and handle spring. 1909-27 3.75 kit

LEATHER CRANK HOLDERS

3900BRN	Leather crank holder, natural/brass buckles.	1909-16	26.95	each
3900BR	Leather crank holder, black/brass buckles.	1909-16	8.50	each
3900	Leather crank holder, black/nickel buckles.	1917-25	8.50	each
3900A	Leather crank holder, black/nickel buckles.	1926-27	8.50	each

CRANK HANDLES AND PARTS

	r r ·	
3901B	Starting crank handle with pin and nut, black plastic as original. High Quality Reprodu	c-
NEV	tion. 1906-11 39.95 eac	:h
3901A	Starting crank handle with pin, aluminum as original. High Quality Reprodu	c-
NEV	tion. 1911-14 29.95 eac	:h
3903	Crank sleeve. Rolled steel bushing that is pressed into the front of the engin	ne
	pan. 1909-27 2.20 eac	h
3905	Starting crank ratchet pin, holds the ratchet onto the crank 1909-27 .50 eac	h
3905SN	Snap on crank pin, accessory. Makes changing a crank easier. 1909-27 6.95 eac	h
3906	Ratchet for starting crank Mounts at end of crank handle. Engages against the pin in the	ne
	crank pulley. This is an item that wears out and makes it dangerous to crank. (Par	t#
	3040 or 3040B) 1909-27 19.95 eac	h
3908	Starting crank spring. fits on hand crank and holds the crank away from the	ne
	motor 1909-27 .85 eac	h
3909	Starting crank handle spring. 1915-22 .80 each	h















3908

91

RADIATORS


Lang's Tech Tip: Before installing new radiators, check the distance between the two mounting bolts on the frame to make sure the frame is not spread open. The distance from the center to center of the two radiator mounting bolts should be 21-1/2" Most frames have spread open 1/4" to 1/2" and this is enough so it will ruin the radiator if not corrected. To repair frame unbolt and drop front spring, loop heavy chain through cross member around both side rails and securely bolt together above from cross member. Place bottle jack on top of front cross member and jack chain up to pull in the side rails of the frame. Do not bolt chain to the radiator mounting studs holes because it will damage the front cross member rivets.

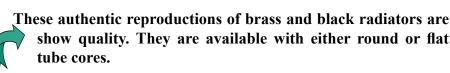




Features are common to all the Model T radiators:

- Three piece polished brass tank construction
- Internal brass baffle plate to prevent loss of coolant (not stock but suggested)
- Six fins of tellurium copper per vertical inch
- Rust proof red brass casting bottom outlets and upper inlets
- 1/8" 27 NPT tapped outlet to accommodate period correct petcocks
- Brass radiators includes the 10% Ford licensing Fee.
- · Handcrafted in the USA
- · About in January of 1911, Ford drilled a choke rod hole in the lower part of the front trim. This hole is not pre-drilled, it varies depending on when the car was made. The location of the hole is noted for reference. see "Choke Rod location" on page 94





ROUND TUBE RADIATORS

The original style round tube core radiators are duplicates of the original ones used on Model T Fords and are recommended for show cars and owners who want everything "correct" on their car. They have drawn copper tubes for more efficient heat transfer than original seamed brass tubes

FLAT TUBE RADIATORS

The modern style flat core radiators offer more efficient cooling and are recommended for speedsters and cars used in parades or for long tours on hot days. Both styles are made in USA. The elongated "flat" tube core design increases heat transfer surface area and provides improved cooling capacity. The tubes are staggered for airflow disruption.

PLEASE NOTE: Orders are taking 4-6 weeks to be filled, Please plan ahead.









CORE

NRS 1906-09 BRASS RADIATORS

The Model N was introduced in 1906. Built to compete directly against the curved dash Oldsmobile, Ford produced some 7,000 in 1906 and ended the year as the nation's leading auto producer. As the Model N evolved into the Model R and Model S, the radiator evolved as well. Some Model N, R and S radiators used cores constructed of spiral fins on copper tubes, part# 3926NRS-SF, and some used the more conventional brass seamed tubes on 1" centers, part# 3926NRS. These radiators have the earlier Ford "winged" script on top tank, a three part brass top tank and have the water pump in the core. Includes 10% Ford licensing fee. Handcrafted in the USA.

3923NRS 3923NRS-SF

Brass round tube radiator, 4 row, 1/4" round copper tubes 1906-08 call on price Model R, and Model S brass radiator with core constructed of 3/8" Round copper tubes with spiral fins 1906-08 call on price



Order Phone 9-5:30 EST 800-T-PARTS-1 (800-872-7871)



Order Online www.modeltford.com









1909-1910 RADIATORS

The following information on the earliest 1909 Fords has been provided by customers. The Engine numbers listed are approximations. If you have information that differs please let us know. #001-#299 are available with or without an early Ford "winged" script stamped in the top shell

#001-#499 had a polished brass shell that was hand formed to fit over the radiator. No seams were visible on the upper tank

#001-#2500 engines came with a water pump and had a radiator adapted for use with it.

- One piece drawn brass bottom tank with relief for crank
- Bottom casting had smaller flange and differs from later 09-10's
- Upper inlet casting has the fluid entering the backside of the tank.
- 1-13/16" spun brass fill neck without rivets.
- Brass tube for carbide gas powered lights is soldered to the lower tank
- No support bar through the core.

#2501 and higher did not use a pump as Ford had switched to the thermal siphon system

- Early style Ford "winged" script stamped in the top tank
- A brass support bar was "added" to the core on June 30, 1910. Please indicate if the bar is needed when ordering.
- 1-13/16" spun brass fill neck without rivets
- Solid polished brass sidewall without hole for gas line, the choke rod was routed between the fins of the radiator.

*See "Features are common to all the Model T radiators:" on page 92.

EARLY 1909 BRASS RADIATOR

3923RE Brass round tube radiator. used with some engine numbers 001-499. Has the original style hand formed, polished brass shell over the radiator tank with no visible seams. Available with or without early Ford "winged" script stamped in the shell. Please indicate if you want the radiator made with NO Script when order-

ing. Early 1909 call on price

3923R-WP Brass round tube radiator. Used on most the first 2500 cars that were used with a factory engine water pump and without the brass shell Early 1909 2499.00

LATE 1909-10 BRASS RADIATOR

Early winged Ford script, 1-13/16" filler neck without rivets, includes carbide tube soldered to lower tank.

3923R Brass round tube radiator, original style core. 1909-10 1350.00 3923F Brass flat tube radiator, modern style core. 1909-10 1299.00

1911-12 RADIATORS

- Includes brass support bar through core
- Later "Ford" script without "Made in USA" stamped in the face panel of the top tank. ("Made in USA" under "Ford" script was added about April 16, 1912.)
- 2-1/2" spun brass fill neck without rivets, Beginning in about October, 1911 holes for rivets which secure the filler neck to the top tank were added.
- Single piece die stamped top wrapper without welded construction found on earlier reproductions
- Ford Motor Company plate, "Detroit, Michigan" embossed on plate soldered to the back tank. "Made in Canada" Ontario plate available upon request.
- Solid polished brass sidewall without hole for gas line and Contoured front trim pieces
- Brass tube for carbide gas powered lights is soldered to the lower tank
- *See "Features are common to all the Model T radiators:" on page 92.
- 3923AR-11 Brass round tube radiator, original style core, 2-1/2" spun brass fill neck without rivets. Later "Ford" script 1911 1172.00
- 3923AF-11 Brass flat tube radiator, original style core 2-1/2" spun brass fill neck without rivets.

 Later "Ford" script 1911 1107.00
- 3923AR-12 Brass round tube radiator, original style core, 2-1/2" spun brass fill neck with 3 rivets.

 Later "Ford" script with "Made in USA" (Available without the "Made in USA" upon request)

 1912 1172.00
- 3923AF-12 Brass flat tube radiator, modern style core. 2-1/2" spun brass fill neck with 3 rivets,
 Later "Ford" script with "Made in USA", (Available without the "Made in USA"
 upon request) 1912 1107.00





EARLY "WINGED" FORD SCRIPT









3923AR

CHOKE ROD INFORMATION

Lang's Tech Tip: In December of 1910 Ford Model T's started using a choke rod that was routed between the fins of the radiator. Then in January of 1911, Ford drilled a choke rod hole in the lower part of the front trim. This hole is not pre-drilled, you will have to make it yourself. The location of the hole is shown in this diagram.

1913-14 RADIATORS

- Brass tube for carbide gas powered lights is soldered to the support bar.
- Polished brass sidewall with extruded hole for carbide gas line
- Contoured front trim pieces
- Includes brass support bar through core
- Later "Ford" script with "Made in USA" stamped in the face panel of the top tank.
- 2-1/2" spun brass fill neck with 3 rivets
- Ford Motor Company plate, "Detroit, Michigan" embossed on plate soldered to the back tank. "Made in Canada" Ontario plate available upon request.
- *See "Features are common to all the Model T radiators:" on page 92.

3923BR	Brass round tube radiator, original style core.	1913-14	1275.00	each
3923BF	Brass flat tube radiator, modern style core.	1913-14	1200.00	each

1915-16 BRASS RADIATORS

The only change made to the 1915-16 radiator when compared to the earlier 1913-14 style resulted from Ford's change to electric lights. A straight brass tube for the electric headlight wire replaced the carbide gas tube.

3923CR	Brass round tube radiator, original style core.	1915-16	1275.00	each
3923CF	Brass flat tube radiator, modern style core.	1915-16	1200.00	each



CHOKE ROD

LOCATION

5/32" Punch

1913-1915 RADIATORS

1917-27 BLACK RADIATORS

Lang's Tech Tip: How to determine the difference between Low and High radiators. Ford transitioned from low style to high style halfway through 1923. Confirm your core height measurement before ordering a radiator. (The height of the core does not include the radiator shell or apron)

The 1917-23 Low Radiators have a core height measurement of 17".

The 1923-27 High Radiators have a core height measurement of 18-3/8".

Features:

- Galvanized steel bar runs through lower part of core for support
- Die stamped three piece brass top tank with model correct die stampings
- · Drawn brass bottom tank with relief for crank
- · Galvanized steel sidewalls to resist rust
- · Brass overflow tube formed with same radius as original
- Internal baffle in top tank to prevent cooling loss
- Properly offset cast red brass inlet
- Polished nickel plated filler neck (Chrome available upon request)
- · Painted flat black to aid in heat exchange
- · Made in the USA

1917-23 BLACK LOW RADIATOR

Exact duplicate of original, filler neck is nickel plated and polished. The core height is 17".

3924R	Black low radiator, round tube, original style core.	1917-23	899.00	each
3924F	Black low radiator, flat tube, modern core.	1917-23	799.00	each

1923-27 BLACK HIGH RADIATOR

Exact duplicate of original, filler neck is nickel plated and polished. The core height is 18-3/8". 3924AR Black high radiator, round tube, original style core 1923-27 899.00 each

3924AF Black high radiator, found tube, original style core 1923-27 899.00 each Black high radiator, flat tube, modern core 1923-27 799.00 each



1917-1927 RADIATORS



RACING SPEEDSTER RADIATORS - 1909-1927

NOTE: These Radiators are made as they are ordered, Please call for current lead time and cost

Brass Livingston "V" radiator, copy of original Livingston radiator, excellent qual-3923LV ity, flat tube core, 5-3/4" "V" 1909-27 call on price

Brass Super "V" radiator, flat tube core, 16-3/8" "V" 3923SV 1909-27 call on price

> Faultless Bulldog Radiator, originally made by the American Top & Body Co. in Delphi, Indiana. This excellent reproduction is a special order item. Please call our Customer Service Line for a quote on a custom built Faultess Racebout ra-1909-27 diator call on price



RADIATOR RESTORATION SUPPLIES

RADIATOR COOLANT AND SEALER

3920WW WaterWetter® super coolant additive improves heat transfer, reduces cylinder head temperatures by as much as 30 degrees Fahrenheit, provides rust and corrosion protection in water. Compatible with all antifreezes. One bottle required per radiator. 1909-27 39.98 each

EVAN-NPG Evans NPG+C coolant, without water. NPG+C is a new coolant providing dramatic improvements in heat transfer and viscosity. It reduces boil over. Waterless coolant allows engines to tolerate running hotter without boiling. NPG+C prevents corrosion and electrolysis. Increases heat conductivity by 32% and reduces viscos-1909-27 11.50 ity by 65%



3920WW

1926-27

18.75 each







RADIATOR CLEANER

3924FL

R-PTX-RC PERMATEX radiator cleaner, Heavy Duty, 1 Quart container, IMPORTANT NOTE: Do not use this with aluminum heads 1909-27 19.95 each

CERAMIC COAT FOR COOLING SYSTEM

CER-COAT Ceramic coat for cooling system. Seals & coats radiators and cooling systems. Forms a ceramic coat in entire cooling system. Reduces friction and increase engine power. Seals leaks and minor cracks in head and block. Recommended highly for hi-performance and heavy duty use. 16 ounce bottle. 1909-27 9.40 each

RADIATOR SHELL MOUNTING BRACKET

This bracket is often damaged or missing from radiator shells. It is the bracket that is riveted to the lower corners of the radiator shell and has the hole for the radiator mounting bolt set in it.

3947RA	Radiator shell mounting bracket, lower right.	1923-25	19.95 each
3947LA	Radiator shell mounting bracket, lower left.	1923-25	19.95 each
3947RB	Radiator shell mounting bracket, lower right.	1926-27	19.95 each
3947LB	Radiator shell mounting bracket, lower left.	1926-27	19.95 each
3947B	Radiator shell mounting bolt set. Hold shell to radiator	1916-27	.95 set

RADIATOR APRONS

Radiator apron chrome trim strip

3977D

3977A	Radiator apron.	1917-23	54.95 each
3977BQ	Radiator apron, best quality.	1923-25	31.95 each
3977EBQ	Radiator apron, excellent reproduction. Has correct thimbe the crank goes through. Holes are punched in for the 3977D. Small hole needs to be drilled for the front motor insure correct placement.	chrome radiate or mount below	or strip Part#
3977EMB	Radiator apron center mounting screw and washer. to the front motor mount assembly just where the	Holds the ra	diator apron
3977EB	apron. Radiator apron, does not thimble for the crank to go throu diator strip. Less expensive replacement style		.,,,,,,,,,,,,,,,,,,,,,,,,,,,,,,,,,,,,,,







3977A



3977BO



3977EBQ

3977D

RADIATOR CAPS, ORIGINAL STYLE

These radiator caps are made of cast brass.

3926E	Radiator cap, solid brass, thin, Low fin, made from original 2500 Model T's with water pump	specification Early-1909	*	
3926	Radiator cap, solid brass, Hi-fin.	1909-12	14.95 ea	ich
3926B	Radiator cap, solid brass, Low-fin.	1913-16	14.95 ea	ach
3926C	Radiator cap, chrome plated brass, looks like original, but c	hrome does r	ot need to	be
	polished, Low-fin	1917-27	22.25 ea	ich
3926N	Radiator cap, nickel plated as original, Low-fin.	1917-27	21.95 ea	ich





3926





3926B

3927M

3926C

RADIATOR CAP GASKETS

3927	Radiator cap gasket	1909-27	.30 each
3927M	Radiator cap gasket, thick neoprene	1909-27	1.75 each

RADIATOR CAPS, ACCESSORY

DOG BONE CAPS

These Dog Bone caps are a reproduction of an original aftermarket accessory that were available during the Model T era. These cast brass caps have a hole drilled in them for use with Jr. Moto-Meters and are 6" long. The Dog bone style makes removing your radiator cap easier by gives you a more convenient area to grip. Many people like using it to add some style to your Model T.

3926BDB	Dog bone cap, solid brass, drilled for Moto-Meter	1909-27	23.95 each
3926CDB	Dog bone cap, chrome plated brass, drilled for Moto-Meter	1909-27	23.95 each

3926BDB 3926CDB

GULL WINGS and HEX CAPS

These spread wing gull wing caps have excellent detail work. They are 7-5/8" long. The cast brass wings slip over the stem of a Jr. Moto-Meter and rest on top of a Hex Cap (part# 3926HBD or 3926HCD). They are a reproduction of an original aftermarket accessory that were available during the Model T era.

3926DBW	Wings or 3926HB	37	brass,	for	use	with 1909-2		cap 23.95	(part# each
3926DCW	Wings on	ly, Chrome	plated	, for	use	with 1909-2		cap	(part# each
3926HBD	Hex cap,	solid brass y or wit	,			loto-Me	ter, 6	can be	used), 2"
3926HCD	Hex cap, c	hrome, drille				, can be	used		tely or



3926DBW 3926DCW



3926HBD 3926HCD

3926GWB 3926GWC

GULL WINGS -Swept back style

Excellent quality, polished cast solid brass. These wings have excellent detail work and have been drilled for use with Jr. Moto-Meters. The wing span of the cap is 5-3/4". They are a reproduction of an original aftermarket accessory that were available during the Model T era.

3926GWB Gull wing radiator cap, brass, drilled for Jr. Moto-Meter, swept back wing 1909-27 23.95 each

3926GWC Gull wing radiator cap, chrome, drilled for Jr. Moto-Meter, swept back wing 1909-27 29.75 each

GULL WINGS - Spread wing style

Solid cast brass. These gull wings have a 8-1/2" wing span. They have been drilled for use with Jr. Moto-Meters. They are a reproduction of an original aftermarket accessory that were available during the Model T era.

3926GBS Gull wing radiator cap, brass, drilled for Jr. meter 1909-27 23.95 each 3926GCS Gull wing radiator cap, chrome, drilled for Jr. meter 1909-27 24.95 each



RADIATOR CAP SETS, Complete

Dog Bone Radiator Cap Sets include the 3926BDB or 3926CDB dog bone caps and Jr. Moto-Meters with wreath rims.

COMB1 Brass dog bone and Jr. Moto-Meter with wreath design on the rim and Ford Script on 1909-27

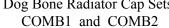
Chrome dog bone and Jr. Moto-Meter with wreath design on the rim and Ford Script on COMB2 1909-27

Gull Wing radiator cap sets include the 3926GBS or 3926GCS gull wing caps and Jr. Moto-Meters with wreath rims.

COMB3 Brass gull wing cap and Jr. Moto-Meter with wreath design on the rim and Ford Script

COMB4 Chrome gull wing cap and Jr. Moto-Meter with wreath design on the rim and Ford Script on face plate. 1909-27 74.95 set

Dog Bone Radiator Cap Sets



Gull Wing Radiator Cap Sets

COMB3 and COMB4

RADIATOR CAP GASKETS

Note: More than one may be needed to align some dog bone or wing radiator caps.

3927	Radiator cap gasket	.30	each
3927M	Radiator cap gasket, thick neoprene	1.75	each





Jr. MOTO-METERS

Accessory (Motor Temperature Meters)

These Jr. Moto-Meters will tell you the temperature of the coolant in the motor. It has a scale on the back (facing the driver) that shows Normal Temperature, Summer Temperature and Danger! They can be used on all Model T's.

Note: The wreath rim Moto-Meters have a raised wreath design on the rim that holds the glass on the Moto-Meter. The plain rim Moto-Meters have a plain flat rim.





Jr. Moto-Meters with Boyce Script on Face Plate

3926JMB-B Jr. Moto-Meter, brass, plain rim, with Boyce Script on face plate.	53.95 each
3926JMBW-B Jr. Moto-Meter, brass, wreath rim, with Boyce Script on face plate.	53.95 each
3926JMC-B Jr. Moto-Meter, chrome, plain rim, with Boyce Script on face plate.	53.95 each
3926JMCW-B Jr. Moto-Meter, chrome, wreath rim, with Boyce Script on face plate	53.95 each

WREATH RIM

JR. Moto-Meters with Ford Script on Face Plate PLAIN RIM

3926JMB-F	Jr. Moto-Meter, brass, plain rim, with Ford Script on face plate.	49.95 each
3926JMBW-F	Jr. Moto-Meter, brass, wreath rim, with Ford Script on face plate	49.95 each
3926JMC-F	Jr. Moto-Meter, chrome, plain rim, with Ford Script on face plate.	49.95 each
3926JMCW-F	Jr. Moto-Meter, chrome, wreath rim, with Ford Script on face plate.	49.95 each



BOYCE LOGO



FORD LOGO



MOTO-METER REPAIR PARTS

JMG-BR	Repair kit for brass Jr. Moto-Meter kit, includes 2 beveled gl	ass lenses, 21	ens gask	ets +
	8 small screws for rim (Does not include the face plates)	1909-27	14.95	set
JMG-CHR	Repair kit for chrome Jr. Moto-Meter kit, as above	1909-27	14.95	set
JMD-B	Face plate set only for Jr. Meter, Boyce script, one plate is for s	side with Boyo	e trade n	nark,
	the other plate faces the driver with the temperature scale.	1909-27	13.50	set
JMD-FS	Face plate set only for Jr. Meter, Ford script, one plate is for	side with For	d trade n	nark,
	the other plate faces the driver with the temperature scale	1909-27	13.50	set
JM-RG	Rubber gasket for Moto-Meter shaft, fits under cap	1909-27	1.10	each
JM-MN	Brass mounting nut for Moto-Meter shaft, fits under cap.	1909-27	1.25	each











FORD SCRIPTS FOR RADIATOR

3925B	Ford script for radiator, brass. 8" X 3-1/2" in size.	1909-16	12.70 each
3925C	Ford script for radiator, chrome. 8" X 3-1/2" in size.	1917-27	15.70 each
3925CSM	Ford Script Emblem. Beautiful smaller version of the	other Ford scri	pt. Die Cast
	Chrome - 3-1/4" Wide x 1" High. Mounting pins are	2-1/8" apart, i	ncludes push
	nuts.		15.60 each
3925MB	Script mounting bolt set. Set of 4 screws, with washers a	nd nuts. Silver	solder to the
	back of the radiator script.	1909-27	2.50 set



3925MB



3923B 3925CSM

YEAR SCRIPTS FOR RADIATOR, 1909-16

Year of manufacture scripts for your radiator. Gold plated brass numbers, 2"high. No polishing needed, just fasten to radiator core or mounting bar with brass wire. Looks great on brass radiators

os radiators.				
Year	Price	Part Number	Year	Price
1900	19.95	3925-09	1909	19.95
1901	19.95	3925-10	1910	19.95
1902	19.95	3925-11	1911	19.95
1903	19.95	3925-12	1912	19.95
1904	19.95	3925-13	1913	19.95
1905	19.95	3925-14	1914	19.95
1906	19.95	3925-15	1915	19.95
1907	19.95	3925-16	1916	19.95
1908	19.95			
	Year 1900 .1901 .1902 .1903 .1904 .1905 .1906 .1907	Year Price 1900 19.95 1901 19.95 1902 19.95 1903 19.95 1904 19.95 1905 19.95 1906 19.95 1907 19.95 1908 19.95	Year Price Part Number	Year Price Part Number Year





YEAR SCRIPTS FOR RADIATOR, 1916-27

Year of manufacture scripts for your radiator. Chrome plated brass numbers, 2"high. No polishing needed, just fasten to radiator core or mounting bar with stainless wire.

•			•		
Part Number	Year	Price	Part Number	Year	Price
3925C-16	1916	19.95	3925C-22	1922	19.95
3925C-17	1917	19.95	3925C-23	1923	19.95
3925C-18	1918	19.95	3925C-24	1924	19.95
3925C-19	1919	19.95	3925C-25	1925	19.95
3925C-20	1920	19.95	3925C-26	1926	19.95
3925C-21	1921	19.95	3925C-27	1927	19.95



FLAG SETS, Radiator Mount

A-FH-BGD Red/White/Blue US Shield, Gold plated 5 flag set holder. This beautiful 5 flag holder clamps around the radiator neck. The front of the bracket has a red, white and blue American shield with the letters U S on each side. It is Gold plated to look good with brass or any radiator neck. Includes 5 American flags. The 1/2" band is adjustable to fit most any radiator neck. This design has the clamp screws on the side so it will not interfere with lifting the hood.

31.95 set

A-FH-BCH Red/White/Blue US Shield, Chrome plated 5 flag set holder. This beautiful 5 flag holder clamps around the radiator neck. The front of the bracket has a red, white and blue American shield with the letters U S on each side. It is Chrome plated to look good with chrome or nickel radiator necks. Includes 5 American flags. The 1/2" band is adjustable to fit most any radiator neck. This design has the clamp screws on the side so it will not interfere with lifting the hood.

31.95 set

A-FH-5 American flag set, mounts on any radiator Moto-Meter or you can modify it to mount elsewhere, excellent for parades, set of 5 flags. 19.50 set

A-FH-3 American flag set, flag holder bracket slips under the top hood panels. Sits between the hood panels and the radiator. Set of 3 flags.

7.50 set



Order Phone 9-5:30 EST 800-T-PARTS-1 (800-872-7871)



Order Online www.modeltford.com

A-FH-3

WATER PUMP - Helps prevent overheating

old reliable design, American excellent Water 1909-27 197.00 each ty. 3920LK "Leakless" Water pump. If features a modern mechanical seal, sealed ball bearings and stainless steel shaft and impeller. NO lubrication required. Comes with a lower hose,

sacrificial anode and gasket. No modifications are required. It is recommended that vou use a 180 degree thermostat, part# A-TH80. Made in U.S.A. (does not include 1909-27 bolts) 245.95 each

NOTE: use following fan belt sizes are used with these water pumps as long as your Model T uses the original size fan pulley. (1909-16 cars use a 31" fan belt) (1917-25 cars use a 32" fan belt) (1926-27 cars use a 36" fan belt)

3920GR	Water pump grease.	1909-27	7.20 each
3920-Н	Flex hose only for water pump.	1909-27	17.95 each
3921	Water pump pulley, 1-3/4".	1909-27	11.95 each
3921PK	Water pump packing.	1909-27	2.95 each









ACCESSORY THERMOSTAT, 1909-1927

Mounts between the head and water outlet connection, no modifications required. Not visible after installation. Fits all Model T engines. Thermostats include special gasket.

A-TH60	160° Thermostat, for cars without water pump.	7.50
A-TH80	180° Thermostat, for cars with water pump.	7.50
A-THGASK	Gasket only for use with thermostat.	1.95

3932C 3932 3932D 3932A Radiator Support Rods

RADIATOR MOUNTING PARTS RADIATOR SUPPORT RODS

3932	Radiator support rod for cars with wood mewan,	iou iioiii uas	n to radia-
	tor_	1909-22	16.95 each
3932A	Radiator support rod, torpedo roadster and open runabout.	1911	16.50 each
3932C	Radiator support rod use with metal firewalls.	1923-25	16.95 each
3932D	Radiator support rod use with metal firewalls.	1926-27	15.95 each

RADIATOR SHELL MOUNTING BOLTS

3947B Radiator shell mounting bolt set. Holds shell to radiator. These bolts go through the side of the radiator shell just before it begins to curve at the top of the radiator. They are located under the hood lacing. 1916-27











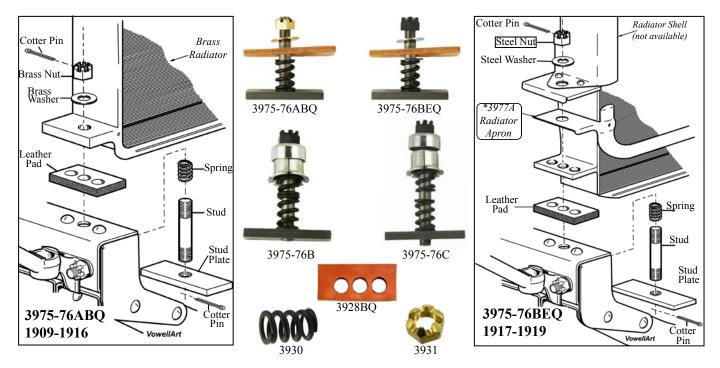




HOSES, CLAMPS and OUTLET PIPE 3945EW 3944KIT Radiator hose replacement kit. Includes the set of 3 hoses, set of 6 hose clamps and the water pipe. Not for use with a water pump. 1911-1927 21.95 3939 Outlet connection pipe. Powder coated black, 12" 1909-27 7.25 each Outlet connection pipe, for use with water pump, powder coated black, 10-3/4" 3939W 1909-27 7.65 each Outlet connection pipe, Brass, 12" long 1909-27 29.55 each 3939BR 3939WBR Outlet connection pipe, Brass, for use with water pump, 10-3/4" 1909-27 32.95 each 3944S Hose set, 3 piece, red radiator hose 1909-27 9.50 set 3945S Hose clamps, original style, set of 6 1909-27 5.50 set Hose clamp set for cars with factory water pump engines, the first 2500 cars. Walker 3945EW style. Original style made from the specifications. Set of 4. 1908-09 79.95 3945EW2 Hose clamp set. Used after the serial number 2500 cars though July 1910 Walker style. Original style made from the Ford specifications. Set of 6 1909-10

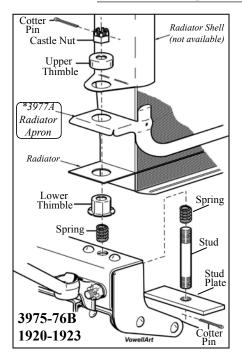
PETCOCKS

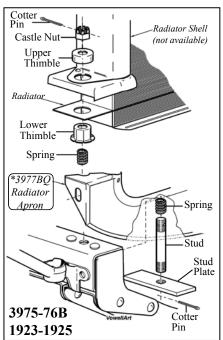
3079	Outlet petcock, brass, original early style	1909-27	10.95 each
3079RE	Outlet petcock, brass, not an original style but less expensive.	1909-27	7.50 each

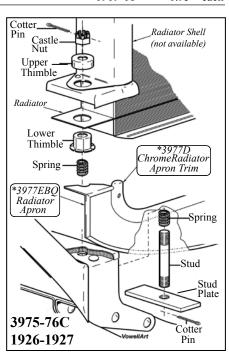


RADIATOR MOUNTING BOLT SETS

3975-76ABO	Radiator mounting bolt set, Original style, Complete set for car, includes best quality leather mou	inting nads i	nounting	studs
3713 TOTAL	plates and nuts, the original style brass castle nuts, brass washers and brass cotter pins.	1909-16	18.50	set set
3975-76BEQ	Radiator mounting bolt set. Complete set for car. Steel castle nut and washer	1917-19	12.95	set
3975-76A	Radiator mounting bolt set. This non-original style comes with a replacement style leather pad a	nd steel castl	e nuts, w	ashers
	and cotter pins. Complete set for car.	1909-19	12.95	set
NOTE: 1920-	1927 Radiator mounting sets inlcude: mounting studs, springs, stud plates, upper and lower thimble	s, castle nuts	and cotte	r pins.
3975-76B	Radiator mounting bolt set. Complete set for car.	1920-25	13.75	set
3975-76C	Radiator mounting bolt set. Complete set for car.	1926-27	13.75	set
3928BQ	Mounting pad, leather, high quality, with appropriate thickness, insures correct alignment of hood.	1909-16	7.25	pair
3928	Mounting Pad, leather.	1909-16	1.50	each
3930	Radiator mounting spring only.	1909-27	.70	each
3931	Brass castellated nut, special nut for mounting radiator, 3/8-24 thread	1909-16	1.95	each







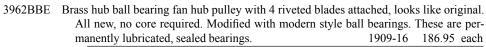
FAN PULLEY AND BLADES

3961B	Fan blade rivet set	1909-20	1.50	set
3961S	Fan blades, 4 piece set with rivets.	1909-20	35.50	set
3961C	Fan blade, This is a stamped 4 blade fan. Original for 1920-27 cars if they have an aluminum pulley. Attache			
	#3984.	1920-27	12.75	each
3984	Fan blade screw set, hold blades to hub	1920-27	1.00	set



FAN HUB PULLEY, MODIFIED with BALL BEARINGS

NOTE: Ball bearing fan hubs use permanently lubricated, sealed bearings. No more grease all over your engine and hood!



Brass hub, ball bearing fan hub pulley without blades. Modified with modern style lubricated and sealed bearings. All new hub, no core required. (Use part# 3962BBE for the complete hub and blade assembly.)

1909-16 145.00 each

3962BC Ball Bearing fan hub cartridge for a steel hub fan with riveted blades, uses two sealed ball bearings. Replaces the original bushings without modification. Instructions included. Modified with modern style ball bearings 1917-20 49.95 each

3962BBN Fan hub ball bearing replacement pulley, All new, machined aluminum. 2 sealed ball bearings, No oiling or greasing required, no exchange required. Modified with modern style ball bearings

1920-27 55.95 each

Lang's Tech Tip: A noisy ding can be caused by a loose fitting pin or a loose fitting pulley.

To repair the lower crankshaft pulley, turn the pulley 90 degrees and re-drill the hole for the pin.

3040	Crankshaft starting pin	1909-16	.75 each
3040B	Crankshaft starting pin	1917-27	.95 each

LOWER CRANKSHAFT PULLEY

Cast iron crankshaft fan belt pulley, excellent copy of original 1909-11 85.50 each

CRANKSHAFT PULLEY

Original shape with correct crown for the fan belt. Aluminum. This pulley will give you a nice tight fit for the crankshaft and crank pin thus fixing a noisy problem on most T's. This steel pulley has a .002 smaller bore than standard, if your crankshaft is not worn you can hone this to size with a brake cylinder hone.

3963AS	Crankshaft pulley with undersize hole, 3" in diameter	1909-19	145.95 each
3963BS	Crankshaft pulley with undersize hole, 3-3/4" in diameter	1920-27	155.95 each

CRANKSHAFT PULLEY, Adjustable

Accessory Adjustable Crankshaft Pulleys. Precision machined aluminum. If your original pulley has been loose it may have worn the surface the of the crankshaft to the point where it is undersized. Putting a standard new pulley on may not fix this problem because it will still be loose. These split pulley will solve the problem. There is a allen headed set screw that tightens the pulley up on the worn crankshaft. They also have raised edges to keep the belt form slipping off.

3963A	Crankshaft fan belt pulley	, 3" diameter. Ha	s NO Raised e	edges, which all	ows you to in-
	stall it with the pan still	on the motor.		1909-19	59.95 each
3963B	Crankshaft fan pulley, 3"	. Raised edges (1	Note: Requires	s taking pan off	f engine to in-
	stall)			1909-19	49.95 each
3963C	Crankshaft fan pulley,	3-3/4", use	with later	wide pans.	Raised edg-
	es.			1917-27	58.95 each



3962BBE







3040B











Used and NOS Parts Call for Availability



Technical Support 978-939-5500



FAN BELTS

Lang's Tech Tip: HOW TO MEASURE A FAN BELT. The only way to accurately measure what fan belt you need is to first adjust the fan bracket so the pulleys are at the point where the fan belt would be it's smallest. Then put a string around the pulleys and then measure the string. If you measure the outside of the fan belt you get an incorrect size also a metal measuring tape will not give you an accurate size.



FAN BELTS, ENDLESS

This fan belt is made from neoprene impregnated polyester so it will not stretch. It is impervious to oil and has no joints to come apart! Black flat belt. Use Lang's Tech Tip above to measure for your belt before ordering.

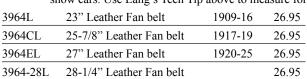
3964END	Endless fan belts, 23"	1906-16	6.00
3964CEND	Endless fan belts, 25-7/8"	1917-19	6.25
3964EEND	Endless fan belts, 27"	1920-25	6.00
3964-28-3/4END	Endless fan belts, 28-3/4"		8.75
3964-30END	Endless fan belts, 30"		7.00

3964-31END	Endless fan belts, 31"		7.25
3964FEND	Endless fan belts, 32"	1926-27	8.00
3964-33END	Endless fan belts, 33-1/8"		8.50
3964GEND	Endless fan belts, 33-3/4"	1926-27	7.50
3964GEND	Endless fan belts, 36"		10.25

FAN BELTS, LEATHER

30" Leather Fan belt

BEST QUALITY LEATHER BELTS AVAILABLE! The leather belts come in a slightly smaller size to compensate for stretching. Natural tan color. Original color for early show cars. Use Lang's Tech Tip above to measure for your belt before ordering.



3964-31L	31" Leather Fan belt		28.95
3964FL	32" Leather Fan belt	1926-27	28.95
3964-33L	33-1/8" Leather Fan belt		28.95
3964GL	33-3/4" Leather Fan belt	1926-27	28.95
3964-36L	36" Leather Fan belt		28.95

FAN BELTS, 5-PLY FORD SCRIPT

FORD SCRIPT, Heavy duty, 5-ply rubberized fabric

These Ford Script belts were often originally used. They have a glued overlapping lamination joint. 1-1/8" wide, tan color

28.95

3964FS	23" Fan belt, Ford script	1909-16	18.95
3964CF	25-7/8" Fan belt, Ford script	1917-19	18.95
3964EF	27" Fan belt, Ford script	1920-25	18.95
3964-28F	28-1/4" Fan belt, Ford script		18.95
3964-30F	30" Fan belt, Ford script		21.95

3964-31F	31" Fan belt, Ford script		21.95
3964FF	32" Fan belt, Ford script	1926-27	21.75
3964-33F	33-1/8" Fan belt, Ford script		22.50
3964GF	33-3/4" Fan belt, Ford script	1926-27	22.50
3964-36F	36" Fan belt, Ford script		22.95

NON-SCRIPT, Heavy duty, 5-ply rubberized fabric

These Non-Script belts are close to the original and have a glued overlapping lamination joint. 1-1/8" wide, tan color

3964	23" Fan belt	1909-16	16.50
3964C	25-7/8" Fan belt	1917-19	17.50
3964E	27" Fan belt	1920-25	14.75
3964-28	28-1/4" Fan belt		17.95
3964-30	30" Fan belt		18.95

3964-31	31" Fan belt		19.95
3964F	32" Fan belt	1926-27	16.75
3964-33	33-1/8" Fan belt		18.75
3964G	33-3/4" Fan belt	1926-27	20.00
3964-36	36" Fan belt		21.75

FAN BELTS, MICRO-GROOVE

Modern micro-groove belt for use with flat pulleys

This 10 rib flat belt is stronger, more durable, and impervious to oil

3964MG-28	28" Modern micro-groove belt for flat pulleys.	21.25 each
3964MG-31	31" Modern micro-groove belt for flat pulleys.	21.25 each
3964MG-32	32" Modern micro-groove belt for flat pulleys.	21.25 each
3964MG-34	34" Modern micro-groove belt for flat pulleys.	21.25 each



Order Phone 9-5:30 EST 800-T-PARTS-1 (800-872-7871)



Order Online www.modeltford.com

3964-30L

FAN BELT GUIDE

3963G Fan belt guide 1909-27 18.50 each

FAN SHAFT

3966	Fan shaft, for use with fans that have riveted blades.	1909-20	18.30 each
3966B	Fan shaft. For use with fans that have aluminum fan hubs	1920-25	19.50 each
3966C	Fan shaft	1926-27	22.95 each
3986	Fan shaft nut	1926-27	.45 each

3963G 3966B

FAN BRACKET

3965	Fan belt tension spring, used after the first 2500 cars, of timer, front cylinder cover and early fan arm bra	_	
	#3967E	1909-11	10.25 each
3967EST	Fan bracket, made of strong steel, this is the bracket that is	used with te	nsion spring,
*NEV	#3965 (And then bolt used in late 1911)	1909-11	46.95 each
3967E	Fan bracket, brass, Used with tension spring #3965	1909-11	30.95 each
3967ST	Fan bracket, made of strong steel, for use with brass radiators	1911-16	46.95 each
3967	Fan bracket, for use with brass radiators	1911-16	29.95 each
3967BN	Fan bracket, NOS, Original Ford Stock, Never Used. Excell	ent condition	, bead blast-
ENEV	<u>k</u> ed	1917-25	29.00 each
3967BU	Fan bracket, USED	1917-25	17.00 each
3968	Fan bracket bolt, holds the fan shaft bracket to the block	1909-25	4.25 each
3004E	Fan bracket/Cylinder head water upper outlet connection. T	his assembly	is complete
- NEV	with the outlet, the eccentric, and the eccentric plate which	allows you t	o adjust your
371	fan belt. The Eccentric Plate is laser cut steel. The castings	are bronze a	nd will never
	rust out like the originals. Excellent quality.	1926-27	104.00 each
3988	Fan eccentric backing plate. This is the metal washer for the	1926-1927 w	ater outlet on
ENEV	the top of the engine.	1926-27	8.50 each
3973	Fan adjusting bolt, threads though the front timing cover an	nd adjusts the	e fan bracket
	arm.	1909-20	1.25 each



FAN PULLEY BUSHINGS

3974-4A	Fan pulley bushings, includes front and rear bushings	1917-20	8.95	pair
3962BC	Ball Bearing fan hub cartridge for a steel hub fan with riv	,		
	ball bearings. Replaces the original bushings without n	nodification. In	struction	ns in-
	cluded. Modified with modern style ball bearings. NOT	E: Ball bearing	fan hub	s use
	permanently lubricated, sealed bearings. No more grea	se all over you	r engine	e and
	hood!	1917-20	49.95	each
3974B	Fan pulley bushing set	1920-27	7.50	pair



3970	Fan grease cup, brass, has a female thread, also has an C)-ring seal to pre-
	vent leaks, used on early T's that had the grease cup thr	eaded into the fan
	shaft 190	9-20 17.65 each
3980	Fan pulley plug, (grease plug).	0-27 .50 each



3974B

3970

FAN GASKET, CAP and FELT

3981	Fan pulley gasket	1920-27	.35	each
3982	Fan shaft cap, between bracket and pulley	1920-27	.85	each
3983	Fan shaft felt washer	1920-27	.40	each
3984	Fan blade screw set, hold blades to hub	1920-27	1.00	set



Used and NOS Parts Call for Availability



Technical Support 978-939-5500

MUFFLER AND EXHAUST



MUFFLER and EXHAUST SYSTEM, Complete

4025EXS Complete Exhaust System, includes steel end muffler, exhaust pipe, exhaust pipe brass nut, muffler clamp, and muffler to frame bolt set. (Can be used on all year cars but was original style for 21-27)

1909-27 67.50 kit

1909-14 MUFFLER PARTS

4025CA	Muffler, cast iron ends with stamped steel mounting br	rackets, and s	traight rea	ır tail
	pipe.	1909-10	214.95	each
4025CE	Muffler, cast iron ends with stamped steel mounting br	rackets, and t	apered rea	ır tail
	pipe.	1911-14	214.95	each
4025MBR	Mounting brackets, steel, holds muffler to frame.	1909-14	13.75	pair
4025CEBS	Bolt set for mounting muffler to frame.	1909-14	9.25	set
4025STPE	Straight tail pipe, (tail pipe after muffler)	1909-11	9.95	each
4025ETP	Tapered tail pipe, short pipe located after muffler	1911-14	17.50	each
4038-39	Muffler wrap kit, E.H.P. Asbestos substitute w	vith three	stainless	steel
	bands	1909-17	27.95	set
4025SE	Shell kit only, 3 piece set, for 3 bolt style muffler	1909-17	37.95	set

1914-17 MUFFLER PARTS

4025A	Muffler, cast iron ends with built in brackets that hold it to t	he frame.	Tail pipe	after
	muffler is straight, (not tapered). Copy of original muffler.	1914-17	214.95	each
4025ABS	Bolt set for mounting muffler to frame	1914-17	4.75	set
4025STPL	Straight tail pipe, (tail pipe after muffler)	1914-17	9.95	each
4038-39	Muffler wrap kit, E.H.P. asbestos substitute with	three st	ainless	steel
	bands	1909-17	27.95	set
4025SE	Shell kit only, 3 piece set, for 3 bolt style muffler	1909-17	37.95	set

1917-20 MUFFLER PARTS

4025C	Muffler, Cast iron ends with kidney shaped rear hole, this y after the muffler. Has built in brackets that hold it to the fi		1 1
	fler.	1917-20	68.95 each
4025CiBS	Bolt set for mounting muffler to frame	1917-20	3.50 set
4025S	Shell kit only, set of 3, for 1 bolt style muffler	1917-20	37.95 set
4026B	Muffler shell bolt, steel, long center bolt that holds cas	t iron end n	nuffler togeth-
	er	1917-20	2.00 each



4025CA

4025ETP

4025STPE





4026B





Order Online www.modeltford.com

1921-27 MUFFLER PARTS

4025B	Muffler, pressed steel e	nds, take apart type,	original style for	· 1921-27, bu	t can be used
	on all year cars.			1909-27	39.95 each

4025BW Steel end muffler, same as 4025B but has been welded together to insure that it will not come apart. 1921-27 49.95 each

4025BSTS Muffler, Stainless Steel, with extended pipe after the muffler to direct the exhaust beyond the spare tire. Can be used with any exhaust pipe. 1921-27 109.95 each

4025BBS Bolt set for mounting muffler to frame 1921-27 2.10 set





EXHAUST PIPE

4026CLMuffler clamp, attaches tail pipe to muffler 1921-271.75 each4037CExhaust pipe, steel, extends from manifold to muffler. Aluminized to prevent rust. 56" long1909-2715.50 each4037CSSExhaust pipe, Stainless steel1909-2779.95 each4037CSSRExhaust pipe, Stainless steel, for RIGHT hand drives79.95 each



4025BBS

EXHAUST PIPE PACK NUT

Exhaust pipe pack nut, brass. Slides over exhaust pipe and threads onto manifold. 1909-27 9.95 each

3061W Exhaust pack nut wrench, large cast wrench for installing part# 3061. Duplicate of original. 1909-27 35.95 each

Exhaust pack nut locking clamp. Stops pack nut from loosening up. This accessory clamps around the exhaust pipe and hold the pack nut in place, stainless steel.

1909-27 5.45 each

3061REPL Pack nut replacement kit. (Tail pipe to exhaust manifold mounting kit.) This accessory does away with brass exhaust nut part# 3061. For use with manifolds that have bad threads. Easy to install instructions.

1909-27 66.95 kit





3061W



4037C





"MANIFOLDS" on page 59

EXHAUST DEFLECTORS

4038E Exhaust deflector, stainless steel for a cars with a round tail pipe after the muffler. Copy of an original accessory, Deflects exhaust heat and soot to the ground instead of the back of your car and spare tire.

1909-16 29.95 each

4038ECL Exhaust deflector, stainless steel. Deflects exhaust heat and soot to the ground instead of the back of your car and spare tire. Clamp onto the muffler, for cars without tail pipe Part# 4025B, 4025BSS, and 4025C 1917-27 30.95 each

4038DF Exhaust deflector, Brass, copy of original accessory, mounts on muffler center bolt nut, deflects exhaust away from spare tire and car. 1921-27 27.50 each



2902FILT







ACCESSORY AIR FILTER KIT

CARB-FiLT AIR FILTER KIT, comes complete with adapter, foam filter, spring, 7-1/2 oz. can of special filter oil and instructions. Internal spring exerts pressure in both directions so filter will not fall off! The filter can be cleaned and re-oiled up 10 times. Not for: 1909-11 Holley, Kingston 5 ball, 1915-16 Kingston L and vaporizer 1909-27 36.50 kit

 cr
 1909-27
 36.50 kit

 CARB-FRE
 Replacement air filter
 11.50 each

 CARB-FAO
 Aerosol filter oil, 7-1/2 ounce
 7.50 each

2902FiLT Fuel filter kit, inline fuel filter kit a must for old or dirty gas tanks, stops rust and debris from going into the carburetor 1909-27 9.75 set

Used and NOS Parts Call for Availability



Technical Support 978-939-5500

105

CARBURETOR ADJUSTING RODS



4129B



4127	Carburetor adjusting rod bezel plate. Attaches to wood fire	wall, made of s	stamped steel,
	to be painted black, correct raised design	1912-13	31.95 each
4127A	Carburetor adjusting rod bezel plate. Attaches to wood firev	wall, made of f	lat steel, to be
	painted black.	1913-21	16.50 each
4127BR	Carburetor adjusting rod bezel plate, brass, accessory	1913-21	16.50 each
4129KN	Carburetor adjusting rod brass knob only	1909-16	12.50 each
4129E	Carburetor adjusting rod, brass knob and 4-hole plate. 19" lo	ong 1909-10	39.95 each
4129T	Carburetor Adjusting Rod for Torpedo Roadster. Longer touring and roadster, brass knob and brass two hole ar	3 0	
	long.	1911-12	33.95 each
4129	Carburetor adjusting rod with brass knob and brass two ho	le angled beze	l bracket. 19"
	long.	1911-13	33.95 each
4129A1	Carburetor adjusting rod with brass knob and steel, fla	at, 2 hole bez	el plate. 19"
	long.	1913-16	35.95 each
4129AOR	Carburetor adjusting rod, original style with cor	rect shape	top. 18-1/2"
	long.	1917-25	14.95 each
4129A	Carburetor adjusting rod, 18-1/2" long	1917-25	6.75 each
4129B	Carburetor adjusting rod. 32" long. long. May need to be sh	nortened. The k	nob is pinned
	in place, simply remove, shorten and re-drill.	1926-27	19.95 each

Carburetor rod anti-rattler, for touring, roadster, tudor and coupe. 1926

4130GEN Carburetor accessory stand-out bolt and nut set. Extra long special bolt set that makes

4130NOGEN Carburetor accessory stand-out bolt and nut set. This set is for engines that DO NOT

in the carburetor and includes the spider (U-joint part #4132) 1926-27

Carburetor to manifold gasket, not for use with vaporizer carbs. 1909-26

getting a wrench to the carburetor when installing and removing it much easier. This set is for engines that have a generator (not for use with vaporizer carbure-

Adj. rod sleeve for lower end of part #4129B. This sleeve attaches to the adjusting needle









1.50 each

19.50

19.50

11.75 each

1.25 each

.25 each

10.00 each

2.75 each

set

set

1909-27

1909-27

1909-22

1926-27

1913-26















4130







6154U

6154RE



Carburetor inlet elbow, brass, modern style 1913-27 6154RE ACCESSORY GAS LINE SHUT OFFS

CARBURETOR MOUNTING PARTS

have a generator

Carburetor universal joint spider only

Carburetor inlet elbow, USED

Carburetor to manifold bolt set, fits all carburetors

6055 Gas line shut off valve, brass. Excellent quality vintage looking accessory. Replaces the right angle inlet connection (elbow) going into the carburetor with a safety shut off valve. Requires no modifications! A must to prevent leaks when T's are in garages. 1909-27 38.95 each 6055RE Gas shut off valve, brass, replaces the right angle inlet connection going into the carbu-

retor Excellent safety accessory to shut of fuel when storing your T. Modern looking accessory. 1909-27 19.95 each

ELECTRONIC FUEL VALVE SHUT OFF

Modern style, 6 volt. Shuts of the fuel to the carb with the ignition switch, battery disconnect switch, or an under the dash toggle switch. No more forgetting to turn off the manual valve. Easy to install, includes everything needed for installation and instructions. Mounts under the hood. Splices into the fuel line.



4594

4130

4131

4132

4134

6154U

	A-EFV-6	Electronic fuel valve shut off, modern style, 6 volt.	89.00
-	A-EFV-12	Electronic fuel valve shut off, modern style, 12 volt.	69.95



HOT AIR PIPES

The pipe that runs from the manifold to the throat of the carburetor to preheat the air

4582	Hot air pipe, cast iron, "stove pipe"	1912	75.95 each
4582A	Hot air pipe, stamped steel	1919-26	12.95 each

PRIMING CHOKE RODS

CHOKE ROD, from Carburetor to Radiator Front

The following new choke rods are made exactly to the original, same material, bends and finish. Originally Ford did not make any of his choke rods out of brass, They were all made of steel, which is stonger, and with three different finishes. They started out with a copper coating during the brass era, 1909-16, then during 1917-26 the rods had a black raven finish and the 1927 vaporizer style had a black enamel finish.

NOTE: If you are using a later carburetor on a 1909-16 brass car, this rod will be too short, you will need to order 4431F.

4431A	Choke wire, to radiator front. The first T carbs d ginning about the end of 1910, the priming	1 6	
	shorter than the later rods Steel	1910-Aug 2, 1911	12.95
4431B	Choke wire, to radiator front, steel	Aug. 2, 11-Jan. 24, 1912	12.95
4431C	Choke wire, to radiator front, steel	Jan. 25, 1912 - Mar. 21, 1912	12.95
4431D	Choke wire, to radiator front, steel	Mar. 22, 1912 - Mar. 6, 1913	12.95
4431E	Choke wire, to radiator front, steel	Mar. 7, 1913 - Aug. 16, 1916	12.95
4431F	Choke wire, to radiator front, steel	Aug. 17, 1916 - Apr. 13, 1925	12.95
4431G	Choke wire, to radiator front, steel	Apr. 14, 1925 - July 22, 1926	12.95
4431H	Choke wire, to radiator front, steel, non-vaporize	er carbs July 23, 1926-1927	12.95
4431J	Choke wire, to radiator front, steel for vaporizer	carbs only 1926-1927	12.95
4431	Choke wire, Brass, wire to radiator front, non-ori	iginal 1909-26	2.75



CHOKE ROD, Passes Through Dash/Firewall

	<i>,</i> 8		
4583	Priming bell crank, mounts on firewall and		
	priming choke rod with the knob on it an	d the chok	e wire,
	4589B	1919-25	5.10
4587B	Priming choke rod with knob, 17 - 11/16"	1919-22	12.25
4588B	Priming choke rod with knob, 13 - 9/16"	1919-22	8.95
4588D	Priming choke rod with knob, 7 - 1/2"	1923-25	8.95
4588E	Priming choke rod with knob, 17"	1919-25	9.50
4588F	Priming choke rod with knob, 16 - 1/16"	1923-25	11.25
4588G	Priming choke rod with knob, 20 - 1/2"	1919-25	9.50
4588H	Priming choke rod with knob, 14 - 1/2"	1922-25	8.95
4589B	Choke wire, carburetor to priming bell crank	1919-27	1.95
4590	Priming rod bumper, original style rubber	bumper that	at goes
	under head of carburetor adjusting rod Pa	art# 4129B	on the
	dash.	1926-27	.50
4591	Carburetor choke rod sleeve, this sleeve slide	es onto the	4129B
	carburetor rod and holds wire, 4589B	1926-27	2.70
6203B1	Vaporizer choke wire, this wire goes between	en the part	# 4591
	and the choke on the vaporizer	1926	4.95
6203B2	Vaporizer choke wire	1927	4.95

CARBURETOR MANUAL

choke on the vaporizer carburetor.

RM2 The Ford Carburetor, Repairing and Restoring, 48 pages, Many instructional photos and illustrations. Details changes in carburetors from year to year. Prepared and eddited by the Model T Ford Club of America. 1909-27 12.00

6203-4 Adjusting rod collar with set screw. This collar is mounted

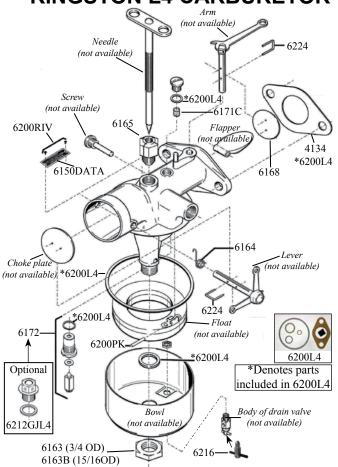
on part# 4129B and hits against the choke rod sleeve part#

4591 when the adjusting rod is pulled up to engage the

1926-27

8.25

KINGSTON L4 CARBURETOR



KINGSTON PAMPHLET

Kingston Carburetors for Ford Cars, 15 pages. Instructions and parts lists for 1913 thru 1917 Kingston carburetors, 3" X 5"

KINGSTON GASKETS and DATA PLATE

6200L	Kingston Model L gasket set	1912-21	1.95	set
6200L2	Kingston model L2 gasket set	1917-20	2.10	set
6200L4	Kingston Model L4 gasket set	1921-26	1.95	set
6100DATA	Kingston data plate, for early carbs.	1909-14	1.50	each
6150DATA	Kingston L4 data plate	1921-26	1.50	each
6200RIV	Carburetor data plate rivets, brass. Fits most but not all carbu	retors. These a	re 1/16	6" di-
	ameter X 3/16" long and have an oval head		.30	pair

KINGSTON FLOATS and PINS

6201L2BQ	Kingston L2 float is modern material that will not be effected	by alcohol	in fuels. Use
	with your old hinge.	1917-21	16.35 each
6201PK	Kingston float lever pin	1921-26	.30 each
6201LK	Cork float lever (hinge), Kingston L2	1917-21	19.95 each
6171C	Cork plug. Kingston L4. Small cork, goes inside air valve stop.	1921-27	.30 each

FLOAT MATERIAL for Making Your Own Floats

6201SLUG Float material, can be used to make your own float for any application. Size is 3.850" diameter, and 3" high with a 1-1/4 hole in middle. Modern black closed cell material that is resistant to alcohol and other additives used in today's fuels. This is the same material that the Part# 6201GBQ is made of. 1909-19

KINGSTON BOWL NUT

6111	Kingston L2 bowl nut	1913-20	7.35 each
6163	Kingston L4 early bowl nut,9/16-18 thread	1921-23	7.25 each
6163B	Kingston L4 early bowl nut,3/4-18 thread	1924-26	7.50 each

KINGSTON CHOKE SPRINGS and PLATE

6164	Kingston choke spring, original style	1913-26	1.25	each
6168	Kingston L4 throttle plate	1912-27	2.75	each
6224	Plate clip for Holley or Kingston. This clip is used to mount	both the throttle	and	choke
	plates into the carburetor.	1920-26	.85	each

KINGSTON SPRAY NEEDLE NUT and SEAT

As the float rises this needle and seat shuts of the gas to the carburetor bowl.

6165E	Kingston early L spray needle nut (binding nut).	1915-16	9.95	each
6165	Kingston L and L4 spray needle nut (binding nut).	1915-26	8.95	each
6172	Kingston L4 needle and seat, original style.	1921-26	15.75	set
6212GJL2	Kingston L carburetor Modern 2 ball style valve that repla	ces the origin	al needle	e and
	seat. Eliminates sticking.	1916-20	24.50	each
6212GJL4	Kingston L4, modern 2 ball valve that replaces the needle ar	nd seat (part#	6172). E	limi-
	nates sticking.	1921-26	24.95	each

HOLLEY G CARBURETORS

6200G	Holley Model G gasket set	1914-21	1.95 set
6200HDATA	Holley data plate. For Model 4500. Reads "Holley"	Holley Bros.	Co. Detroit
	Mich.	1911	21.95 each
6201GBQ	Holley float, made from modern material that will not be	effected by alco	ohol in fuels.
	Use your old hinge or one of the following hinges	1914-20	15.25 each
6201LGE	Cork float lever (hinge) early Holley G	1914-17	19.95 each
6201LGL	Cork float lever (hinge) late Holley G	1918-19	21.75 each
6201PG	Holley G float pin	1914-19	.40 each
		(A)	



108











6200L





6100DATA









6200RIV





6171C















6168 6165E







6212GJL2









6061	Holley G air venturi, aluminum	1914-19	27.95	each	
4470ST	Holley G bowl nut, large diameter nut, holds bowl on, brass	1917-20	11.50	each	
6048-9	Holley G Needle and seat. Original style. As the float rises	this needle	and seat	shuts	
	off the gas to the carburetor bowl.	1914-20	19.95	each	6
6212GJG	Holley G carburetor Modern 2 ball style valve that replace	es the origin	al needl	e and	
	seat. Eliminates sticking.	1918-19	23.95	each	1
6076	Holley G choke spring	1914-19	.75	each	1
6216	Holley drain valve only, fits all years	1912-27	6.95	each	













6200KV



HOLLEY NH and VAPORIZER PARTS

6193S NH & Vaporizer fuel level gauge, a quick and easy way to set the fuel level in the carbure-1920-27 9.95 tor

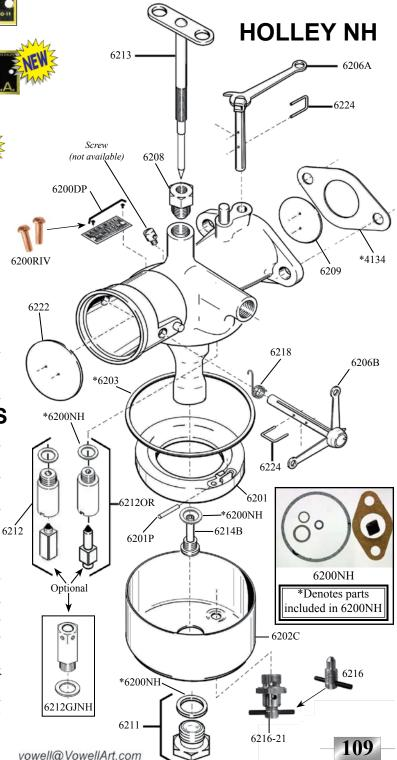
4582A Hot air pipe, stamped steel, extends from manifold to the carburetor to preheat the 1919-26 12.95 each

GASKETS and DATA PLATES

1920-26 1.95 6200NH Holley NH gasket set 6200V Vaporizer gasket set, HOLLEY, six piece 1926-27 1.95 6200VFORD Vaporizer gasket set, FORD, six piece set 1926-27 1.95 set

NOTE: The Ford Vaporizer carburetors have the Ford script cast into the casting that holds the bowl. The Holley Vaporizer carburetors do

6200KV Vaporizer gasket set. For Kingston Vaporizer only. 11 piece set. 1926-27 3.25 set NH data plate, with rivets 1919-22 6200DPE 1.50 each NH data plate, with rivets 1922-26 6200DP 6250DATA Vaporizer data plate, HOLLEY, brass, rivets to body of carb. 1926-27 3.95 each Vaporizer data plate, FORD, rivets to body of 6250DF 1926-27 4.95 each carb. 6200RIV Carburetor data plate rivets, brass. Fits most but not all carburetors. These are 1/16" diameter X 3/16" long and have an oval head 1919-27 .30 pair



FLOATS and PINS

6201	NH and Vaporizer float with lever, new lighter design	1920-27	20.95	each
6201P	Carburetor float lever pin	1920-27	.30	each
6202	Carburetor float hinge and rivets. This hinge rivets to the body	of the carbu	retor an	id the
	float is held onto this hinge with the 6201P float hinge pin.	1920-26	9.75	each
6202C	NH and Vaporizer carburetor float chamber, (bowl), Steel	1923-27	7.75	each
6203	Float chamber gasket	1920-26	.55	each

THROTTLE and CHOKE LEVERS

6206A	NH Throttle lever, long arm	1919-25	16.65 each
6206C	NH Throttle lever, short arm	1926	16.65 each
6206B	NH Choke lever, long arm	1919-25	16.65 each
6206D	NH Choke lever, short arm	1926	16.65 each
6217	NH carburetor throttle lever arm stop screw	1911-26	.85 each

CLAMP NUT, and THROTTLE PLATE

6208	Adj. needle clamp nut, for use with 6213	1920-25	3.45 each
6208B	Adj. needle clamp nut, for use with 6213B	1925-26	4.20 each
6209	NH carburetor throttle plate	1920-26	2.65 each
6224	Plate clip for Holley or Kingston. This clip is used to mount	both the thrott	le and choke
	plates into the carburetor.	1920-27	.85 each

BOWL NUT and NEEDLE & SEAT

6211	Holley NH bowl nut, brass. For side drain bowl	1920-23	7.95	each
6212OR	NH. and Vaporizer needle and seat. New and Improved Re	eproduction w	ith the C	OR-
	RECT size for proper fuel flow. Made to the original sp	ecifications. S	Solid Stai	nless
	needle with brass body. Comes with correct gasket. As the	ne float rises th	nis needle	e and
	seat shuts of the gas to the carburetor bowl.	1920-27	14.95	set
6212	NH and Vaporizer needle and seat, 2 piece set.	1920-27	15.50	set
6212GJNH	NH and Vaporizer. Modern 2 ball replacement for needle	and seat. (PA	ART #621	2 or
	6212OR) Eliminates sticking	1920-27	19.95	each

SPRAY NEEDLE and SPRAY NOZZLE

6213	NH spray needle assembly.	1920-25 12.95 each	1
6213B-31	NH spray needle assembly without U-joint and sleeve.	1925-26 16.25 each	1
6213B	NH spray needle assembly, with U-joint and sleeve	1925-26 26.95 set	t
6214B	NH spray nozzle	1920-26 6.25 each	1
4131	Adj. rod sleeve for lower end of part #4129B. This	sleeve attaches to the ad-	-
	justing needle in the carburetor and includes	the spider (U-joint part	t
	#4132)	1926-27 11.75 each	1
4132	Carburetor universal joint spider only	1926-27 1.25 each	1

DRAIN VALVE (Plug)

6216	Holley drain valve only, (plug) fits all years	1912-27	6.95 each
6216-2D	NH carburetor SCREW-IN drain valve body and valve	1917-18	17.50 each
6216-21	NH drain valve body and valve	1923-26	10.50 each
6216-91	Vaporizer drain valve body and valve	1927	12.25 each

CHOKE SPRINGS and PLATE

6218	Holley NH choke spring,	1920-26	1.00 each
6258	Vaporizer choke spring, original style	1926-27	1.25 each
6222	NH carburetor choke plate	1920-26	2.65 each
6224	Plate clip for Holley or Kingston. This clip is used to mount b	both the thrott	le and choke
— 110	plates into the carburetor.	1920-27	.85 each





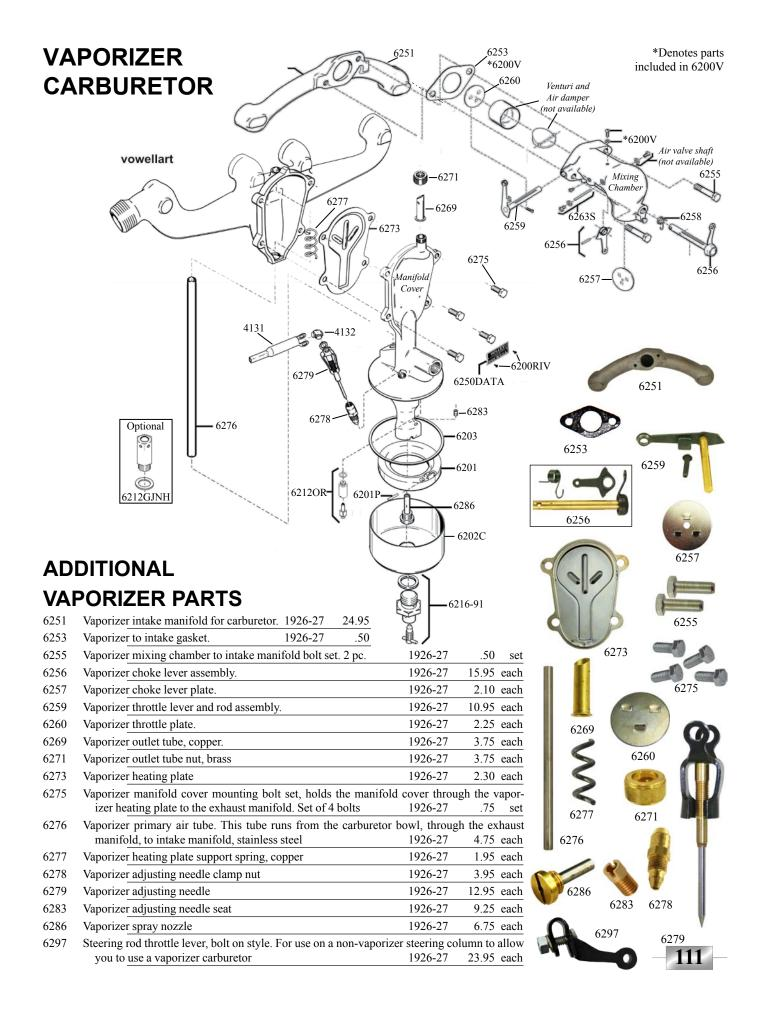






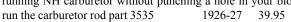






CONVERT VAPORIZER to NH CARBURETOR Linkage Kit

6299CL Vaporizer to NH Carburetor Linkage Kit. Conversion linkage, allows you to convert your 1927 vaporizer carburetor. To better running NH carburetor without punching a hole in your block to










6200REBB



6200REBL4L

REBUILT CARBURETORS

HOLLEY NH REBUILT CARBURETORS

These are often considered the best running carburetors for Model T's. They were originally used from 1920-1926, but can be used on all year cars.

NOTE: A rebuildable exchange core required or a \$75.00 refundable core charge will be added. Cores must be complete and must be the same make and model as the one purchased. Core charge will be refunded for cores received within 90 days. We will pay \$25.00 for additional complete, rebuildable NH carburetor cores

6200REBS Rebuilt H	Holley NH Carburetor, show quality, side drain	10	8.95	each
6200REB Rebuilt H	Holley NH Carburetor, show quality, center drain	1920-25 10	8.95	each
6200REBB Rebuilt I	Holley NH Carburetor, show quality, uses swiv	el style adjusting n	eedle	with
sleeve	for end of carburetor rod.	1925-26 10	8.95	each

KINGSTON L4 REBUILT CARBURETOR

NOTE: A rebuildable exchange core required or a \$75.00 refundable core charge will be added. Cores must be complete and must be the same make and model as the one purchased. Core charge will be refunded for cores received within 90 days. We will pay \$25.00 for additional complete, rebuildable Kingston carburetor cores

6200REBL4 Rebuilt Kingston L4 Carburetor, show quality 1921-24 139.95 6200REBL4L Rebuilt Kingston L4 late Carburetor, show quality, uses swivel style adjusting needle with sleeve for end of carburetor rod. 1925-26 139.95

MISCELLANEOUS OTHER CARBURETORS

ESTIMATE COSTS for rebuilding the following model carburetors: The following prices may vary. They depend on the original condition of your carburetor core and number of replacement parts needed. Your core must be received first for firm price quote.

	•		
6200R-L	Rebuilt Kingston L Carburetor, rebuilding estimate	214.00	each
6200R-K5	Rebuilt Kingston 5 Ball Carburetor, rebuilding estimate	475.00	each
6200R-K4	Rebuilt Kingston 4 Ball Carburetor, rebuilding estimate	267.00	each
6200R-00	Rebuilt Holley 4500 Carburetor, rebuilding estimate	455.00	each
6200R-50	Rebuilt Holley 4550 Carburetor, rebuilding estimate	455.00	each
6200R-12	Rebuilt 1912 Holley Carburetor, rebuilding estimate	455.00	each
6200R-BR	Rebuilt Holley G, brass Carburetor, rebuilding estimate	299.00	each
6200R-CI	Rebuilt Holley G, cast iron Carburetor, rebuilding estimate	229.00	each
6200R-H2	Rebuilt Holley 2 screw Carburetor, rebuilding estimate	334.00	each

Other Model T Carburetors

Can also be rebuilt, send core for an estimate.





HEINZE COIL BOX and SWITCH

Please Note: These early coil boxes are built to order only, please allow 5 weeks for delivery. (These boxes are NOT for use with 1913-27 later style Ford or KW coils)

4600	Coil box with lid, no hardware or wiring, for use with	n original style	coils only, un-
	finished. Excellent quality reproduction.	1908-13	599.95 each
4600C	Coil box with lid, for use with original style coils onl	y, Authentic sta	ain and finish.

Coil box with lid, for use with original style coils only, Authentic stain and finish. Does not include switch (Part# 4638A) but comes complete with hardware and wiring, correctly finished. Built to order. Please add approximately 4 weeks for delivery.

1908-13 999.95 each

4600CS Heinze coil box with lid, This box is wired. All the hardware and porcelains are included. Authentic stain and finish. Does not include the switch.

1911-13 799.95 each

Heinze coil box lid only, unfinished. Includes the following uninstalled parts; the correct screws that the cam latches hook onto and the coil retaining strips that mount inside the cover. May require small amount of fitting to individual boxes.
 Fits original style boxes only, including ours.
 1910-13
 141.60 each

4600LC Heinze coil box with lid. Comes complete with hardware and wiring. (Does not include switch). Authentic stain and finish. Includes the later style Corbin latches (these are a lunchbox style latch).

Late 1912-13 950.00 each

Heinze coil box with lid, no hardware or wiring, for use with original style coils only, unfinished. Excellent quality reproduction. Similar to the earlier 4600 style coil box but uses the later style Corbin latches (these are a lunchbox style latch).
 The latches 4601C are not included.

4602L Coil box Lid Original Type designed for Corbin Latches. Fits original style boxes only. May require a small amount of fitting to your box. Unfinished; Coil retaining strips included but not installed.

Late 1912-13 141.60 each

5000H Heinze wooden coil box, slanted top, correct size joints and slots, excellent quality, unfinished. This box is built to use the later 1914-27 style Ford coils only. The hardware is not included 1910-13 195.95 each

HEINZE COIL BOX BRACKETS

5000LS Heinze coil box latch set, duplicate of original cam style latch. Brass hooks, complete set for one coil box. 1906-12 72.95 set

5000LSS Heinze coil box latch set, duplicate of original cam style with Steel hooks complete set for one coil box 1912-13 63.95 set

4601C Corbin coil box latch set, Excellent reproduction. Brass plated steel as original. Includes rivets. This is a "lunch box" style latch. Complete set for one coil box.

Late 1912-13 54.95 set

5000LSRE Heinze latch set for wood coil box, 14 piece brass, not original style but an inexpensive alternative 1909-13 12.95 set

4602SC Heinze Coil box lid latch screws only. These are the screws that the cam style latch hooks onto. Slotted brass screws with the high round head as original, #10-3/8".

(These are included in part# 4601C) 1907-1913 12.50 pair

HEINZE COIL BOX LATCHES and BRACKETS

4607BR Heinze coil box mounting brackets solid brass brackets with steel studs. Correct style and special 5/16" X 20 tpi thread. For use with part# 4607N nuts and washers (These were paint these black for late 1912 and 1913 boxes.) 1908-13 69.95 set

4607N Nuts only for original style Heinze coil box mounting brackets, these are the hard to find original size nuts. Set of 4, (will not fit non-original style mounting brackets) 5/16" x 20 tpi. For use on brackets part# 4607BR 1908-13 37.50 set

Heinze coil box mounting bracket solid brass stud only, often missing from original boxes. This stud may complete your brackets. 4 studs per car, sold each. Duplicate of originals.

1908-13
15.95 each

5000MBH Mounting brackets for wooden coil box, steel. Original style for 1912-13 Heinze wooden boxes 1912-13 57.75 set

5000MBRE Mounting brackets for wood coil box, non-original style, steel 1909-13 14.95 set

















HEINZE CONTACT and TERMINAL PARTS

2023	Coil contact spring for inside bottom of Heinze and K box.	ingston coil boxes, 1908-13	4 required 8.50	
4600P	Coil Box Porcelains, correct 1" unglazed porcelains for (Kingston was glazed).	or the Heinze box o 1906-13	nly. 10 pe 15.95	er set
4604-11	Heinze coil box contact/terminal bolt assemblies, conhave been soldered to brass terminal bolts. Original pieces. Set also includes two plain terminal bolts connections. Studs are 2" long.	l thread. Exactly rep	olaces orig	ginal
4604-13	Heinze coil box contact/terminal bolt assemblies, conhave been soldered to brass terminal bolts. Original pieces. Set also includes two plain terminal bolts connections. Studs are 2-1/4" long.	l thread. Exactly rep	olaces orig	ginal
4223	Heinze Coilbox porcelain Retaining Nut set. Special 10-32 thread. (Also used on Kingston 1909-13 and	*		

1911-13

1909-13

34.00

11.50

set



4223







4604-11

4604-13

4640L

HEINZE SWITCH AND KEYS

Large brass knurled nuts for coil box, set of 15.

of 10

5005KN

4638	Heinze switch with key, switch with 4 exposed mounted	screws,	superior qual-
	ity, face reads Mag-Off-Bat	1909	238.95 set
4639	Heinze switch key only, for above switch	1909	30.95 each
4638A	Heinze switch with key, exact duplicate of original,	face re	eads Mag-Off-
	Bat.	1910-13	238.95 set
4639A	Heinze switch key only, round knob.	1910-13	30.95 each
4640L	Heinze label, found on inside of lid, serial number blank		3.65 each





HEINZE COIL UNIT, Complete

4611-11	Heinze coil unit, COMPLETE NEW CONSTRUCTION	N! SHOV	V QUALITY!
	New wood case with correct box joints, alcohol ink st	enciled let	ter on side of
	box as original, brass contacts, points, complete top pla	te, insulato	or. Show qual-
	ity. Fits original coil boxes only.	1911	249.95 each
4611-12	Heinze coil unit, complete, all new, same as above but have 4	screws ho	ld top to wood.
	Fits original coil boxes only.	1912	235.95 each
4611-13	Heinze coil unit, same as above coil unit, but this coil	unit has	the late style
	points.	1913	199.95 each







Heinze coil units











4609-12











Lang's



HEINZE COIL TOP PLATE ASSEMBLY

Often coils have badly deteriorated or missing top plates. These exactly replace the originals. Complete with all pieces including insulators that go in base, fully assembled. (Points are not included).

,	*		
4617-11	Heinze coil top plate assembly	1911	54.95 each
4617-12	Heinze coil top plate assembly. This is the style	with an	Straight ratchet
	spring.	1912	42.95 each
4617-12L	Heinze coil top plate assembly. This is the late 1912 st	yle with a	n Angled ratchet
	spring.	1912	41.50 each
4617-13	Heinze coil top plate assembly.	1913	33.95 each
4609-11	Metal top coil insulator. Hard gray fiber, fits between the co	oil top and	the metal vibrator
	base.	1911	9.20 each
4609-12	Metal top coil insulator. Hard gray fiber, fits between the co	oil top and	the metal vibrator
	base.	1912	7.95 each
4609-13	Metal top coil insulator. Hard gray fiber, fits between the co	oil top and	the metal vibrator
	base.	1913	7.95 each

HEINZE COIL POINTS

	EL GOIL I GIIVIO
N972	Coil points, for Model N Fords. Used on Model N Heinze coils. Duplicate of original except tungsten contacts. 1907-08 63.50 each
N972R	Rebuilt Model N coil points. If you supply the original top knob, We can install a new contact and include new vibrator for your coil . NOTE: WE MUST HAVE YOUR CORE FIRST TO REBUILD, Please allow approx. 4 weeks for rebuilding.46.95 each
4608	Heinze coil point set, for Model S. These points are for coils with porcelain sleeves and a flat brass upper bridge. Exact duplicate of original with exception of the tungsten point (which was platinum originally). Show Quality. Pair for one coil. 1907-Early 1909 60.80 each
4616	Heinze coil point set, early style with copper plated magnet shield. Show Quality, for one coil 1911-12 42.80 each
4736	Heinze coil point set for 1 coil, one piece armature with no rivets.
4606	Heinze coil point mounting kit, for coils that use oval spacer, includes oval spacer, nuts, washers, and screws. Spacer sized for reproduction points, if originals are used, spacers must be filed shorter to fit. Used during 1908 and 1910-12. 1910-12 6.95 kit
4605	Heinze coil point mounting kit, late style with 2 round double spacer that support upper brass point. Also includes nuts, washers, and screws. Spacer sized for reproduction points, if originals are used, spacers must be filed shorter to fit. 1913 7.75 kit
4603H	Heinze coil box terminal brass bolt (ratchet terminal post). Threads into metal top plate, holds Part# 4613. 1908-13 6.95 each
4608E	Heinze bridge nut. Exact duplicate of the original domed nut. Correct for all Heinze coils, 1906 through the brass T era. 1906-13 3.50 pair
4612	Heinze bridge stud assembly: correct thread. Includes new stud insulators. 1911-13 5.95 each
4313E	Heinze coil adjusting nut, early style, stamped "ADJUST HERE", LARGER ratchet than #4613. LARGE spurred brass nut. Same thread as original. Slot accepts original and reproduction point forks. 4 per car. 1906-11 28.00 each
4613	Heinze coil adjusting nut, Large knurled brass nut used to adjust point tension. Same thread as original. Slot accepts original and reproduction point forks. 4 per car. Original to 1911-13 but fits all years 1906-13 13.50 each



JACOBSON-BRANDOW COIL & BOX

hardware not included).

Please Note: These early coil boxes are built to order only, please allow 5 weeks for delivery. (These boxes are NOT for use with 1913-27 later style Ford or KW coils)

(111050	boxes are NOT for use with 1913-27 fater style Fold of RW colls)
42500	Jacobson-Brandow coil box. This box is wired. All the hardware and porcelains are included. Authentic stain and finish. NOTE: DOES NOT INCLUDE THE SWITCH Part# 4252SW or COILS # 4256. 1910-11 1150.00 each
4250U	Jacobson-Brandow coil box, with lid. Wood box only, no hardware, unfinished. 1910-11 599.95 each
4255	Jacobson-Brandow coil box lid only, unfinished (latch screws are included but not installed) 1910-11 153.60 each
4261S	Jacobson-Brandow coil box. Stained and finished. Includes all the hardware and porcelains. Switch not included, part# 4252SW. Used in the Summer of 1911 only. (Will only fit the original style and our J&B coil units which are not included). 1911 899.95 each
4261	Jacobson-Brandow coil box. 1911 style (will only fit the original style J&B coil units which are not included). Unfinished wood, comes with wire and internal buss bar for primary pickup and special switch contacts installed in the wood. No switch or other hardware is included. 1911 640.00 each
4262	Jacobson-Brandow lid only for coil box, 1911 style. 1911 149.95 each
5000JB	Jacobson-Brandow wooden coil box, slanted bottom, correct size joints and slots, excellent quality, unfinished. Made to use with later 1914-27 style coils only, (switch and





1910-11 195.95 each

4252SW	Jacobson-Brandow ignition switch with key, Ford Script.	1910-11	399.50	each		
4252KEY	Jacobson-Brandow switch key, Black knob with brass stem	1910-11	32.95	each		
4267	Jacobson-Brandow switch key. 1/4" diameter with full length Correct pointed oval head.	key gib on 1911	side of s 37.95			
5000LS	Jacobson-Brandow coil box latch set, duplicate of original cam complete set for one coil box.	style latch 1906-13	Brass he 72.95	ooks, set		
4254B	Jacobson-Brandow coil box to firewall mounting cast brass brackets with steel studs, does not include 4254BN.	brackets. e stud nut 1910-11	Unpoles which 149.95			
4254BN	Jacobson-Brandow nut set, for mounting coil box to firewall brass washer faced nuts. For use with 4254B. Set of 4.	. Set includ 1910-11	des four 27.95	solid set		
4223	Jacobson-Brandow Coilbox porcelain Retaining Nut set. Specinuts with a 10-32 thread. Set of 10	al brass, th 1909-13	ick 7/16' 34.00	' hex		
4254TS	Jacobson-Brandow terminal/contact assembly set. Unique Complete set for one box, includes brass screws for wire coils.					
4256	Jacobson-Brandow coil unit, complete. Exact reproduction style wood coil box only. Show quality. Tested, calibratall.			in-		
4263	Jacobson-Brandow coil unit, complete. This style was only used Exact reproduction. For original style and our wood coil ity. Tested, calibrated and ready to install.			qual-		
4252S-10	Jacobson-Brandow coil points, for 1910 coils. All new upper tungsten points. Buffed and polished to show quality.	and lower	bridges 46.70	I		
4252S-11	Jacobson-Brandow coil points, for 1911 coils. All new upper tungsten points. Buffed and polished to show quality.	and lower	bridges 46.70			
4264-5	Jacobson-Brandow coil points. These are the 6 piece assembly oused in the summer of 1911. 1 assembly does one coil.	coil points t 1911	hat were 119.95	-		
NOTE: All the parts for Jacobson-Brandow coils are available individually. Inquire for pricing.						

•

KINGSTON COIL BOX - 1909-13

Please Note: These early coil boxes are built to order only, please allow 5 weeks for delivery. (These boxes are NOT for use with 1913-27 later style Ford or KW coils)

4200 Kingston coil box with lid, correct joints and dimensions. For use with original size 1909-10 or 1911-12 coils only. Wood box only, includes NO hardware or wires. Not pre-drilled for brackets so you can fit to your year brackets. 1909-12 619.95 each

4200-09C Kingston Coil Box with lid and name plate. Original style. Complete with all parts except the switch and coils. Authentic stain and finish, fully wired, correct porcelains and original style brass angled brackets. For use with original size 1909-10 coils only.

1909-10 1175.95 each

4200-12-C Kingston Coil Box with lid and name plate. Original style. Complete with all parts except the switch and coils. Authentic stain and finish, fully wired, correct porcelains and original style steel brackets. For use with original size 1911-12 coils only.

1911-12 995.95 each
4230 Kingston Coil box lid, unfinished. May require fitting to box 190-12 144.95 each

5000K Kingston wooden coil box, flat top, correct size joints and slots, excellent quality, unfinished. Made to use with later 1914-27 style Ford coils only, hardware not included 1909-13 195.95 each

KINGSTON BOX SWITCH - 1909-1913

4704	Kingston coil box switch with key, all brass cover.	1909-10	268.95	set
4705	Kingston coil box switch with key.	1911-12	233.00	set
4704K	Kingston switch key only.	1909-10	36.95	each
4705K	Kingston switch key only.	1911-13	32.00	each

KINGSTON COIL UNITS and Parts-1909-12

Kingston coil unit, complete, exact reproduction, show quality. Fit original coil boxes only. Used in 1909-1910 but will fit Kingston boxes through 1912. 1909-12 349.95 each



4232	Kingston Complete coil unit. "No Bridge" style. Show quality. Ready to install in your
	coil box. 1911 359.95 each
4238	Kingston coil unit, complete, exact reproduction, show quality. Fit original coil boxes
	only. Sold each. 4 per car 1911-12 389.95 each
4236-7	Kingston coil points, for 1911-12 coils. For use on original coils, 1 kit for 1
	coil. 1911-12 41.25 each
4201-3	Kingston coil points for 1909-10 coils. Includes new adjusting knob with contact, lower
1001	vibrator (2 piece type) and vibrator hammer assembly. 1909-10 65.95 each
4201	Kingston Coil adjusting knob with contact. (Upper) 1909-10 34.95 each
4205	Kingston coil unit bracket/lift grip. Retains the coil in the coil box by thumb nut. 4 per
1001.5	car. 1909-10 13.75 each
4234-5	Coil points for the "No Bridge" style Kingston coil unit . 1911 42.90 each
4235N	Kingston Coil upper screw lock nut, brass, for "No Bridge" style 4
	coil 1911 7.95 each
4667	Kingston tension spring, stainless steel, used with points #4236-7. Spring that the adjust-
1661	ing knob # 4239 bears down on to change the points tension. 1911-12 8.75 each
4661	Kingston coil point bracket. Also forms lifting grip. Frequently broken if coil unit is 4: dropped. Exact duplicate for show coils 1911-12 15.00 each
4220	Tr.
4239	Kingston adjusting knob, brass. The large knurled brass knob that adjusts point tension on 4238
4240	Kingston ratchet for adjusting knob. Brass, mounts against adjusting knob on top of
4240	coil. This is often found broken on original coils. For use on the 1911-early 1912 "no
	bridge" style coils, part# 4232. 1911-12 15.95 each
KING	STON COIL BOX HARDWARE 1909-1913
5000LSK	Coil box cover latch set for Kingston coil box 1909-10 29.95 set
5000KP	Kingston name plate for front of coil box 1909-13 33.50 each
4200L	Kingston coil box lid label for 1911-1912 style, Kingston coil box, Reproduction of orig-

5000KP	Kingston name plate for front of coil box	1909-13	33.50	each
4200L	Kingston coil box lid label for 1911-1912 style, Kingston coil b inal instruction label that was varnished into the coil box lid		action of 3.50	_
5000MBK	Kingston coil box mounting bracket, solid, polished brass, o hold coil box to firewall, comes with brass threaded studs. Inut set, part number 4212N which is not included)			
5000MBKS		riginal style	brackets	s that
5000MBKI	Mounting brackets for wooden coil box, steel. Original sty wooden boxes. Complete with brackets, stainless studs, br and mounting nuts (5/16 X18 tpi).			-
4217	Kingston (and Jacobson-Brandow) coil fastener nut. Special to studs on back of the coil box to hold coils in box. Used on Set of 4			
4212N	Kingston brass nut set of 4, mounts coil box to firewall. Specbrass washer faced hex nuts. For use with 5000MBK.	cial thread a	and size 27.95	solid set
4225TS	Kingston coil box terminal/contact set. Fully assembled. Brass contacts for coils.	screws for 1909-12	wires, bi 82.95	
4227	J&B and Kingston coil box terminal thumb nut set. Hold the w Correct shape and knurling, 10-32 thread. Set of 15	ires to back 1909-12	of term 42.40	nals.
2023	Coil contact spring for inside bottom of Kingston and Heinbox.	ze boxes, 4 1908-13	required 8.50	•
5005E	Coil box porcelain, Kingston coils, glazed, each. 1-1/4" long.	1909-13	1.95	each
5005ES	Coil box porcelain, Kingston coils, glazed, set.	1909-13	17.95	set
5005KN	Large brass knurled nuts for coil box, set of 15.	1909-13	11.50	set
4223	Porcelain retaining nut set of 10. Special brass thick hex nuts.	1909-13	34.00	set
5000MBRE	Mounting brackets for wood coil box, non-original style.	1909-13	14.95	set



4201















4217

4225TS

K-W COIL, BOX and SWITCH - 1912-17

PLEASE NOTE: The Original 1912-13 K-W Coil Boxes use a unique size wooden coil unit that measures 5-3/4" tall x 2-9/16" x 2-5/16. (These boxes are NOT for use with 1913-27 later style Ford or KW coils which measure 5" tall x 3-1/2" x 2-1/8")

<u>PLEASE NOTE:</u> These early coil boxes are built to order only, please allow 5 weeks for delivery.

4675B	K-W coil box, Authentic stain and finish, just add front switch and 4 coils and this
	is ready to install. This box is wired, all the hardware and porcelains are includ-
	ed. NOTE: Does not include the switch Part# 4678KW 1912-13 995.00 each

4676 K-W coil box with lid, correct latches included. Wood box only, no hardware, unfinished. 1912-13 649.95 each

K-W coil box lid only, unfinished wood. May require slight fitting to individual boxes. Lid latch pieces included. 1912-13 159.95 each

4676L	KW Latch set for wooden coil box, exact	t reproduction of an original late	h set. Incl	udes
	12 mounting screws.	1912-13	119.95	set

4676T KW Terminal bolt set for coil box, includes the special square shoulder brass bolts, 2-5/16"long and bronze contacts. 1912-13 139.95 set

 4678KW
 K-W. coil box switch with key.
 1913
 258.95 set

 4678
 K-W switch plate only, brass
 1913
 14.25 each

4678KEY K-W switch key only. 1913 30.95 each

Ford & KW wooden coil box adjusting nut 8-32 thread solid brass thumb nut with knurled edge. Duplicate of original. 4 per car 1913-17 6.95 set

674TNA Ford & KW coil unit adjusting nut, 10-32 thread, solid brass thumb nut with knurled edge. Duplicate of original. 4 per car 1913-17 6.95 each

5008AB Metal top coil Point Base. The lower point piece attaches to this part, all screws are included. Used on metal topped coils, including the 1912-1913 KW large size unit.

1913-18 38.95 each

679 Lower coil point (Vibrator) mounting screws. These are the special size small screws that secure the lower point (vibrator) to its base, part# 5008AB. 1 pair per coil.

1912-17 4.55 pair

HAND CRANK COIL TESTER

500HCT Hand Crank Coil Tester. Kit to make your own Ford service Hand Crank Coil Tester. Everything needed except for flywheel, magnets, and mag ring. Includes high quality castings, gauges, wiring and instructions. This machine is an excellent way to test Model T coils.

1913-27 959.00 kit

COIL TESTERS and TOOLS

500STRO Strobo-Spark, modern coil tester. The only tester that is actually superior to a hand cranked magneto tester because it operates the coil at a real world engine speed with appropriate voltage applied. It features direct meter reading of the coil internal capacitor and a reading of coil current in Amps for precise adjustment. Strobe output indicates "double spark" or other erratic coil problems. 1913-27 355.25 each

500STRO-EU Strobo-spark, modern coil tester. Same as 500STRO however MADE FOR CUS-TOMERS OUTSIDE THE UNITED STATES. This tester is 240V and AC/50. It must be special ordered with the correct power plug. Please contact us with a description of your outlet.

500TEST Coil and Spark plug tester for Model T, Battery powered, excellent quality, USA made, easy to use, comes with instructions 1913-27 135.00 each

500CB Coil beeper to test windings. A neat little tool you can take to flea markets. It checks to see if the windings are good in a coil unit. 1909-27 26.75 each

5008CST Coil point cushion adjusting tool. Special size tool, one end is for adjusting original coil points and the other is for the reproduction coil points 1913-27 10.50 each

5008AH Model T coil adjusting hammer, brass head to lessen damage to points, steel handle, beveled face to lessen crowning, beveled head to slip under point.

118 point.

1913-27 37.50 each













FORD COIL BOX and LID - 1914-1927

4726	Coil box with cover, This is a steel box and cover. The latche to hold the cover on and are brass plated steel. Excellent cates of original, a must for show cars (NOTE: the switch	t quality parts th and guts a	, exact or re not in	dupli- iclud-
	ed)	1913-14	299.95	each
4726COV	Coil box lid only, steel. one piece design with rounded con	rners for flat	top style	e coil
	box.	1913-14	169.95	each
4727B	Coil box lid, one piece, stamped steel, one piece design with	rounded corr	iers. For	slant
	top style coil box.	1915-17	122.95	each
4600BLS	Coil box latch set, brass plated steel, exact duplicate of orig	inal, a must f	or show	cars,
	has original logo. Complete set for one steel coil box.	1913-17	84.00	set
4600NLS	Coil box latch set, nickel plated steel, exact duplicate of	original, a m	nust for	show
	cars, has original logo. Complete set for one steel coil	box NOTE:	Bottom	n half
	of latch can be used on later coil boxes, the top half is	built into the	cover	of the
	box.	1917-25	84.00	set
5004	Coil box cover, for slant top style coil box, Ford script. 3	piece design	with w	elded
	seams.	1917-25	27.50	each
5004B	Coil box cover, with latch clips	1926-27	24.95	each









COIL BOX COVER GASKET - 1926-27

5004C Coil box cover gasket 1926-27 1.95 each



FORD COIL BOX MOUNTING HARDWARE

4725HS Ford metal coil box hardware kit with brass clip latches. Complete correct hardware set for rebuilding your metal box. Includes correct terminal bolts with contacts, 7/16" brass hex nuts and thumb nuts, fiber washers and brass clip latch-1914-16 135.00 Metal Coil box mounting bolt and nut set for 1915-1921 cars with wood firewalls. Cor-4725XB rect shape bolt heads and thick nuts set Metal Coil box mounting bolt and nut set for 1922-1923 cars with wood firewalls. Cor-4725XC rect shape bolt heads and thick nuts 1922-23 6.50 4725XD Metal Coil box mounting bolt and nut set for 1924-1925 cars and 1924-1927 TT Trucks with metal firewalls. Correct shape bolt heads and thick nuts 1924-25 set







FORD COIL BOX SWITCH - 1913-1922

Ford coil box switch complete with best quality switch parts, base and brass switch face plate. The is correct bakelite plastic switch used in 1913-15, however it can be used to replace the later 1916-1922 metal switch if it is missing. 1913-22 273.95 set

Ford coil box switch base only, replace your broken switch base with a new Bakelite plastic housing, uses your original contacts and switch hardware 1913-15 87.95 each

Ford switch face plate only for coil box 1914-22 11.95 each



SWITCH INNER CONTACT LEVER

Switch Inner Contact Lever, for Ford Switch. This ignition switch inner contact lever turns when the switch key is rotated. It is one used in the Ford style switches. (These switches use cover plate part# 4730).

1913-22

45.95 each





Used and NOS Parts Call for Availability

4728



Technical Support 978-939-5500




COIL BOX REBUILDING KIT - 1915-25

5000RK Coil box rebuilding kit, Includes wood kit, copper contact set, terminal bolts and nuts, insulating washers, and porce-1915-25 69.95

COIL BOX WOOD, Waterproof!

- Excellent quality

"Re-Wood" your 1913-27 metal coil boxes with a tough new waterproof material that will put an end to misfiring caused by dampness or old, loose wood. No lost show points - invisible when lid installed. Contains back and bottom, wood installation fasteners, wire, rivets instructions and wiring diagram. Made exactly per Ford specifications. Has proper center brace slot for part #5002STP. More than 75,000 volt insulation even when wet Slick surface aids in easy coil insertion/extraction. *Note:* Does not contain copper contact set, terminal bolts and nuts, insulating washers, and porcelains.



5000-5001RK	Coil box wood replacement kit, WATERPROOF	1913-25	66.95	set
5000-5001RKB	Coil box wood replacement kit, WATERPROOF	1926-27	66.95	set

COIL BOX WOOD, Hardwood

5000WM	Coil box	x replacement	wood	set,	solid	hard	wood,	no	glue,	less	problems	when
	wet.								19	915-2	5 32.45	set
5000BWM Coil box wood set, hard wood as above.					19	926-2	7 34.95	set				

COIL BOX WOOD, Plywood

5000W	Coil box replacement wood set, original style.	1913-25	21.95	set
5000BW	Coil box replacement wood set, original style.	1926-27	25.95	set

FORD COIL BOX HARDWARE

taches back wood and front metal

5001CONBQ Coil box contact set, Original Quality. Made to original Ford specifications. Will not fatigue over time and loose their springiness giving your coils very good contact. Phosphorus bronze. (The other sets being sold so far do not have this ability and will allow the coils to lose contact as you travel down the road) 1913-25

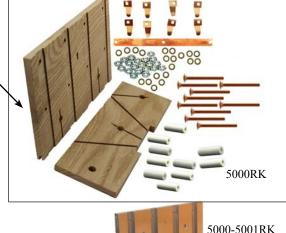
5001BCONBQ Coil box contact set, Original Quality. Made to original Ford specifications. Will not fatigue over time and loose their springiness giving youy coils very good contact. Phosphorus bronze. (The other sets being sold so far do not have this ability and will allow the coils to lose contact as you travel down the road) 1926-27 34.50

5001CON Coil box copper contact set, 9 piece. Lacks spring quality to maintain good contact. Not recommended for cars that are used much. 13.95 Metal support strap, prevents coil box from bowing outward. Mounts inside coil box, at-5002STP

	tuenes such wood und from metal	1/22 27	2.70	cacii
5005	Coil box porcelain, 1-1/4 long, non-glazed	1914-25	1.25	each
5005-10	Coil box porcelain, set of 10	1914-25	12.95	set
5005TA	Coil box terminal bolt set of 10, for early Ford metal coil size brass carriage bolt, 2-5/16" long. They solder easily rust	to terminal	-	won't
5005T		1913-13		each
	Coil box terminal bolt, 2-1/8"		.43	eacn
5005W	Coil box insulating washer set	1914-25	2.75	set
COOCNI	Cail has tampinal and hasa	1016 25	10	1-

5005W	Coil box insulating washer set	1914-25	2.75 set
5005N	Coil box terminal nut, brass	1916-25	.10 each
5005NS	Coil box terminal nut, steel	1916-25	.30 each

5005S Coil box terminal set, complete set of bolts, nuts, porcelain tubes, and insulating wash-1915-25 23.50 5005BS Coil box terminal bolt set, 20 piece 1926-27 3.25



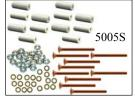
















Order Phone 9-5:30 EST 800-T-PARTS-1 (800-872-7871)



1922-27

2.95 each

Order Online www.modeltford.com

FORD and K-W COIL UNIT PARTS

. •	
4682-3	K-W Coil points. Exact Reproduction of the points for the unique larger wooden KW coil units. These require an original style point base Part# 5008AB. The points have no "1914" patent date on them. Includes points for one coil. 1912-13 37.95 each
679	Vibrator screws, 1 pair per coil. These are the special size small screws that secure the vibrator to its base. 1913-1918 4.55 pair
5007HW	Coil top hardware kit, includes all the hardware needed to mount points for one wood top coil 1914-27 5.95 set
5007S	Shims for coil spacers, Used to raise spacers that have been sunken d8e to the wood compressing around the studs. Properly aligns points. 2 pair may be required if the bottom of the spacers are more than 3/32" below the top of the coil 1914-27 .60 pair
5007PR	Coil Primary Winding. This is for rebuilding your old cores. 1909-27 22.95 each
5007SEC	Coil Secondary Winding. This is for rebuilding your old cores. 1909-27 44.85 each
5008	Coil points, brand K-W 1914-27 9.25 each
5008ESP	Brass bridge springs, exact duplicate of original, made a little taller for the early metal-topped K-W coils 1914-17 4.90 each
5008SP	Upper bridge spring new, duplicate of Fords original for 1917-27 K-W coils 1917-27 2.10 each
5008INXE	Metal coil top rebuilding kit, has no patent date on points, for Ford or K-W coils. Includes the points, insulators and all the hardware needed to properly rebuild one metal top coil. (Does not include the brass top cover) 1913-15 72.80 kit
5008INX	Metal coil top rebuilding kit, with "PAT 1914" on points, for Ford or K-W coils. Includes the points, insulators and all the hardware needed to properly rebuild one metal top coil. (Does not include the brass top cover) 1915-18 43.95 kit
5008IN	Ford/K-W [Metal Topped] coil hardware insulator kit for one coil. Included 4 round stud insulators and 2 large flat pieces that install under the points. 1913-18 6.80 kit
5008AB	Metal top coil Point Base. The lower point piece attaches to this part, all screws are included. Used on metal topped coils, including the 1912-1913 KW large size unit. 1913-18 38.95 each
5009B	$ \begin{array}{c ccccccccccccccccccccccccccccccccccc$



5008IN





5007BQ (PICTURE SHOWS SET OF 4)

K-W WOODEN COILS

4732

5007RBR

KW coil unit, complete. Exact reproduction of the unique late 1912-13 K-W coil unit. Show quality. For use with original 1912-13 wooden coil boxes. Tested, calibrated and ready to install. Warranty

1912-13 369.95 each

REBUILT COIL UNITS, Complete METAL TOP, WOODEN COIL UNITS, 1913-17

CORE CHARGE FOR METAL TOP COILS Part# 4732 and 5007RBR

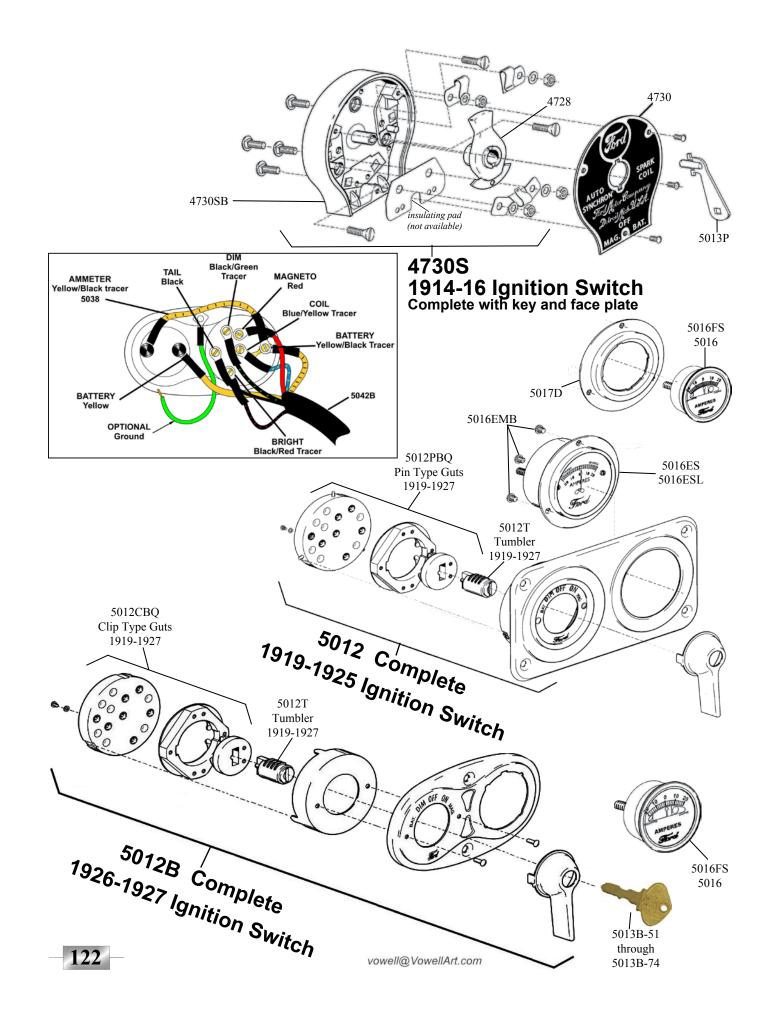
A rebuildable exchange core required or a 40.00 refundable core charge will be added. Core charge will be refunded for cores received within 90 days. (We will pay 15.00 for extra rebuildable metal top coils). Coil Cores must have complete top hardware that is not rusted to the point where they can not be removed with normal tools. The wood can be marred but must be refinishable with no major chips, cracks or damaged dovetail joints. The three round metal coil box contacts must be intact and not damaged. Coils that have been bead or sandblasted are not acceptable. The primary and secondary windings must be intact. This can be checked with a tool such as 500CB or we will check it when we receive it. Coils that do not meet these requirements will not receive the refundable core credit.

Brass or Copper Top Coil Unit, Show Quality. An original coil that is rebuilt with an ALL NEW HARDWOOD CASE that is made from the original specifications. New hardware, points and capacitor are added and it is precisely adjusted and pre-tested. (The original primary and secondary windings are reused.) 4 per car. Note: the core requirement listed above. 1913-17 95.95 each

Brass top coil unit. Original core rebuilt with new points, condenser, etc. The wood is then rebuilt and varnished. Rebuilt coils are pre-tested on a Ford Hand Crank Coil Tester before shipping and are ready to install and use. 4 per car. Note: the core requirement listed above. 1913-17 73.95 each



5007RBR



WOOD TOP, WOODEN COIL UNITS, 1917-27

CORE CHARGE FOR WOOD TOP COILS, Part# 5007BQ and 5007R

A rebuildable exchange core required or a 30.00 refundable core charge will be added. Core charge will be refunded for cores received within 90 days. (We will pay 10.00 for extra rebuildable coils). Coil Cores must have complete top hardware that is not rusted to the point where they can not be removed with normal tools.. The wood can be marred but must be refinishable with no major chips, cracks or damaged dovetail joints. The three round metal coil box contacts must be intact and not damaged. The primary and secondary windings must be intact. This can be checked with a tool such as 500CB or we will check it when we receive it. Coils that do not meet these requirements will not receive the refundable core credit. Some repro coils are not rebuildable.

5007BQ Wood Top Coil Unit, Show Quality. An original coil that is rebuilt with an ALL NEW HARDWOOD CASE that is made from the original specifications. New hardware, points and capacitor are added and it is precisely adjusted and pre-tested. (The original primary and secondary windings are reused.) 4 per car. Note: the core requirement listed above.

1917-27 69.95 each

5007R Wood Top Coil Unit. Original core rebuilt with new points, condenser, etc. The wood is then rebuilt and varnished. Rebuilt coils are pre-tested on a Ford Hand Crank Coil Tester before shipping and are ready to install and use. 4 per car. Note: the core requirement listed above.

1917-27 57.95 each

500CB Coil beeper to test windings. A neat little tool you can take to flea markets. It checks to see if the windings are good in a coil unit. 1909-27 26.75 each

IGNITION SWITCHES - 1919-27

Ignition switch assembly with 2 keys, black, (ammeter not included). Mounts on dash. 1919-25 72.95 set

5012B Ignition switch assembly with 2 keys, chrome plated, (ammeter not included). Mounts on dash. 1926-27 72.95 set

IGNITION SWITCH REPAIR KITS

Ignition switch repair kits. Check your switch before ordering to make sure you order the correct style of switch. Are your switch guts held in by pins or bent over clips. (See picture for detail)

5012CBQ Ignition Switch Back Piece only, Clip Type. Better material, workmanship and less problems than with less expensive version. To be used your own inner switch contact parts. This is the back piece that the wires attach to. 1919-27 35.95 each 1919-27 22.50 set

5012C Ignition switch repair kit with contacts, clip type. 3 piece set 1919-27 22.50 set 5012P Ignition switch repair kit with contacts, pin type. 3 piece set 1919-27 22.50 set 5012T Ignition switch tumbler assembly. This is the part of the ignition switch that the key in-

INST-PAN Instrument panel for depot hack, truck, and wood bodies. Mounts on the dash, and hold the ignition switch, part# 5012. Powder coated black. 1919-25 48.95 each

1919-27

16.80 each

True Fire Ignition System

serts into. Includes two #55 keys

New fully electronic, multi spark, ignition system. Replaces your 4 coils and timer roller. Slides into your original coil box and is hidden from view. Rotor and sensor module is hidden inside of original timer case. Unit has a simulated buzzing sound. Doesn't require any maintenance and has one moving component that triggers the main module. Easily installed in minutes, just remove your old coils and swap them with our single unit coil module. Remove your timer and roller then install our rotor and sensor module inside your timer housing.

5007TF True Fire Ignition System, Designed to fit into original steel coil boxes. For both six and twelve volt systems 1913-27 429.95 kit

5007TFH Heinze True Fire Ignition System, Designed to fit into an original Heinze coil box. For 6 or 12 volt systems 1909-12 449.95 kit







5012CBQ pin type 5012PBQ













4639	Heinze switch key only, for brass switch	1909	30.95 each
4639A	Heinze switch key only, round knob	1910-13	30.95 each
4704K	Kingston switch key only.	1909-10	36.95 each
4705K	Kingston switch key only	1911-13	32.00 each
4252KEY	Jacobson-Brandow switch key, Black black with brass stem	1910-11	32.95 each
4678KEY	K-W switch key only	1912-13	30.95 each
5013QBL	This key is made of steel which is what the originals were	made from.	Fits switch on
	Ford coil box, correctly made with round center, Excellen	it quality rep	production, du-
	plicate of original key	1913-22	20.75 each
5013P	Key, switch plug pin type, steel	1913-22	4.95 each
5013	Key, for switches on coil box, flat style	1913-22	4.65 each
5013B	Key, for later switches. (#5012 and 5012B) Please state numb	er (#51-74)	when ordering.
	The number is stamped on the key and on the tumbler face.	1919-27	8.50 each
5010 N 60T		0 . 11	E 1 1 1

5013-MSTR Master Key Set. Exact reproduction of the Master Key Set used by Ford dealers.

Consists of four flat keys riveted together with the key numbers stamped in an arc on the face of the keys. Numbers are from 51 to 74. They will fit any Ford ignition switch from 1919 through 1927 1919-27 37.95 set

AMMETER

5016ES Ammeter, Large Diameter Original Style, Ford Script. Built exactly from original specifications. It has steady readings even on rough roads, 20-0-20 scale and a Ford script. (Not recommended for use with an alternator.) 1919-25 72.95 each 5016ESL Ammeter, Large Diameter, Illuminated. An optional version of Part# 5016ES. It has a LED lit face. Will not fit 1926-27 ignition panel. 1919-25 78.95 each 5016EMB Ammeter Mounting Set, for mounting large diameter ammeters on original dash panels, 1919-25 will not work on reproduction panels .60 Ammeter, no script, 20-0-20, original for 1926-27, but will work on early switch plate if 5016 you add an adapter plate, part# 5017D 1919-27 6.95 each 5016FS Ammeter, FORD script, 20-0-20, as above 1919-27 9.95 each 5016NUT Ammeter insulated term nuts used to attach wires to ammeter. (Will only work with 1919-27 5016 or 5016FS) 1.85 pair Ammeter adapter plate, for use with ammeters Part numbers 5016 and 5016FS on 5017D pre-1926 ignition switch plate 1919-25 3.50 each

VOLTAGE METER, for use with ALTERNATORS

5016-6V Voltmeter, 6 volt, for use on Model T's that use an alternator. This item directly replaces your 1915-25 ammeter.

1919-25 69.95 each
5016-12V Voltmeter 12 volt for use on Model T's that use an alternator. This item directly replace.

5016-12V Voltmeter, 12 volt, for use on Model T's that use an alternator. This item directly replaces your 1915-25 ammeter. 1919-25 69.95 each

MAGNETO METER

A-MAGM Magneto Meter. Continuously monitors the magneto voltage of your Model T. This eliminates the guesswork when troubleshooting problems. It can be mounted into a 2" diameter hole or use the meter bracket (part# A-MAGMBR) to mount the meter under the dash or in any convenient location.

33.95 each

A-MAGMBR Bracket for use with the Magneto Meter (part# A-MAGM) This bracket can mount the meter under the dash or any convenient location. 6.25 each



















A-MAGMBR

STARTER

REBUILT STARTERS

Lang's Tech Tip: Make sure you remove the bendix before you try to remove the starter. If you don't you will cause damage to your magneto ring.



3380

Best Quality Rebuilt Starter!

Includes: New IMPROVED bronze bushing with neoprene seals to keep oil out of starter Part# 5105SK. New IMPROVED Starter Shaft Bearing & Spacer kit (Part# 5106RB). Rebuilt brush plate with new insulators and new brush set, rewrapped fields, plus straightened and turned armature. New bendix end bushing, terminal stud and T strap as needed Cover Band. Pre-tested and painted before shipping NOTE: A rebuildable, unrusted starter core, complete with a starter cover band required or a \$60.00 refundable core charge will be added. We will pay 30.00 for additional good, used cores

5099RB Best Quality Rebuilt Starter

1919-27 375.95 each

5099R

Rebuilt starter, Does not include new bendix end bushing, or starter shaft modern bearing and spacer kit, Includes bushing Part# 5105SK and 5106. Turned armature and rewrapped fields. Reground and faced original brushes. Pre-tested and painted before shipping NOTE: A rebuildable, unrusted starter core, complete with a starter cover band required or a \$60.00 refundable core charge will be added. We will pay 30.00 for additional good, used cores

1919-27 161.95 each



3383U

3381

STARTER COVER

3380	Starter	drive	cover,	spun	steel.	This	cover	is	placed	over	the	ben-
	dix.								1919-	-27	10.75	each
3381	Starter c	drive co	ver gaske	t					1919-	-27	.50	each
3382	Starter c	over bl	ock off pl	late. Th	is flat, s	teel, pla	te is use	d wh	en the rui	nning a	ı car wi	ithout
<u>Ž</u> NE	the st	arter. It	replaces	the star	ter drive	cover.			1919-		3.15	
3383U	Front bl	ock off	plate for	starter (opening	This fl	at, steel,	plate	e is used	when t	he runr	ning a
	car w	ithout t	he starter	. It repla	aces the	starter i	motor.		1919-	-27	11.00	each
TSM1	Starter b	olock of	f plates, f	inned,	unpolisł	ed alur	ninum, p	olates	s block of	f both	starter	holes
	when	one is 1	not used.						1919-	-27	21.75	set









STARTER SWITCH


5014RE	Starter switch, U.S.A. made, excellent quality style switch, v	ery reliable,	comes with
	extension (part #5015) for those cars that require it. This brace	eket has beer	modified to
	increase strength and looks original when installed.	1919-27	22.50 each
5014	Starter switch assembly, mounts on frame by heel panel of seat.	1919-27	13.95 each
5015	Starter switch extension	1919-27	5.50 each

STARTER SOLENOID, Accessory

A-STSOL Starter Solenoid, (12 Volt), Accessory that does away with the troublesome original foot operated, mechanical switch. Also relieves the possibility of stepping on the foot switch while the Model T is running, which has proven to be very hard on starter bendixes.

1909-27 11.95 each

A-STSOLK Ignition Key Switch, Accessory 4 position ignition switch for use with starter solenoid Part #A-STSOL. 1909-27 10.95 each



Used and NOS Parts Call for Availability



Technical Support 978-939-5500

STARTER BENDIX

5018	Starter bendix, All new starter bendix assembly. All new problems that existed with older reproductions. Comes need to your bendix including a new bendix spring, head dix bolt and washer set and mounting gasket.	complete every	thing y	ou to l ben-
5021	Rebuilt Starter bendix. Cleaned, inspected for cracks, the CLUDES: A new starter head, spring, spring mounting sleeve for bendix. NOTE; An exchange rebuildable, union a \$30.00 refundable core charge will be added. We will ditional	g bolts, drive ke rusted, bendix o	ey, and	head juired ra ad-
5019	Starter drive head, reproduction	1919-27	8.75	each
5020	Starter drive key	1919-27	.30	each
5021-1/2	Head sleeve for bendix, (spins on end of bendix shaft)	1919-27	9.75	each
5021G	Starter Bendix drive gear with balance ring	1919-27	20.95	each
5021PS	Bendix collar pin and spring set	1919-27	4.25	set
5022	Bendix spring	1919-27	8.50	each
5023-4-5	Bendix bolt and washer set	1919-27	2.65	set
5025	Washer only from bendix bolt set	1919-27	.50	each







1919-27

1919-27

1919-27

1919-27

.85 each

.35 each

.30 each

8.75 each











5107



5108-INS

5113

5114

5115



STARTER BRUSH SETS and BUSHINGS

MOUNTING GASKET and SCREWS

Starter mounting gasket

Starter drive cover screw

COVER BAND

Starter motor mounting screw

Starter or generator cover band

5104	Starter brush set 1919-27 11.95	set
5105SK	Starter oil seal and bushing kit, Neoprene seal keeps engine oil out of set 1919-27 19.75	start- kit
5105M	Starter front oil seal only (for bendix end), modern neoprene seal that helps eliminat leaks, machining of part number 5105 is necessary. (5105SK sells this already chined) Comes with instructions 1919-27 5.75 of	ma-
5105	Starter shaft rear bushing, (bendix end) 1919-27 7.95	each
5106RB	Starter Shaft Modern Bearing & Spacer kit. Double sealed bearing that never need brication. (Replaces Part# 5106). 1919-27 27.25	s lu- kit
5106	Starter shaft front bushing, (brush end) 1919-27 4.55 (each
5108-INS	Starter Brush Plate Insulator Set, Made exactly to original specifications. They tougher than original because we make them out of electrical grade fiberglass. Un originals, these parts will resist cracking and moisture absorption and are a mus any quality starter motor rebuild job. Enough for one starter, this 4 piece set incl 2 Inner and 2 Outer Brush Plate Insulators. These parts do not require any trimm to fit. 1919-27 14.50	nlike st for udes
5108R	Starter brush holder assembly, rebuilt with new insulators. Riveted to end cap with per rivets Must have core first to rebuild, core must be complete with brush hol and springs. 1919-27 74.95	_ (



STARTER FIELD ASSEMBLY

5107	Starter field assembly	1919-27	72.95 each
5113	Starter field screw	1919-27	1.65 each
5115	Starter brush spring. Holds brushes tight against the armature.	1919-27	6.15 each

BODY to MOUNTING BRACKET SCREWS

5114 Starter and generator body to mounting bracket screw. Holds the mounting end caps to the round body case. 12 per car. 1919-27 1.50 each

5056

5059

5062

STARTER TERMINAL INSULATORS AND NUTS

5107TS	Starter terminal stud, this is the stud to which the cable attache	s 1919-27	4.75 each
5109	Terminal outer insulator	1919-27	2.50 each
5110	Terminal inner insulator, also fits generator	1919-27	.20 each
5112	Terminal nut	1919-27	.65 each





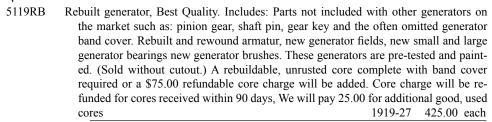






REBUILT GENERATORS

Lang's Tech Tip: Be sure that your generator is wired or grounded to something before starting your car. If it isn't it will cause damage to the generator.



Rebuilt generator, (sold without generator pinion gear and cutout.) Rebuilt with a turned armature and with new fields bearings and brushes. These generators are pre-tested and painted. A rebuildable, unrusted core complete with band cover required or a \$75.00 refundable core charge will be added. Core charge will be refunded for cores received within 90 days, We will pay 25.00 for additional good, used 176.95 each 1919-27 cores



5119RB 5119R





GENERATOR ARMATURE

5120R Generator armature, rewound. A rebuildable, unrusted core required or a \$50.00 refundable core charge will be added. Core charge will be refunded for cores received within 90 days, We will pay 5.00 for additional good, used cores 1919-27

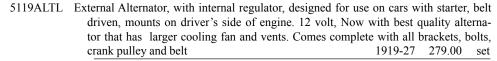
5120T Generator Armature Support Tool, Allen A-11. This is an excellent quality reproduction of an original tool that was made by the Allen Electric Mfg/ Company in Detroit, Michigan during the Model T era. It has the name and original part number cast on the face. It properly supports the the armature shaft so you don't bend the shaft when driving out the pin. Strong cast iron as original, Length -8", Width - 4-1/2", Height -3-1/4". 1919-27 89.95 each



ALTERNATORS

5119R

5119ALTE External Alternator, with internal regulator, designed for use on cars without starter or generator, belt driven, mounts on driver's side of engine. 12 volt, Now with best quality alternator that has larger cooling fan and vents. Comes complete with all 1909-19 brackets, bolts, crank pulley and belt 279.00



5119ALT12 Alternator, 12 Volt, directly replaces Model T generator, has INTERNAL regulator. Now a best quality alternator that has internal cooling fan and large vents. Does not fit on right hand drive cars. 1919-27 225.00 each

5119ALT6 Alternator, 6 Volt, directly replaces Model T generator, has INTERNAL regulator. Now a best quality alternator that has internal cooling fan and large vents. Does not fit on right hand drive cars. 1919-27 225.00 each





Used and NOS Parts Call for Availability



Technical Support 978-939-5500

VOLTAGE METER, for use with ALTERNATORS

Voltmeter, 6 volt, for use on Model T's that use an alternator. This item directly replaces your 1915-25 ammeter. 1919-25

5016-12V Voltmeter, 12 volt, for use on Model T's that use an alternator. This item directly replac-1919-25 es your 1915-25 ammeter. 69.95 each

VOLTAGE REGULATORS and CUT-OUT

Voltage Regulator 6 volt, outer appearance exactly like original cut-out, not just a di-5055VR ode but a complete modern regulator, no alterations needed to generator or wiring, protects generator and electrical system from burnout. Negative ground 1919-27 only. 66.95 each

Voltage Regulator 8 volt, allows you to install an 8 Volt battery and still use a stock 5055-8 T generator, 6 volt light bulbs can be used with this conversion. Outer appearance exactly like original cut-out, not just a diode but a complete modern regulator, no alterations needed to generator or wiring, protects generator and electrical system from 1919-27 burnout. Negative ground only. 84.95 each

Voltage Regulator 12 volt. Convert your car to use a 12 volt battery and 5055-12 still use a stock Model T generator, 12 volt light bulbs are the only other items needed to complete the conversion, outer appearance exactly like original cut-out, not just a diode but a complete modern regulator, no alterations needed to generator or wiring, protects generator and electrical system from burnout. Negative ground only. 1919-27 79.95 each

5055 Generator cut-out, original in appearance with no script on cover, diode version. For 1919-27 33.95 each negative ground only,

5055FS Generator cut-out, original in appearance with Ford Script, diode version. For negative 1919-27 ground only. 45.95 each

1919-27 5055MB Cut-out mounting bolt set, 4 piece set .95 Diode for generator cut-out, Negative ground. Converts your standard point style cut-5055DIO

out to a diode style. For negative ground systems only. The diode eliminates problems with points sticking. 5.95 each







GENERATOR MOUNTING GASKET and BOLTS

5057 Generator mounting gasket 1919-27 .65 each Generator mounting bolt set (2 short and 1 long bolt). Original bolt used a 5/8" wrench 5058 this bolt uses a 9/16" wrench. Short mounting bolt with the original size head which has a wider and thinner head and 5058H 4.50 each

uses a 5/8" wrench. One per car.







BODY to MOUNTING BRACKET SCREWS

Starter and generator body to mounting bracket screw. Holds the mounting end caps to 5114 the round body case. 12 per car. 1919-27 1.50 each

COVER BAND

Starter or generator cover band 1919-27 8.75 each

INSULATORS

5110 Terminal inner insulator, also fits starter 1919-27 .20 each

5119PL-BO Generator Brush Plate Insulator Set, Made exactly to Ford Factory drawing dimensions, out of electrical grade fiberglass. Superior to the originals, these insulators resist cracking and moisture absorption. Enough for one generator, no trimming re-1919-27 10.75 pair

Brush plate insulator, pair, ONE INSULATOR NEEDS TO BE MODIFIED TO BE 5119PL **USED** 1919-27





Order Phone 9-5:30 EST 800-T-PARTS-1 (800-872-7871)



Order Online www.modeltford.com

BEARINGS and FELT WASHER

5121	Small bearing, brush end bearing	1919-27	4.50 each
5122	Large bearing, driven gear end bearing	1919-27	4.75 each
5128	Small bearing felt washer	1919-27	.35 each

GENERATOR BRUSHES

5Z-806	Generator third brush holder wrench, one end for adjusting bru	ısh holder,	the othe	r end
	fits on the generator and starter outer terminal nuts.	1919-27	9.95	each
5125-6	Generator brush set	1919-27	7.25	set
5131A	Large brush holder	1919-27	8.25	each
5131B	Small brush holder	1919-27	7.25	each
5132R	Rebuilt brush plate holder Exchange core required first.	1919-27	52.95	each
5139	Generator brush spring. Hold brushes tight against the armature	.1919-27	5.95	each
5141B	Small brush adjustment screw	1919-27	.75	each
5141BNOS	Small brush adjustment screw and nut, NEW OLD STOCK	1919-27	2.00	each
5144NOS	Generator brush to terminal wire. NEW OLD STOCK	1919-27	2.50	each

5121 5122 5128 5123 5Z-806 5125-6

GENERATOR OUTER TERMINAL, and OILERS

5110	Terminal inner insulator, also fits starter	1919-27	.20 each
5123	Generator terminal bolt.	1919-27	4.95 each
5133	Terminal outer insulator.	1919-27	2.50 each
5134	Terminal nut	1919-27	.95 each



PINION GEAR

5136	Pinion to shaft pin.	1919-27	.20 each
5137	Pinion gear, made in the USA.	1919-27	17.95 each
5020	Pinion gear small key.	1919-27	.30 each



Generator field assembly. 1919-27 49.75 each

GENERATOR BLOCK OFF PLATE

TG1 Generator block off plate, finned, unpolished aluminum, blocks off generator opening on 1919-27 engines. 1919-27 14.95 each



5029END

WIRING DIAGRAMS

5039	Wiring diagram, for cars	and trucks equipped with st	arter and gen-
	erator.	1919-25	6.50 each
5039B	Wiring diagram	1926-27	5.75 each

WIRE and ENDS, SOLD BY THE FOOT					
5029END	Brass terminal end only for spark plug wires.	1909-27	.70	each	
5029W	Plug wire, yellow with black tracer, 9MM, sold by the foot	1909-27	1.75	foot	
5029BDR	Plug wire, black with double red tracer,	9MM, sold	by	the	
	foot	1919-27	1.75	foot	
5042WBKG	Black wire with Green tracer, 14 gauge cloth covered	1909-27	1.10	foot	
5042WBKY	Black wire with Yellow tracer, 14 gauge cloth covered	1909-27	1.10	foot	
5042WBL	Blue wire 14 gauge cloth covered	1909-27	1.10	foot	
5042WBLY	Blue wire with Yellow tracer, 14 gauge cloth covered	1909-27	1.10	foot	
5042WG	Green wire 14 gauge cloth covered	1909-27	1.10	foot	
5042WR	Red wire 14 gauge cloth covered sold	1909-27	1.10	foot	
5042WY	Yellow wire, 12 gauge cloth covered	1909-27	1.30	foot	
5042WYB	Yellow wire with Black tracer, 12 gauge cloth covered	1909-27	1.30	foot	
5042W	Black wire, 14 gauge, cloth covered, sold by the ft. Used f	or lights, horn,	access	sories	
	and more	1915-27	1.10	foot	



SPARK PLUG and MAG POST WIRES

Original Color and Style Plug Wires, Show Quality

NOTE: From 1919 thru 1927 the mag post wire was woven into the wire harness.

5029ORE	Spark plug & mag post wires, Brown, set of 5 wires	1909-14	24.50	set
5029ORT	Spark plug & mag post wires, torpedo, Brown, set of 5 wires	1910-11	24.25	set
5029ORA	Spark plug & mag post wires, Brown, set of 5 wires	1915-18	21.75	set
5029OR	Spark plug wires, Black with double red tracer, set of 4 wires	1919-25	15.50	set
5029ORB	Spark plug wires, Black with double red tracer, set of 4 wires	1926-27	13.75	set
5038	Ammeter to switch wire, yellow with black tracer	1919-27	1.85	each

Replacement Style, NOT Original Colors

5029T	Spark plug wire set, torpedo & open runabout	1910-11	13.95	set
5029	Spark plug wire set, yellow with black tracer	1909-25	13.55	set
5029B	Spark plug wire set, yellow with black tracer	1926-27	12.50	set
5027	Magneto post to coil box wire, yellow with black tracer	1909-19	4.75	each

WIRE CLIPS, BUSHINGS and SUPPORTS

	·			
2122X	Headlight wire bushing. These bushings insert into the hood s and prevents damage to the wires. Sold as one pair.	helf headlig 1917-25	tht wire 4.85	
				_
2107X	Tail light wire support clip set. 6 piece set includes 4 wired gr	ommets and	d the fib	er re-
	tainer and spring that holds the wire by the tail light body	1919-27	17.50	set
5033B	Commutator wire retainer, holds wires away from timer. Original	nal for 1923	3-25, bu	t will
	work on any year engine. 2 per car	1909-27	3.95	each
5033E1	Wire clip set, brass fire wall clip and pin, 2 hood shelf clips	1909-14	10.75	set
5033E2	Wire clip set, Stainless steel fire wall clip and	pin, 2	hood	shelf
	clips	1915-17	8.95	set
5033HS	Hood shelf mounted wire clip, only. Flat style	1909-24	4.95	each
5033HSBQ	Hood shelf mounted wire clip, only. Curved style	1909-24	10.95	each
5033	Commutator wire retainer, holds wires away from timer. Original	inal for 192	3-25, bu	t will
	work on any year engine. 7 per car	1923-25	1.25	each
5033S	Wire harness clip, set of 7	1923-25	8.50	set

TERMINAL BLOCKS

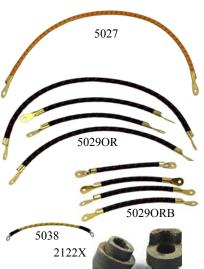
Terminal block, 5 contact points. For EARLY 1919 only. Used with wood firewall, duplicate of original, a must for show cars. Mounts on firewall. Has rounded corners (which where changed to square corners on all the future terminal blocks) 1919 19.95 each

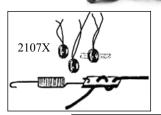
Terminal block, for cars with wood firewall, show quality, duplicate of original, a must for show cars. Mounts on firewall. Has 5 contact points. For use with wire harnesses that have the generator to ammeter wire in a separate harness. The extra wire passes through the firewall on the passenger's side of the coil box. 1919-21 19.95 each

Terminal block, for cars with wood firewall, show quality, duplicate of original, a must for show cars. Mounts on firewall. Has 6 contact points, for cars with the generator to ammeter wire in the regular wire harness 1919-23 17.75 each

5044E-OR Terminal block, for cars with steel firewall, show quality terminal block duplicate of original, a must for show cars! Mounts on firewall. 1923-27 17.75 each

Terminal block, with screws and washers, This is a replacement style part that can be used on all cars. Mounts on firewall. 1919-27 8.95 set











5044A



5044



5044E-OR



5044E

Order Phone 9-5:30 EST 800-T-PARTS-1 (800-872-7871)



Order Online www.modeltford.com

130

BATTERY / STARTER CABLES and SUPPORTS

5046HG	Battery to switch cable with sleeve, 29". Heavy	y 1/0 gauge 1919-27	wire as 35.95	origi- each
5046BHG	Battery to switch cable with sleeve, 34". Heavy	7 1/0 gauge 1919-27	wire as 37.95	origi- each
5046	Battery to switch cable with sleeve, 29"	1919-27	19.95	each
5046B	Battery to switch cable with sleeve, 34"	1919-27	19.95	each
5047	Battery cable support with grommet	1919-25	19.95	set
5047B	Battery cable support with grommet	1926-27	4.75	set
5047DBQ	Battery cable support grommet only, best quali	ty, exact co	py of or	iginal,
	Made from original specifications.	1919-27	12.80	each
5047D	Battery cable support grommet only	1919-27	1.25	each
5047B-TT	TT battery to switch cable support with grommet	1917-27	9.45	set
5049BOR	Battery to ground strap, original style	flat copp	er strip	o, 6"
	long.	1919-27	15.50	each
5049BRE	Battery to ground strap, non-original strand strap.	1919-27	8.25	each
5049BMB	Bolt with drilled shank that holds ground strap to	frame. Inclu	des caste	ellated
	nut, and cotter pin.	1919-27	2.00	each
5049SB	Bolt and Nut, for battery terminal end of cables an	nd straps	.35	each
5051	Starter switch to starter motor cable with sleeve	1919-27	17.10	each
5051HG	Starter switch to starter motor cable with sleeve	Heavy 1/0	gauge w	vire as
	original	1919-27	39.95	each
5051B	Starter cable loom sleeve only	1919-27	4.00	each













STOPLIGHT SWITCH and WIRES

5051B	Starter cable loom sleeve only	1919-27	4.00 each
3158HD	Brake light switch is designed just for Mode duty 60 amp sealed switch that can handle or 12 volts, Mounts on the BACK of the t full access to the transmission door. Unlil this one uses a spring to prevent wear and switch as you push down on the brake. Earable powder coated black mounting brakes Mountain Brakes and Ruckstell sed.	e 2 brake light ransmission can ke other stop damage to the sy to install a coket. Will all	ts, works on 6 cover, allowing light switches, he bracket and and adjust, du- lso work with
3158XS	Stoplight switch, original style, clamps on stars show cars. Marginal reliability		
3158RS	Stoplight switch with instructions, non-origina sion door cover.	l style, moun	ts on transmis- 16.50 each
3158FM	Stoplight switch, replacement style, mounts of the way which allows easy access to the removing wires. No holes are drilled in fraframe rail. Heavy duty switch.	transmission	bands without onto the lower
5014SLW	Stoplight wires, black wire from terminal blo switch to the light	ock to switch 1909-27	and from the 11.25 set





HORN WIRES

5042H Horn wire set, black wire for terminal block to horn button, and from horn 1915-27 Black wire, single strand, 14 gauge, cloth covered, sold by the 5042W foot. 1915-27 1.10

Used and NOS Parts Call for Availability



Technical Support 978-939-5500

5042H

131

5014SLW

WIRING KITS - ORIGINAL STYLE

All the kits in this section contain the correct original color and style wires for show quality cars.

WSOR	Wiring Kit - All show quality, original style wires. Car wit	2	, ,	
	pedo roadster) set includes: 5030NOR and 5029ORE.	1909-14	121.95	set
WS1EOR	Wiring Kit - All show quality, original style wires. set inc	cludes: 5030NO	R, 50290	ORE,
	7488X and 7489-90X (Used until November 1916)	1915-16	129.95	set
WS1OR	Wiring Kit - All show quality, original style wires. Cars v	vith electric hea	dlight ar	nd no
	starter, includes: 5030 and 5029ORA.	1917-19	39.95	set
WS2OR	Wiring Kit- All show quality, original style wires. For ca	ars with starter a	and gene	erator
	with the coil box on the firewall, (also for 26-27 trucks	s), Set includes:	5031, 5	5041,
	5042, 5042H 5029OR and 5038.	1919-25	89.45	set
WS3OR	Wiring Kit- All show quality, original style wires. For ca	ars with the coi	l box m	ount-
	ed on the engine. Set includes: 5031B, 5041E, 504	2B, 5042H, 50	29ORB,	, and
	5038	1926-27	85.95	set

WS4ORH Battery and starter cable set, Original style and gauge, show quality, Heavy 1/0 gauge

1919-27



WIRING KITS

		\
1		10
	5029ORA	1
		1

WIRING KITS - NON-ORIGINAL STYLE

wire. (5046HG, 5051HG, 5051B and 5049BOR)

The kits in this section contain some wires that are not the original color, they are a more economic alternative.

Wiring Kits - replacement style spark plug wires. Cars with starter, set includes: 5030, 5029, 5027.	electric hea 1915-19	dlight an 33.75	d no
with the coil box on the firewall, (also for 26-27 trucks). In		-	
50 <u>2</u> 9, 5042H & 5038	1919-25	87.95	set
WIRING KITS -replacement style spark plug wires. Use with	coil boxes m	ounted or	n the
engine. (5031B, 5041E, 5042B, 5029B, 5042H and 5038.)	1926-27	88.50	set
Battery and starter cable set, (5046, 5051, 5051B and 5049BC	R) 1919-27	49.95	set
	starter, set includes: 5030, 5029, 5027. Wiring Kits - replacement style spark plug wires. For cars with the coil box on the firewall, (also for 26-27 trucks). In 5029, 5042H & 5038 WIRING KITS -replacement style spark plug wires. Use with engine. (5031B, 5041E, 5042B, 5029B, 5042H and 5038.)	starter, set includes: 5030, 5029, 5027. Wiring Kits - replacement style spark plug wires. For cars with starter a with the coil box on the firewall, (also for 26-27 trucks). Includes: 5031 5029, 5042H & 5038	Wiring Kits - replacement style spark plug wires. For cars with starter and genewith the coil box on the firewall, (also for 26-27 trucks). Includes: 5031, 5041, 5029, 5042H & 5038 1919-25 87.95 WIRING KITS -replacement style spark plug wires. Use with coil boxes mounted on engine. (5031B, 5041E, 5042B, 5029B, 5042H and 5038.) 1926-27 88.50



WIRING 1909-1914

5029ORE	Original color and style spark plug & mag post wires	1909-14	24.40	set
5029	Spark plug wire set, not original color.	1909-25	13.55	set
5027	Magneto post to coil box wire, not original color	1909-19	4.75	each
5030NOR	Commutator wire harness with original style loom sleeve, a r	nust for show	cars wit	h gas
	headlights, (4 wire)	1909-14	105.00	each



5031

WIRING 1911 - Torpedo Roadster and Open Runabout

		-	
5029ORE	Original color and style spark plug & mag post wires	1909-14	24.50 set
5029ORT	Spark plug and magneto post wire set for torpedo	roadster. Origi	nal color and
	style.	1910-11	24.25 set
5029T	Spark plug wire set, torpedo roadster and open	runabout, not	original col-
	or	1910-11	13.95 set
5027	Magneto post to coil box wire, not original color	1909-19	4.75 each
5030TOR	Commutator wire harness for torpedo roadster with or loom sleeve.	iginal color and 1910-11	original style 105.00 each
5030T	Commutator wire harness, for torpedo roadster, does no	t have loom slee	eve as original
	harness Part #5030TOR.	1910-11	23.50 each

Order Phone 9-5:30 EST 800-T-PARTS-1 (800-872-7871)



Order Online www.modeltford.com

WIRING 1915-1918

Spark plug wire set, not original color 1909-25 13.55 set 5027 Magneto post to coil box wire, not original color 1909-19 4.75 each 7488X Switch to headlight wire, black single wire. (NOTE: After November 1916 this wire is in the commutator wire harness.) 1915-16 4.25 each 7489-90X Headlight to headlight wire and headlight to ground wire. Black single wire. For electric headlight cars with not starter or generator. 1915-22 4.95 each 5030 Commutator wire harness, (5 wire), for cars with electric headlights and no starter, original style. 1917-22 19.50 each 5042H Horn wire set, black wire for terminal block to horn button, and from horn button to	5029ORA	Spark plug and magneto post wire set. Original color and style	1915-18	21.75	set
Switch to headlight wire, black single wire. (NOTE: After November 1916 this wire is in the commutator wire harness.) 1915-16 4.25 each 7489-90X Headlight to headlight wire and headlight to ground wire. Black single wire. For electric headlight cars with not starter or generator. 1915-22 4.95 each Commutator wire harness, (5 wire), for cars with electric headlights and no starter, original style. 1917-22 19.50 each	5029	Spark plug wire set, not original color	1909-25	13.55	set
in the commutator wire harness.) 1915-16 4.25 each 7489-90X Headlight to headlight wire and headlight to ground wire. Black single wire. For electric headlight cars with not starter or generator. 1915-22 4.95 each Commutator wire harness, (5 wire), for cars with electric headlights and no starter, original style. 1917-22 19.50 each	5027	Magneto post to coil box wire, not original color	1909-19	4.75	each
7489-90X Headlight to headlight wire and headlight to ground wire. Black single wire. For electric headlight cars with not starter or generator. 1915-22 4.95 each Commutator wire harness, (5 wire), for cars with electric headlights and no starter, original style. 1917-22 19.50 each	7488X	Switch to headlight wire, black single wire. (NOTE: After No	vember 1910	6 this w	rire is
headlight cars with not starter or generator. 1915-22 4.95 each Commutator wire harness, (5 wire), for cars with electric headlights and no starter, original style. 1917-22 19.50 each	ENEW	in the commutator wire harness.)	1915-16	4.25	each
Commutator wire harness, (5 wire), for cars with electric headlights and no starter, original style. 1917-22 19.50 each	7489-90X	Headlight to headlight wire and headlight to ground wire. Black	k single wire	. For el	ectric
nal style. 1917-22 19.50 each	NEW	headlight cars with not starter or generator.	1915-22	4.95	each
	5030	Commutator wire harness, (5 wire), for cars with electric headl	ights and no	starter,	origi-
Horn wire set, black wire for terminal block to horn button, and from horn button to		nal style.	1917-22	19.50	each
	5042H	Horn wire set, black wire for terminal block to horn button,	and from ho	orn butt	on to
ho <u>rn.</u> 1915-27 7.95 set		ho <u>r</u> n.	1915-27	7.95	set

WIRING 1919-1925 and 1919-27 TT Trucks

5029OR	Spark plug wire set. Original color and style	1919-25	15.50 set
5029	Spark plug wire set, not original color	1909-25	13.55 set
5031	Commutator wire harness, (7 wire), for cars with starter and	some 1926-27	trucks, origi-
	nal style	1919-25	31.75 each
5038	Ammeter to switch wire.	1919-27	1.85 each
5041	Lighting wire harness, (5 wire), original style	1919-25	24.95 each
5042	Switch wire harness, from ignition switch to wall	terminal bloc	k on fire- 19.95 each
5042H	Horn wire set, black wire for terminal block to horn butto horn.		

WIRING 1926-1927

5029ORB	Spark plug wire set. Original color and style	1926-27	13.75	set
5029B	Spark plug wire set, not original color.	1926-27	12.50	set
5031B	Commutator wire harness, (4 wire), for cars with coil box	on cylinder	head, or	iginal
	style.	1926-27	15.95	each
5038	Ammeter to switch wire.	1919-27	1.85	each
5041E	Lighting wire harness, (8 wire), original style	1926-27	39.50	each
5042B	Switch wire harness, original style.	1926-27	19.95	each
5042H	Horn wire set	1915-27	7.95	set

SAFETY FUSE KIT

TFUSEKIT Model T Ford Fuse Kit. This is an in-line fuse that is spliced in place between the starter switch and the terminal block on the main feed wire from the battery. Comes with a waterproof protective cover. A neat kit to protect your wiring from being overloaded and catching fire.

1909-27 8.35 kit

12 VOLT CONVERSION KIT

T12CK 12 Volt Conversion Kit. Works with a stock Model T generator and 12 volt auto type battery. includes a 12 volt voltage regulator which No modifications to the generator are needed! The regulator looks like an original cut-out. Kit also includes two 50cp 12 volt headlight bulbs and one 15cp tail light bulb and instructions.

1919-27 79.95 kit











Used and NOS Parts Call for Availability



Technical Support 978-939-5500

BATTERY TENDER

BAT-TEND Battery tender, This will keep your battery fully charged and then go into a stand-by mode. Will not overcharge the battery. Includes terminals that can be mounted permanently on your car battery so the unit is simple to plug and unplug. Charges from normal 110 volt house electrical outlet. For use with 6 or 12 batteries.

64.95 each

HOT SHOT BATTERY CHARGER

Hot Shot Charger kit, For Model T's only. This will keep you battery charged. Connects to a standard magneto post. Includes magneto powered charger kit. Hot-shot will power ignition only. It is for T's without a generator or starter and allows you to charge any 6 or 12 rechargeable battery from the T's magneto while driving.

HOT-SHOT-C Hot Shot Charger kit (does not include battery) 1909-22 28.95 each

MASTER DISCONNECT SWITCHES

Master Disconnect Switch, disconnects all electrical circuits with a flip of a lever eliminates battery drain, prevents fires, guards against theft, mounts anywhere, instructions included, UL approved for 6 or 12 volt batteries, heavy duty 1909-27 29.25 each

5175MBR Battery disconnect switch mounting bracket for 5175MD 1909-27 7.45 each

POWER CONVERTERS

5159

134

7-1/2" X 9"

ELECT-CONA Power converter, 2.5 amp. output. This is what you need to power 12-volt accessories such as a GPS, radio, or cellular phone! This unit will convert your 6-volt negative ground to 12-volt negative ground. Make sure your battery is hooked up negative ground before installing.

1909-27
79.95 each

ELECT-CONB Power converter, 5.0 amp. Output, heavy duty. This is what you need to power 12-volt accessories such as a GPS, radio, or cellular phone! This unit will convert your 6-volt negative ground to 12-volt negative ground. Make sure your battery is hooked up negative ground before installing. 1909-27 139.95 each

BATTERY CARRIER and BOXES

BATT	ERY CARRIER and BOXES			
5150A	Battery carrier assembly	1919-27	53.95	each
5150MB	Battery Carrier mounting bolt set. Three each of bolt, castle	nut and cotter	pin. On	e bolt
	is a tad longer to hold the battery ground strap.	1919-27	5.50	set
5150AB	Battery carrier spacer board. This is a necessity when NO bat nal Ford battery carrier, (our Part#5150A). It raises the built work properly. It does not require any mounting har	attery so the b	attery cl	amps
	hold it in place in the carrier. Comes with instructions.	1909-27	10.25	
BAT-MAT	The Battery Mat [™] offers every vehicle around-the-clock parage. Made of super absorbent polypropylene materia to give it additional strength that Traps and Neutralizes	l, with one sid	le heat tr	eated
	protects the battery holder, box and car while it helps pro	•	_	
	ful road vibration. Easy to Install Completely Safe to H	•		
	Also ideal for placing under batteries in storage! Color:			
	mensions: 8 in. X 12". It can be trimmed to fit your batte			-
	tions included.	1909-27		each
BAT-WASI	H Battery terminal washers. Chemically treated to prevent battery efficiency	corrosion and 1919-27	help im	prove pair
5152	Battery hold down clamps	1919-23	7.50	set
5152B	Battery hold down clamps	1923-27	7.50	set
5158F	Battery box with cover, Ford script. Boxes did not have but we offer it as an interesting accessory. This box I nal style joint seams. The inside dimensions are 8"	OOES NOT ha	ive the	origi-
	long.	1919-27	183.95	
5158P	Battery box with lid, without Ford script. Ford did not ori the battery box. This box DOES NOT have the original dimensions are 8" high, 7-1/4" wide and 9" long.			nside

Box Cover with access door for battery box. The access door which allows you to check and add water to your battery without removing the cover. (Check the dimensions of your box first, we have some variations. This covers is for a box that measures;

1919-27

59.95 each





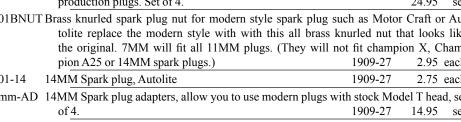


5152B

5159

SPARK PLUGS

500TEST	Coil and Spark plug tester for Model T, Battery powered, exc	ellent quality	, USA r	nade,
	easy to use, comes with instructions.	1913-27	135.00	each
5201	Spark plug, Champion 25, non-original style.	1909-27	12.25	each
5201MC	Spark plug, Motorcraft, modern style top	1909-27	4.75	each
5201A	Spark plug, Autolite, modern style top	1909-27	3.85	each
5201X	Spark plug, Champion X, original take-apart style plug with smaller than original.	brass top, so 1909-27	cript is a 29.95	
5201NUT	Replaces your missing Champion-X or Champion A25 plug original 8/32" thread. (They will not fit Motorcraft, Autoli plugs that have a different thread size. They will also not Champion X plugs.)	te or any othe	er model	style ginal
5201EN	Thumb nuts, brass. Fit only the EARLY ORIGINAL Chan 5/40" Thread on the top stud is noticeably thinner than the production plugs. Set of 4.			
5201BNUT	Brass knurled spark plug nut for modern style spark plug su	ich as Motor	Craft o	r Au-
	tolite replace the modern style with with this all brass k			
	the original. 7MM will fit all 11MM plugs. (They will n	ot fit champi	on X, C	ham-
	pion A25 or 14MM spark plugs.)	1909-27	2.95	each
5201-14	14MM Spark plug, Autolite	1909-27	2.75	each
14mm-AD	14MM Spark plug adapters, allow you to use modern plugs w	ith stock Mod	del T hea	d, set
	of <u>4</u> .	1909-27	14.95	set





5201MC



SPARK PLUG WRENCH

2335U Spark plug & head bolt wrench, USED 1909-27 20.00 each

IGNITION TESTER

5202TEST Ignition tester. Tests spark plugs, coils and spark plug wires without puncturing wires. Excellent tool. With the car running, just place the grooved end of the tool over the plug wire. The bulb will flash to indicate 1909-27 11.95 spark. each

CARBIDE GENERATOR

BL-CG Carbide generator, solid brass, complete, original E&J style, excellent quality, (mounts on running board, bracket included. (Limited availabili-1909-12 1289.95

BL-CGJB Carbide generator, solid brass, complete, original Jno Brown style, excellent quality, mounts directly on running board (limited availabili-1909-12 1325.95

CARBIDE GENERATOR FILLER CAP

BL-BK Carbide basket for E&J carbide generator. 1909-12 132.95 Filler cap for carbide generator water tank, brass. Comes with new threaded insert BL-CGC for the water tank, fits Victor, Corcoran and Jno Brown. each

CARBIDE GENERATOR GASKET

BL-GHG, Housing Gasket for Carbide Generator. Goes between the two halves of the gen-16.95 each

CARBIDE GENERATOR BASKETS

BL-BK Carbide basket for E&J carbide generator. 1909-12 132.95 each BL-BKJB Carbide basket for Jno Brown carbide generator 1909-12 132.95 each

CARBIDE GENERATOR MOUNTING PARTS

BL-BR Carbide generator, bracket only, E&J style 1909-12 159.95 BL-GMA Gas carbide generator mounting bolt set. Special brass bolt and square nut set. For use with all brass generators that have separate mounting brackets. Duplicates of original. 6 piece set 1909-12 24.95

BL-GMB Gas generator mounting bolt set for steel carbide generators. Special bolt and square nut. Duplicates of originals. 6 piece set





BL-BK



BL-CGJB

BL-BKJB

BL-BR

BRASS LIGHT COVERS, Cloth

CC-GEN

BL-S2

CC-SET Complete cloth cover set, 13 pieces. Protective cloth covers for brass on Model T's. Made of cotton backed flannel to prevent tarnishing, scratching and protect your brass parts. Includes radiator cover, speedometer cover, horn cover, carbide generator cover, 4 hubcap covers, 2 headlight covers, 2 sidelight covers and tail light cover. 1909-16 109.95

Carbide Generator, cotton protective cover 16.25 13.50

CC-HL Headlight Cover, for gas lights, cotton protective cover Cotton Headlight Cover. For brass rim electric lights that were originally CC-HL15 used in 1915-1916. Nice soft cover to protect your brass headlight rims and keep their shine longer.



BL-TC

BL-TR

BL-S1

BL-S2

2.35 each



BL-E2

BL-E3

BL-H

BL-BB

BL-B

BL-RW

BL-RA

CC-GEN CC-HL15

GAS HEADLIGHT HOOK UP KIT and PARTS

BL-T	Gas Lamp hook up kit, (copper tubing, copper T fitting, red rubber tubing	g, brass	hose
	clamps, and instructions).	59.95	set
BL-TR	Red rubber tubing for gas lamp, original style	7.25	foot
BL-TF	Copper T fitting for gas lamp tubing	6.15	each
BL-TC	Hose clamp for gas lamp tubing, brass, 6 per car	5.40	each

GAS HEADLIGHT BURNERS

Burner, standard style burner with a porcelain fork installed on a straight brass stem. Threads onto the burner base, part# BL-BB. 45.95 each BL-BB Burner base 33.95 each BL-H Halogen bulb replacement for gas burners, 55 watt, 12 volt quartz halogen bulb, Special stainless steel pillar positions H2 Halogen bulb in center of mirror on your original burner base. Hardly noticeable in lamps as wires can be routed through original gas burner hose. Installation and focusing instructions included. 64.95 each BL-E1 Burner elbow, E&J style 27.90 each BL-E2 Burner elbow, universal straight 24.50 each BL-E3 Burner elbow, universal angled 24.50 each BL-S1 Square head set screw, holds headlight to fork, 5/16" thread 2.10 each



Square head set screw, holds headlight to fork, 3/8" thread

BL-RA Reflector for gas headlight, high polished aluminum, replaces glass reflector, hard to distinguish from original. 109.00 each 10.25 each Reflector wedge, holds reflector, 3 per light **BL-RW** BL-703 Victor Model 2 Reflector retaining lug and screw set of 3 26.75 6940HP Gas Headlight Reflector Pad. This pair of headlight reflector pads are made of high-heat fiberglass. Cushions and insulates the reflector. 28.25 pair



BL-D1	Jno Brown brass headlight door only with rivets, 8-31/32" I.	D., unpol	ished,		
	(does not include hinge or latch)	96.50	set		
BL-D2	E&J models #656+#666 brass headlight door only with rive	ets, 8" I.D)., un-		
	polished, (does not include hinge or latch)	108.75	set		
BL-D3	Corcoran or Victor #2 brass headlight door only with rivets,	8-13/16"	' I.D.,		
	unpolished, (no hinge or latch) NOTE: some Victor and Cor	coran doo	rs are		
	different sizes, measure yours first.)	96.50	set		
BL-DHP	Brass headlight door hinge pin	.95	each		
NOTE: Do	NOTE: Door thumb nuts hold the gas headlight doors closed				

11012.00	or maine hats here the gas headinght deeps crosed.		
BL-DT1	Headlight door thumb nut, Universal style, 10-20 thread	19.95	each
BL-DT2	Headlight door thumb nut, E&J style, 1/4-20 thread	18.95	each
BL-DF	Hinge pin brass finial, 8-32 thread, piece that screws on end	of door	hinge
	pin	4.75	each
L-FLN	Finial lock nut for side and tail lamp, 12-24 thread.	5.95	each





6940HP







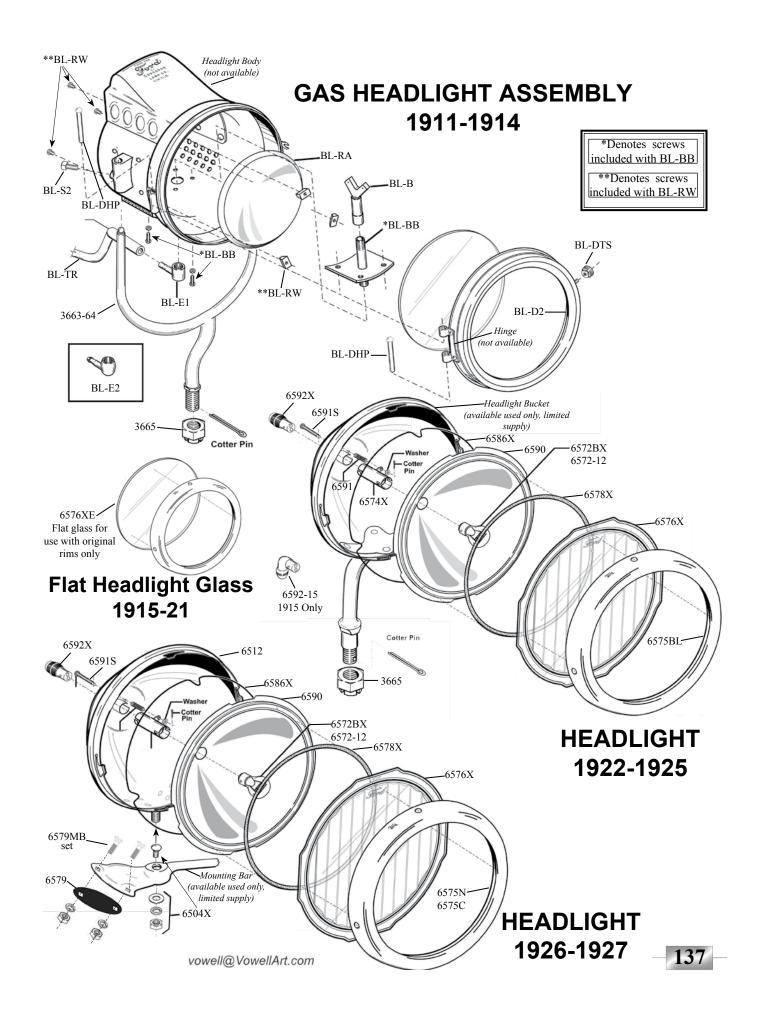












HEADLIGHT BUCKET

3665 Nut for headlight brackets (forks) or bucket with post., castle nut 1909-25

6512 Steel headlight bucket (housing) only with NO glass, reflector or other parts. This is the 1926-1927 style headlight that mounts on the headlight bar. 1926-27 125.00 each

1926-1927 HEADLIGHT BAR MOUNTING PARTS

6579	Headlight bar mounting pad, rubber	1926-27	1.95	pair
6579MB	Headlight bar mounting bolt set, bolts bar to fender	s 1926-27	2.50	set
6504X	Mounting set for lights to bar, special shape bolts	1926-27	11.50	set

HEADLIGHT RIM REMOVAL TOOL

Headlight rim removal tool, This is a reproduction of a tool that was originally produced by Ford. It slides over the rivets on the side of the headlight rim and allows you to securely turn the headlight rim to remove 1915-27 25.95 each it.

ELECTRIC HEADLIGHT RIMS

6575BR	Headlight rim, brass	1915-16	32.95	each
6575BL	Headlight rim, black	1917-25	20.95	each
6575C	Headlight rim, chrome plated	1926-27	23.95	each
6575N	Headlight rim, nickel plated	1926-27	24.50	each

HEADLIGHT LENS AND REFLECTOR

6576XE	Headlight lens, clear flat glass as original, for use	with original	headligh	t rims
	only.	1915-21	27.25	each
6576X	Headlight lens, Ford script, H style	1922-27	16.95	each
6578X	Headlight door gasket	1915-27	.95	each
6586X	Headlight reflector spring	1915-27	3.95	each
6590	Headlight reflector, chrome plated	1915-27	32.95	each
6591	Headlight focus screw spring	1915-27	.35	each
6591S	Headlight focus screw, DRILLED for cotter pin	1915-27	.45	each

6591SBQ Headlight focus screw set, includes drilled screws, springs and cotter pins. Duplicate of originals. The screw passes through the headlight bucket and into the tab on the thimble socket (# 6574X). The cotter pin prevents this screw from being backed out of the threaded tab which would force you to re-align the screw and tab. 1915-27 1.75 each

HEADLIGHT THIMBLE SOCKET

NOTE: Headlight sockets attach to the back of the headlight buckets. The thimbles, part# 6592-15 and 6592X fit into these parts.

6574X Headlight socket, double contact 1915-27 11.45 each

HEADLIGHT PLUGS and THIMBLES

6592-15 Headlight plug with thimble, right angle, double contact. Exact reproduction of rare headlight plug. Used with a socket that has the tab for the adjusting screw located in the 12 o'clock position when mounted to the headlight bucket. (NOTE: For headlight sockets that have the tab on the side use part# 6592-15XB.) 1915-17

6592-15XB Headlight plug with thimble, right angle, double contact. Exact reproduction. Used with a socket that has the tab for the adjusting screw located in the 9 o'clock position when mounted to the headlight bucket. For use when using later headlight buckets made from 1918-25 on your 1915 Model T. 1915-17 49.95 each

6592X Headlight plug with thimble, double contact 1917-27 9.00 each Light plug with thimble, single contact 6593 8.50 each

HEADLIGHT WIRE BUSHINGS

2122X Headlight wire bushing. These bushings insert into the hood shelf headlight wire holes and prevents damage 138 to the wires. Sold as one pair. 1917-25 4.85 pair



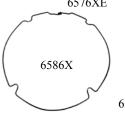






















6593 -SINGLE CONTACT

HEADLIGHT SWITCH

6589X Push/Pull headlight switch. Mounts on the firewall. Excellent reproduction, just like the originals 39.95

LIGHT BULB PLIERS

BULBTOOL Light bulb pliers. A convenient tool for removing broken, brittle or corroded bulbs from sockets. For various sizes of 21.95 each





LIGHT BULBS

6572BX	'2BX Headlight bulb, 50-32 c.p., 6 volt, double contact, used on cars with starter and generator, straight pins (not for cars running head-				
	lights off magneto), 2-1/8" tall, (Height of glass only is 1-1/4")	1.15	each		
6572-12	Headlight bulb, 12 VOLT., double contact, fits standard Model T socket (straight pins), 2-1/2" tall, (Height of	glass o	nly is		
	1-3/8")	1.25	each		
6572	Magneto Headlight Bulb, double contact. For use with magneto powered headlights only. (NOTE: This is NOT for	use wit	h 6 or		
	12 volt batteries.) 2" tall, (Height of glass only is 1-1/4")	3.75	each		
6-2CPM	Miniature 2 c.p. light bulb, single contact, 6 volt (straight pins), 3/4" tall, (Height of glass only is 15/32")	1.50	each		
6-3CP	3 c.p. Light bulb, single contact, 6 volt, (straight pins), 1-1/4" tall, (Height of glass only is 9/16")	.75	each		
6-21CP	21 c.p. Light bulb, single contact, 6 volt, (straight pins), 1-15/16" tall, (Height of glass only is 1-1/8")	.85	each		
6-21CPD	21-3 c.p. Light bulb, double contact, 6 volt, (off-set pins), 1-15/16" tall, (Height of glass only is 1-1/16")	.75	each		
6-DC-TL	21-3 c.p. Light bulb, double contact, 6 volt, (straight pin), 1-15/16" tall, (Height of glass only is 1-1/8")	1.25	each		
6-DC-TLN	1 21-6 c.p. light bulb, double contact, 6 volt, (offset pins). 1-5/16 tall, (height of the glass only is 5/8".)	1.55	each		
12-3CP	4 c.p. Light bulb, single contact, 12 volt, (straight pins), 1-1/4" tall, (Height of glass only is 9/16")	.75	each		
12-21CP	21 c.p. Light bulb, single contact, 12 volt, (straight pins), 1-15/16" tall, (Height of glass only is 1-1/8")	.95	each		
12-DC-TL	6-21c.p. Light bulb, double contact, 12 volt, (straight pin), 1-15/16" tall, (Height of glass only is 1-1/8")	.75	each		
12-21CPD	21-3cp Light bulb, double contact, 12 volt, (off set pins), 1-15/16" tall, (Height of glass only is 1-1/8")	.60	each		
A-DLB-6	Dash light bulb, 6 volt, double contact single filament 3cp. For use in some types of dash lamps and vintage trouble	e lights	which		
	are not grounded through the socket, 1-5/16" tall, (Height of glass only is 5/8")	.50	each		
A-DLB-12	Dash light bulb, 12 volt Double contact single filament 3cp. 1-5/16" tall, (Height of glass only is 5/8")	1.50	each		

HALOGEN HEADLIGHT BULBS

HALOGEN BULBS

6H-50

6H-20

6H-55-5

12H-50


12H-20

12H-DC-TL

Halogen bulbs provide a brighter light than the standard bulbs. These bulbs are a direct replacement for the original style bulbs and do not require any special sockets and to not alter the look of your vehicle. Ouartz glass for long life.

6572HAL6 Halogen bulb for headlight. 6 volt, 25/25 watts 26.95 each 6572HAL12 Halogen bulb for headlight. 12 volt 26.95 each





11.95 each

13.00 each

16.75 each

16.75 each

10.75 each

10.75 each

13.25 each

13.75 each



6-3CP



6-2CMP



A-DBL-6 A-DBL-12

6572HAL6 6572HAL12



BULBS

SIDE and TAIL LAMP BURNER with WICK

12H-55-5 Halogen tail lamp bulb, 55/5 watt, 12 volt, offset pins, double contact

Halogen tail lamp bulb, 50 watt, single contact, 6 volt, (straight pins).

Halogen tail lamp bulb, 20 watt, single contact, 6 volt, (straight pins)

Halogen tail lamp bulb, 55/5 watt, double contact, 6 volt, (offset pins)

Halogen tail lamp bulb, 50 watt, 12 volt, straight pins, single contact


Halogen tail lamp bulb, 20 watt, 12 volt, straight pins, single contact

6H-DC-TL Halogen tail lamp bulb, 55/5 watt, double contact, 6 volt, (straight pins)

SL-B Burner with wick, E&J style, exact copy of original, used on all E&J side and tail lights. Bayonet style base. Includes the nickel plated cover and wick installed. Has "E & J 1909-14 169.95 each Detroit" logo on the wick adjusting wheel.

Halogen tail lamp bulb, 55/5 watt, 12 volt, straight pins, double contact

SL-BRB 1904-14





SIDE and TAIL LAMP CHIMNEY TOPS

SL-TA	Jno Brown #100, solid brass, stamped markings		79.95	each
SL-TB	Jno Brown #105, solid brass, stamped markings		69.95	each
SL-T1	Jno Brown #110, solid brass		69.95	each
SL-T	Jno Brown #115, solid brass		82.50	each
SL-TEJP	E&J, brass, stamped "patent pending."		69.95	each
SL-TEJ	E&J, solid brass, markings stamped "pat. 1908"		69.95	each
6958-8	Side light top, brass, stamped E&J Model 8	1915	74.95	each
6958-9	Tail light top, brass, stamped E&J Model 9	1915	74.95	each

SIDE and TAIL LIGHT FONTS

SL-F1	Jno Brown side lamp font, solid brass.	189.00	each
SL-F2	E&J lamp font, solid brass	189.00	each
SL-F3	Victor lamp font, solid brass	189.00	each
SL-F4	Corcoran lamp font, solid brass	189.00	each

OIL LIGHT LENS, WICK, CASTLE NUT, ETC.

6392X	Oil lamp wick	1909-14	.70	each
6392XB	Oil lamp wick, steel bowl, these are a little smaller tha	n the others	and fit	bet-
	ter	1915-25	.90	each
6956G	Side lamp glass, new, 3-1/2 square with a 1/2" wide bevel.	Exact copy th	nat was	used
	on most E&J, Brown, Victor, Corcoran, and others. Custon	ners should ve	erify the	e size
	needed before ordering. Should fit all T lights, except for t	he early 1909	larger	three
	tier E&J side lights	1909-14	42.90	each
6483BX	Oil side light lens, clear white, 3-11/16" diameter.	1915-27	8.50	each
6484ARX	Oil tail light lens, red, 3-11/16"diameter.	1915-27	7.95	each
6484DX	Oil tail light clear lens, for side of lamp, 2-1/8" diameter.	1915-24	7.95	each
6484DXR	TT Truck red taillight lens, for model "O" oil	taillight, 2-1	/8" di	iame-
	ter.	1924-27	7.95	each
6561	Brass cotter pins for oil side lights and tail light.		.75	set
6597	Castellated nut, brass. Special shape slotted nut for mounting	g oil lights, 3/	/8-24 th	read,
	originally painted black on most cars.	1915-18	3.95	each
6597B	Castellated nut, steel. For mounting oil lights	1919-27	3.95	each

DOOR HINGE PIN for SIDE and TAIL LIGHT

6486X Door hinge pin for oil side lamp and tail lamp, steel. 1915-27 .75 each

SIDE/TAIL LED LIGHT, No Wires!

6958LED This self contained light assembly can be mounted in any 1915-27 kerosene/oil tail or cowl side lamp. It has 5 bright white LED lights and a built in On/Off switch. To install simply slip the spring mounting clip over the lamp burner. Battery operated so NO wiring or modifications needed! Excellent safety item. 1915-27 46.95 each


SIDE/TAIL LIGHT ELECTRIC ADAPTERS

This electric adapter is a simple device for changing the oil side light into a bright, electric light for modern driving. A stainless steel ring holds the device in place and allows it to be removed in a few minutes to convert the light back to oil use.

6460SLE Side Light Electric Adapter, Single contact, includes 6 volt bulb (to use with 12 volt system simply change the bulb. 36.95 each

6460TLE Tail Light/Stop light Electric Adapter, For changing the oil tail light into an electric light/stoplight for modern driving. Double contact, includes 6 volt bulb (to use with 12 volt system simply change the bulb.) 41.95 each

SIDELIGHT ACCESSORY REFLECTOR









SL-T1 SL-TEJ





SL-F4







6483BX

6484ARX









6484DXR





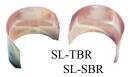
6392X 6392XB

6597B



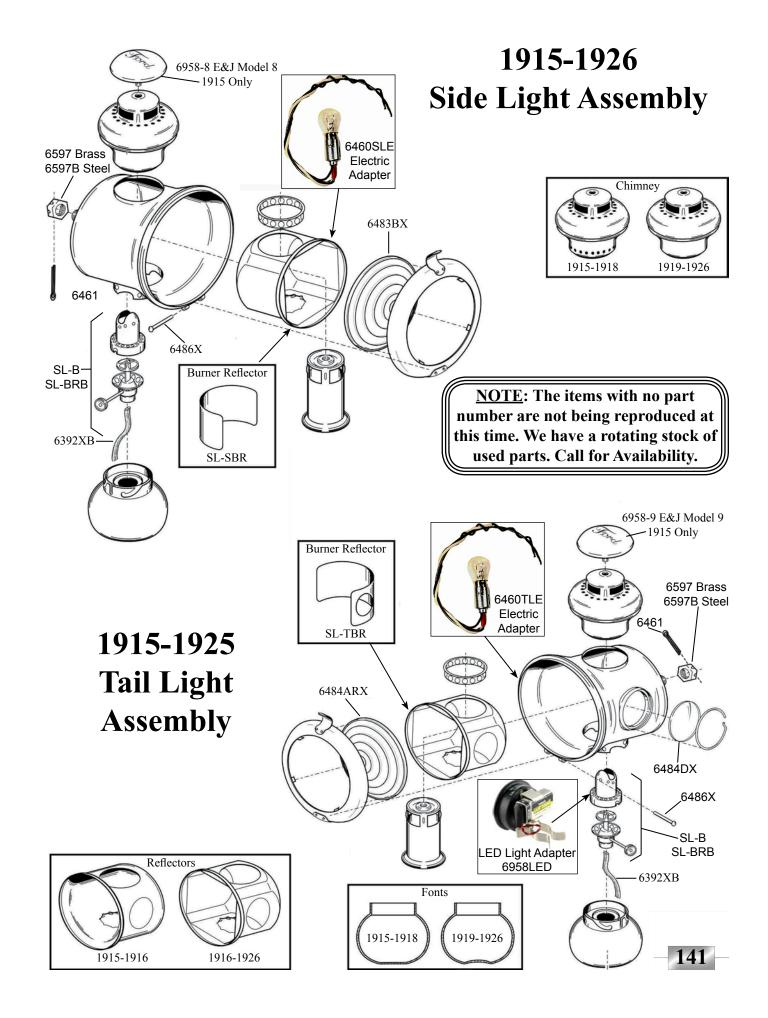








SL-SBR	Burner reflector, fits any oil side light, accessory	27.95	pair
SL-TBR	Burner reflector, fits any oil tail light, accessory	19.50	each



TAIL LIGHTS, COMPLETE

6593TL-R	Electric tail light assembly, complete. For passenger's side of car. Double contact so
	you have the option to wire light for either turn signals or stop light. Powder coated
	black 1919-25 39.95 each
6593TL-L	Electric tail light assembly, complete. For drivers's side of car. This light has a clear lens on side to light the license plate. Double contact so you have the option to wire light for either turn signals or stop light. Powder coated black 1919-25 39.95 each
3660TL	Accessory tail light bracket. A great safety item! This bracket attaches to the top saddle arms on any touring or roadster and allows you to easily mount electric tail lights or turn signals (part#6593TL-R). Made of ductile iron and powder coated black. 1909-27 37.95 each
070 (DX	TAILLICHT 1. 1.1.1. 1.1.1. TILL P. II.

TAIL LIGHT, complete with license plate bracket, ready to bolt on. This is an Excellent 8786BX reproduction. It mounts on the spare tire bracket.

8786CX TAIL LIGHT, complete with license plate bracket, and mounting bracket, ready to bolt on. Excellent reproduction 1926-27 63.50 each

TAIL LIGHT BRACKETS and BOLT SETS, 1926-27

8786BS	Bolt set for mounting tail light	1926-27	1.10	set
8785L	Fender to tail light bracket, Left. Use with backing plate #			
	Ford Drum style stop light or reproduction light # 8786CX.	1926-27	10.50	each
8785R	Fender to tail light bracket, Right, use with backing plate #87	85PL. Mounts	s 26-27	Ford
	Drum style stop light or reproduction light # 8786CX.	1926-27	10.50	each
8785PL	Backing plate, for use the brackets Part# 8785R and 8785L.	Mounts 26-27	Ford D	rum
	style stop light or reproduction light #8786CX.	1926-27	8.50	each

ELECTRIC TAIL LIGHT PARTS

6406X	Tail light lens retainer wire	1919-25	.95	each
6484BRX	Electric tail light lens, red, 3" diameter.	1919-25	8.75	each
6484CLX	Clear celluloid tail light lens.	1919-25	.75	each
6495DX	Tail light socket, double contact.	1919-25	16.95	each
6593	Light plug with thimble, single contact.		8.50	each
2107X	Tail light wire support clip set. 6 piece set includes 4 wired g	rommets and	d the fib	er re-
	tainer and spring that holds the wire by the tail light body.	1919-27	17.50	set
14461	Male wiring connector end for tail light. Bullet end that plugs	into female	wire co	nnec-
	tor. Sold each.	1924-27	.25	each
14487	Female wire connector, 10 per set. Single female connector all	ows male w	ires to p	lug in
	from each end. Use with Part# 14461	1924-27	2.50	set
6445C	Tail light lens, cup style for stock T tail light, used with Par	t# 6484CX,	red cell	luloid
	lens.	1924-27	9.75	each
6414BX	Lens gasket for stock T tail light	1924-27	.35	each
6484CX	Red celluloid lens for stock T tail light, used with Part# 6445C	1924-27	1.35	each
6404BX	Retainer wire for stock T tail light. This is the wire clip	that holds	the cup	lens
	(#6445C), red celluloid lens and metal housing onto	the licence	plate b	rack-
	et	1924-27	4.00	each
8785G	Stop light gasket set, fits 26-27 Ford Drum style stop light	1926-27	1.50	set

ELECTRIC SIDELIGHT CONVERSIONS

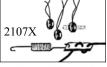
See "SIDE/TAIL LIGHT ELECTRIC ADAPTERS" on page 140



























6484CX





6406X



Order Phone 9-5:30 EST 800-T-PARTS-1 (800-872-7871)



Order Online www.modeltford.com

TURN SIGNAL/STOP LIGHT KITS

IMPORTANT NOTE:

These days directional signals are an important, long overdue safety accessory for T's. Most people are no longer taught hand signals in Driver Education classes, leaving a lot of people who have no clue why you are hanging your arm out and waving. Even if they do understand signals, it's difficult to make hand signals with Model T windows rolled up or side curtains on.

"Hidden" Turn Signal/Stop Light Switch Kit.

"Hidden" Turn Signal/Stop Light Switch Kit. Easy to install (can be hidden out of sight and is easily removed for Judging)! Uses the existing lights on your car or you can add lights. Switch mounts on any bolt or can be mounted on any surface, attaches with industrial Velcro and drilling is not required! Regulates turn signal with the brake light just like a modern car. A buzzer signal sounds when in use. This kit does not include the lights or wiring.

T-SIGN-H6	"Hidden" Turn Signal Switch Kit. For 6 volt systems.	1909-27	179.95	kit
T-SIGN-H12	"Hidden" Turn Signal Switch Kit. For 12 volt systems.	1909-27	179.95	kit

BRIGHT LED LIGHTS

T-LEDR6 Red, bright, LED Directional or Stop Light on a steel bracket that can easily mount to bumper bolts, frame, body or any flat surface on your car. 6 volt 28.95 each

T-LEDA6 Amber, bright, LED Directional or Stop Light on a steel bracket that can easily mount to bumper bolts, frame, body or any flat surface on your car. 6 volt 28.95 each

T-LEDR12 Red, bright, LED Directional or Stop Light on a steel bracket that can easily mount to bumper bolts, frame, body or any flat surface on your car. 12 volt 28.95 each

T-LEDA12 Amber, bright, LED Directional or Stop Light on a steel bracket that can easily mount to bumper bolts, frame, body or any flat surface on your car. 12 volt 28.95 each

Turn Signal/Stop Light Switch and Light Sets

These days directional signals are an important safety accessory for T's. This kit includes Signal Stat-switch, top quality flasher, flasher socket and inline fuse plus instructions. It is the best on the market. USA made switch. Has built-in green indicator lamps for turn signals & red lamp to indicate when hazard flashers are on. Does not include the wiring.

T-SIGN-6KIT	Directional turn signal kit, with round lights, 6 volt	1909-27	109.50	kit
T-SIGN-12KIT	Directional turn signal kit, with round lights, 12 volt	1909-27	109.50	kit
T-SIGN-SW6	Directional turn signal kit, WITHOUT lights, 6 volt	1909-27	69.95	kit
T-SIGN-SW12	Directional turn signal kit, WITHOUT lights, 12 volt	1909-27	69.95	kit

T-SIGN-4 Turn signal assembly, 4 wire, 3" long, mounts on your spark control lever, (The thing you have been trying to use as a turn signal lever all along.) It is a safety feature that is long overdue for people who like to drive their T's. Most people are no longer taught hand signals in Driver Education classes, leaving a lot of people who have no clue why you are hanging your arm out and waving.

1919-27

93.25 each

T-SIGN-CM Turn signal switch assembly, universal mount, clamps on steering column with no drilling or cutting, Chrome plated 1919-27 19.50 each

T-SIGNADP Turn Signal Adapter for steering column. Has a special notch for the wiring to pass through. This adapter allows you to securely mount a modern turn signal lever to a Model T steering column, non or which are round. 1909-27 7.50 each

TURN SIGNAL BEEPER

T-SIGN-BEEP Turn Signal Beeper. This small beeper can be wired to your turn signal lever to alert you when the lever is activated. Instructions and wire ties included. Works on 6 or 12-volt 1909-27 6.25 each

FLASHER for TURN SIGNALS

T-SIGN-F6	Turn signal flasher unit, 6 Volt	1909-27	7.95 each
T-SIGN-F12	Turn signal flasher unit, 12 Volt	1909-27	7.95 each









T-SIGN-4





T-SIGN-BEEP

ROUND LIGHTS and RECTANGLE LIGHTS

T-LIGHTR Light. Red lens, black housing, single element. Round, 2-1/2" in diameter. 12 volt bulb installed. To convert to 6 volt change to a 6 volt bulb 1909-27 13.75 each

T-LIGHTA Light. Amber lens, black housing, single element. Round, 2-1/2" in diameter. 12 volt bulb installed. To convert to 6 volt change to a 6 volt bulb 1909-27 13.75 each

T-LSSA Light. This light is single element and is for use for one purpose only, not a combined tail/stop light. Rectangle, 1-3/4" light, amber lens, chrome housing, single element, 12 volt bulb installed. To convert to 6 volt use a 6 volt bulb. 1909-27

T-LSSR Light. This light is single element and is for use for one purpose only, not a combined tail/stop light. Rectangle, 1-3/4" wide rectangle light, red lens, chrome housing, single element, 12 volt bulb installed. To convert to 6 volt use a 6 volt 1909-27 11.25 each

T-LDSR Light. The double contact light is for dual purpose use. For example tail/stoplight in one light. Rectangle, 2-1/2" light, red lens, chrome housing, double element, 12 volt bulb installed. To convert to 6 volt use 6 volt bulb. 12.95 each 1909-27

T-LDSA Light. The double contact light is for dual purpose use. For example tail/stoplight in one light, Rectangle, 2-1/2" light, amber lens, chrome housing, double element, 12 volt bulb installed. To convert to 6 volt use 6 volt bulb.

Miniature Bulb, 6 volt, single contact, 2 candle power, straight pins (pins are directly 6-2CPM across from each other). 3/4" tall from base to top of glass. For use with accessory tail lights (T-LSSA, T-LSSR, T-LSRA and T-LSRR) 1909-27 1.50 each







3158XS

3158FM

3158RS

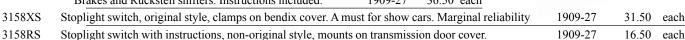
TAIL LIGHT to STOPLIGHT CONVERSION

6495D Socket for converting standard 1919-23 taillights into double contact stop/taillight assembly. Use with #6-DC-TL 6-volt bulb or 12-12CPD 12-volt bulb, with instruc-1919-23 12.95 each

6495BR Socket for converting standard 1924-27 taillights into stop/taillight assembly. Use with #6-21CP 6-volt bulb or 12-12CPD 12-volt bulb 1924-27 12.75 each

STOPLIGHT SWITCH and WIRES

3158HD This brake light switch is designed especially for Model T's. Comes with a heavy duty 60 amp sealed switch that can handle 2 brake lights, works on 6 or 12 volts, Mounts on the BACK of the transmission cover, allowing full access to the transmission door. Unlike other stoplight switches, this one uses a spring to prevent wear and damage to the bracket and switch as you push down hard on the brake. Easy to install and adjust, durable powder coated black mounting bracket. Will also work with Rocky Mountain Brakes and Ruckstell shifters. Instructions included. 1909-27 36.50 each



3158FM Stoplight switch, replacement style, mounts on frame. This switch is out of the way which allows easy access to the transmission bands without removing wires. No holes are drilled in frame, clamps onto the lower frame rail. Heavy duty 1909-1927 33.25 each switch.

5014SLW Stoplight wires, black wire from terminal block to switch and from the switch to the 1909-27 11.25 5042W

Black wire, 14 gauge, cloth covered, sold by the ft. Used for lights, horn, accessories and more 1915-27 1.10 foot



A-REFLECT

MAGNETIC SAFETY REFLECTOR SET

A-REFLECT Magnetic, Removable Reflectors, set of 4. These reflectors are 5-3/4" X 2" and include 2 red and 2 white reflectors. They will make your Model T more visible at night even with the lights on. This safety item is great for when you are out after dark and you can remove them while at car shows.

LICENSE PLATE BOLTS "SAFETY Reflectors"

Great safety item. Used for fastening license plates and tags on cars, (or anything!) Corrosion resistant hardware. Make your car more visible on the way home at night.

> Red Reflector license plate bolts. Head of bolt is a reflector. 1909-27 1.25 pair Amber Reflector license plate bolts. Head of bolt is a reflector. 1909-27 REFL-A 1.25 pair





REFL-R

WINDSHIELD FRAMES

Tech Tip: If using 3/16" glass or lexan, use with a brass setting channel. If using 1/4" glass or lexan, use urethane or setting tape (part# 7850GT) and do not use a brass setting channel.

NOTE: These windshield frames are excellent reproductions of the original style frames. They are made of solid, highly polished brass with correct rounded corners. These brass frames include brass glass channel, filler blocks, and glass clamps.

78201	Brass windshield frame, open car, both halves are	13-3/4" high	and 41-1/2"
	wide.	1909-10	528.95 set
78201B	Brass windshield frame, open car, top half is 12-3/4" high,	bottom half is	14-3/4" high,
	and both halves are 41-1/2" wide.	1911-12	528.95 set

78201S Brass windshield frame, open car, both halves are 12-3/4" high and 41-1/2" wide. Fits torpedo roadsters, also recommended for speedsters. 1909-27 528.95 set

78202CC Windshield center channel set, dividers for between windshield halves. For windshields that fold towards the rear of the car, steel as original 1914 129.95 set

NOTE: The following are excellent reproductions of the original style frames. They do not include glass channel, glass clamps, filler blocks or rubber. Before painting or drilling new frame always verify the fit first. Modified frames cannot be returned.

78202	Windshield frame, steel, open car	1913-14	279.95
78202A	Windshield frame, steel, open car	1915-16	279.95
78203	Windshield frame, steel, open car	1917-22	279.95
78204	Windshield frame, steel, open car	1923-25	279.95
78205	Windshield frame, steel, open car	1926-27	450.00
78206	Windshield frame, closed car, aluminum, coupe and tudor	1926-27	389.95
78207	Windshield frame, steel, TT C-cab	1924-27	255.00

LOWER WINDSHIELD FRAME ONLY

Note: The following frames do not include glass channel or filler blocks

WS-LHALF2	Lower half of frame only, steel, open cars	1913-14	145.00
WS-LHALF2A	Lower half of frame only, steel, open cars	1915-16	145.00
WS-LHALF3	Lower half of frame only, steel, open cars	1917-22	145.00
WS-LHALF4	Lower half of frame only, steel, open cars	1923-25	145.00
WS-LHALF5	Lower half of frame only, steel, open cars	1926-27	230.00

UPPER WINDSHIELD FRAME ONLY

Note: The following frames do not include glass channel or filler blocks

WS-UHALF2	Upper half of windshield frame only, steel, open cars	1913-14	145.00
WS-UHALF2A	Upper half of windshield frame only, steel, open cars	1915-16	145.00
WS-UHALF3	Upper half of windshield frame only, steel, open cars	1917-22	145.00
WS-UHALF4	Upper half of windshield frame only, steel, open cars	1923-25	145.00
WS-UHALF5	Upper half of windshield frame only, steel, open cars	1926-27	230.00

WINDSHIELD GLASS CHANNEL

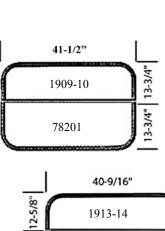
Windshield channel, for open cars, fits between glass and windshield frame

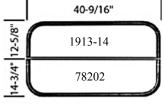
F					
78501	Brass windshield channel	1909-12	289.95 set		
78502	Brass windshield channel	1913-14	289.95 set		
78503	Brass windshield channel	1915-16	289.95 set		
78504	Brass windshield channel	1917-22	289.95 set		
78505	Brass windshield channel	1923-25	85.00 set		
78506	Brass windshield channel, TT C-cab	1924-27	115.50 set		

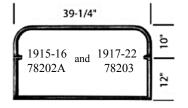


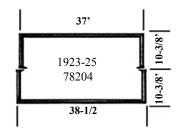
NOTE: 1926-27 windshield frames use no channel

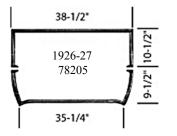
7850GT	Glass setting cloth tape. For mounting the glass in the	window fram	e. One	side is
	self-adhesive, black.	1926-27	9.75	each
78500FT	Windshield channel, brass, straight pieces, sold by th	e foot (maxii	num sh	ipping
	length of 6' per piece.)	1909-27	11.95	foot




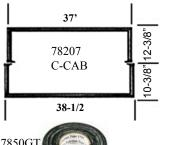
















WINDSHIELD FILLER BLOCKS

WINDSHIELD to DASH BRACKETS

Dash brackets, brass, for 2 piece dash.

3634DW and 3635DWBR, 8 piece.

4. Used with part# 3634DW and 3635DWBR.

3634DB, 13 piece.

3635DWS Dash to windshield brackets, steel.

3635DWS, 8 piece.

wall.

3634DBMB

3634DW

3635MS

7803A	Windshield filler block set, aluminum, not drilled or tapped	1909-14	19.60	set
7803B	Windshield filler block set, aluminum, not drilled or tapped	1915-22	23.50	set
7803C	Windshield filler block set, aluminum, not drilled or tapped	1923-25	19.60	set
7803D	Windshield filler block set, aluminum, not drilled or tapped	1926-27	19.60	set
7803TT	TT C-cab windshield filler block set, alum, not drilled or tapp	ed 1924-27	21.75	set

Dash bracket mounting screw and nut set, (round head), brass, use for mounting

brass windshield brackets to the firewall. They are a special thread and size nut. Set of

Dash bracket mounting screw and nut set, (round head), steel, use for mounting

Dash to windshield brackets, brass. Used to hold the windshield frame to the fire-

3635DWBR Dash to windshield brackets, brass. Used to hold the windshield frame to the fire-

3635MBR Dash bracket mounting screw and nut set, (round head), brass, use for mounting

3635NOR Dash bracket mounting nut set, Original style. These washer faced, brass nuts hold the

Aluminum Filler Blocks

1909-11

1909-11

1909-11

1912-14

1909-14

1912-14

1912-14

1913-1914 27.95

25.95

5.00

18.50

18.50

4.00

32.75

2.50

set

set

set

set



3634DW









WINDSHIELD HINGE PARTS

351000	Windshield wing nuts, chrome, open cars. Used on the wind points. (1923-25 used 2. 1926-27 used 4.)	lshield fran 1922-27	nes at 3.65	•
37158	,	t, 1926-2 1921-27	7 use 6.95	d 2
3827X	Top buckle loop, mounts on windshield hinge bolt, top to windsh on this.	ield strap b 1915-22	ouckle h 9.75	nooks pair
7816	Windshield frame cone, chrome plated	1923-27	3.95	each
7818-19B	Windshield hinge assembly, brass, complete.	1911-13	68.95	pair
7818-19CC	C Windshield Hinge, Steel, Coupe & Tudor. These are steel wind	Ishield hing	ge for c	oupe
	and tudor only. Bolts between the top of the windshield a			
	frame. NOTE: You will have to drill the holes for mounting ha			
			49.95	
7818-19W	Windshield Hinges for Wooden Windshields. Bolts on depot h bodies. Stamped steel, Powder Coated Black.			truck pair
7818S	Windshield frame to hinge screw, brass.	1909-12	.95	each
7818N	Windshield hinge slotted nut only, brass.	1915-17	2.75	each
7819A	Hinge pin bolt, spring and nut set. This is the hinge pin bolt, spring in the center of hinges. It is an excellent copy of the original cludes 2 brass nuts and 2 steel nuts as the original did.			
7819B	Hinge pin bolt, spring and nut set. This is the hinge pin bolt, spring	ng and nut	set that	goes
	in the center of hinges. It is an excellent copy of the original	ıl style. 6 p	iece se	et, in-
	cludes 2 steel nuts as the original did.	1914	29.95	set
7819C	Hinge pin bolt, spring and nut set. This is the hinge pin bolt, spring			
	in the center of hinges. It is an excellent copy of the original			
	2	1915-16	30.50	set
7819D	Hinge pin bolt, spring and nut set. This is the hinge pin bolt, spring in the center of hinges. It is an excellent copy of the original	•		_
		1917-22	28.95	set
7822ADJ	Windshield adjuster body for hinge, Spring loaded center.	1914	49.95	each



7819D

7819C

7822ADJ



TOP to WINDSHIELD CLAMPS

Top clamp with thumb screw, steel, Original style, fastens to front top bow and clamps onto windshield post. NOTE: These are already included with the top iron and bow assembles Part Numbers 7941A through 7941F

1922-27 49.95 pair

3588B Thumb screw only, for Part Number 3588. 1922-27 4.95 each





WINDSHIELD SUPPORT RODS

78201AS	"Automatic" Mezger windshield spring, brass plated.	1909-10	17.95	pair
7821KK	Torpedo windshield support brackets, brass	1911	89.95	pair
7821ST-14	Windshield support rods, steel, supports windshield from	hinge down to	o top ed	ge of
	body.	1914	144.95	pair
7822	Stay rod clip, hardened steel, plate to hold 1913-14 windshi	eld support roc	ds to the	body.
	This is the special clip that fits in the grooves of the T-	7821-E suppor	t rods so	they
	don't slide. 2 per car	1913-14	16.95	each

WINDSHIELD STANCHIONS

7837-8 Windshield stanchions, duplicate of original, Excellent quality 1926-27 169.95 pai

"WINDWING MIRRORS" on page 180

GLASS CLAMPS

7824BR	Windshield glass clamp, brass	1909-12	8.75 each
7824	Windshield glass clamp	1915-22	6.95 each
7824B	Windshield glass clamp	1923-25	4.75 each
7824C	Windshield glass clamp	1926-27	4.75 each
7824SA	Flat head screw for glass clamp. Brass 10-32 X 3/4"	1909-12	.20 each
7824SB	Flat head screw for glass clamp. Brass 12-24 X 5/8"	1909-12	.35 each

CLOSED CAR WINDSHIELD PARTS

4547S	Pivot bolt and nut set, closed car (set for one car)	1926-27	2.35 se	et
45463BQ	Windshield slide arms, excellent quality with notches that pr	event the wir	ndshield from	m
	sliding back in the wind.	1926-27	29.75 pa	ir
45463	Windshield slide arms, chrome, Model "A" style	1926-27	9.95 pa	ir
45479	Slide arm nut, nickel over brass, closed car	1919-25	19.95 eac	h
45482	Slide knobs, chrome, closed cars	1926-27	4.75 eac	ch
45477	Slide knob washers, chrome, 2 pair per car	1926-27	3.30 pa	ir

WINDSHIELD WIPER

AAIIAD	CHILLD WIII LIX		
7801L	Hand windshield wiper assembly, Chrome plated, 9-5/8" blade	NOTE: Bl	ade needs to
	be shortened for some 2 piece windshields and if you have a	closed car t	he shaft that
	goes thru the header has to be lengthened.	1909-27	26.25 each
7801LSS	Hand windshield wiper assembly, Stainless Steel. NOTE: Black	de needs to	be shortened
	for some 2 piece windshields and if you have a closed car th	e shaft that g	goes through
	the header has to be lengthened.	1909-27	24.75 each
7801HBR	Handle only, with brass knob, This is an accessory for use	with Part#	7801L wip-
	er.	1909-27	4.75 each
7801BL	Wiper blade only, 8", can be cut to different sizes	1909-27	4.95 each
7802	Windshield wiper clamp, eliminates need to drill hole	thru fram	e on open
	cars	1909-27	7.25 each









45463BQ





Used and NOS Parts Call for Availability



Technical Support 978-939-5500

147

WINDSHIELD RUBBER

RUBBER KITS for WINDSHIELDS

7840	Windshield rubber kit, open car	1915-22	15.95	set
7840A	Windshield rubber kit, open car	1923-25	16.95	set
7840B	Windshield rubber kit, open car	1926-27	7.95	set

INDIVIDUAL RUBBER PIECES

7840C	Windshield frame	rubber,	coupe	and	tudor	, mou	nts i 1926-2			hield each
7840D	Windshield c	ushion rubb	er, fits bet	ween co	owl and	lower wir	dshield	frame, or	en	car,
	new manuf	facturer, exce	ellent fit, 3	9"			1915-2	5 12.7	5	each
7840T	Windshield o	cushion rubb	er, fits b	etween	cowl ar	nd lower	windshi	eld frame) , (open
	car						1926-2	7 3.2	5	each
7840P	Windshield po	ost rubber					1923-2	7 .9	0	foot
7840I	Inverted H-ru	bber, betwee	n windshi	eld halv	es		1915-2	2 3.7	5	each
7840H	H-rubber, bet	ween windsh	ield halve	s			1923-2	7 3.2	5	each
18812	Windshield R	ubber Weath	er Strip, (Closed c	ar. These	are the ru	ıbber stri	ips that ru	n v	erti-
M	cally along	g each side o	of the top	section	of the w	indshield	on the 1	923-1925	cl	osed
Z WINZ	cars. They	seals the s	ides betw	een the	upper w	indshield	and the	body w	ner	1 the



cally along each side of the top section of the windshield on the 1923-1925 closed cars. They seals the sides between the upper windshield and the body when the windshield is in the closed position. This includes two strips, one for each side of the windshield. Fit the following cars: 1923 - 1925 Fordor Sedan Quarter Windows, 1924 - 1925 Tudor Sedan, 1924 - 1925 Coupe Quarter Windows 18.95 pair

SUN VISOR and COVERING KITS

50537BO	Sun visor cover, for original visor frame, cobra grain materia	al that mate	hes our	cover
	kits.	1923-25	26.95	each
50537	T sun visor frame for closed cars, steel. Cover kit not included.	1926-27	121.95	each
50537MK	Sun visor mounting hardware kit, stainless steel	1926-27	6.75	set
50537C	T sun visor cover kit, closed cars, for use with reproduction	frame. Cobr	a grain	mate-
	rial that matches our cover kits.	1926-27	30.90	kit
50537CO	T sun visor cover kit, closed cars, for use with ORIGINAL	visor frame	s only. (Cobra
	grain material that matches our cover kits.	1926-27	52.95	kit
50537FB	Sun Visor Frame Corner Brackets. Holds the cover fabri	c tight to	the insid	de of
	the sides edges of the sun visor frame. They will o	nly fit the	reprodu	iction
	frames.	1926-27	27.50	pair

TOP RAIN GUTTERS

These are two piece style rain gutters. One piece attaches to the side of the top and the gutter piece snaps onto it. (One set per car). These pieces are not pre-bent.

9297C	Rain gutter, aluminum, 4 piece set, coupe, 45" long	1926-27	15.95	set
9297S	Rain gutter, aluminum, 4 piece set, Sedan, 90" long	1926-27	33.75	set
B-NAIL1	Spiral tack nails for body molding, rain gutters, etc. Pkg of 100	1909-27	1.95	pkg

TOP PROP NUTS

NOTE	E: All are 2-piece design like the original with 7/16-14 thread.		
33708L	Top prop nut, BRASS. Accessory, 2 piece style.		9.50 each
33708BQ	Black steel top prop nut, best quality, This authentic reproduct	ion is the cor	rrect Model T
	design with high domed clad. Excellent quality. 2-piece des	sign like the	original with
	7/16-14 thread.	1909-27	15.50 each
33708BL	Top prop nut, stainless steel to be painted black, 2 piece style.	1909-27	7.50 each

BODY TO TOP BRACKETS

3850A	Top bow socket to body bracket arm, touring front	1911-12	65.95 eac	<u>h</u>	
3850B	Top bow socket to body bracket arm, touring rear	1911-12	36.95 eac	h	
3850BEX	Top bow socket to body bracket arm, touring rear, extended for	wider bows.	1911-12	20.75	each
3850C	Top bow socket to body bracket arms, roadster and torpedo. Rea	ar.	1911-12	48.95	each









9297S







3850DF	Inner front top bracket, touring. Inner bracket to which the front top bows attach by front armrest. Length needs to be modified to fit your body. Used on both right or left. 1913-14 67.95 each
3850DML	Inner rear top bracket, touring, rear drivers side. Inner long bracket to which the rear top bows attach with prop nut. Length needs to be modified to fit your body. 1913-14 38.95 each
3850DMR	Inner rear top bracket, touring, rear passengers side. Inner long bracket to which the rear top bows attach with prop nut. Length needs to be modified to fit your body. 1913-14 38.95 each
3850RA	Body bracket, receiver. This is the top portion of the body bracket only, it needs be to welded onto the inner steel upright inside of body. 1911-early 1912. 1911-12 41.95 each
3857EL	Inner body top saddle arm bracket, touring, drivers side. This is the part that the L-iron (part# 3858TR) mounts into. Length needs to be modified to fit your body. 1913-14 74.95 each
3857ER	Inner body top saddle arm bracket, touring, passengers side. This is the part that the L-iron (part# 3858TR) mounts into. Length needs to be modified to fit your body. 1913-14 74.95 each
3573-74U	Top body brackets and saddle arms, Roadster. These are the top arm brace brackets that mount in the body. The saddle arms (part# 3858B) are then screwed into them. The bracket is in good, used condition and a new pair of saddles arms. 1923-25 149.00 pair
46156X	Top iron pivot bolts, touring, studs that hold top irons to body, top prop nuts attach to these studs 1926-27 14.95 pair
48090X	Top iron pivot bolts, roadster, as above 1926-27 12.95 pair

TOP BOW SADDLE SUPPORT ARMS

Best quality top bow saddle support arms. They have the correct taper on the end and includes the correct thick nut for mounting.

3858TRBQ Top saddle support arms, Best quality, Touring. For use with Top bow	saddle Part#
33 <u>1</u> 4AX or 3314BX. (L-irons) 1909-22	89.95 pair
3858RDBQ Top saddle support arms, Best quality, Roadster. For use with Top bow	
3314AX or 3314BX. (L-irons) 1909-22	89.95 pair
3858TR Top saddle support arms, Touring. For use with Top bow saddle Part#	3314AX or
33 <u>1</u> 4BX. (L-irons) 1909-22	19.95 pair
3858RD Top saddle support arms, Roadster. For use with Top bow saddle Part#	3314AX or
33 <u>1</u> 4BX. (L-irons) 1909-22	19.95 pair
3858B Top saddle support arms, straight. For use with Top bow s	addle Part#
33 <u>1</u> 4CX 1923-27	15.95 pair
3858BEA Top saddle support arm, straight, each 1923-27	8.25 each
Special Nut to mount L-irons to body bracket. For open cars 1909-22	.95 each

TOP BOW SADDLES

3314AX1	Top bow saddles, cast iron, black.	1909-13	9.95 each
3314AX	Top bow saddles, cast iron, black	1909-13	18.95 pair
3314BX1	Top bow saddles, cast iron, black, 5/8" hole,	1913-22	11.50 each
3314BX	Top bow saddles, cast iron, black, 5/8" hole, PAIR	1913-22	22.50 pair
3314CX1	Top bow saddles, cast iron, black, 1/2" hole,	1923-27	11.50 each
3314CX	Top bow saddles, cast iron, black, 1/2" hole, PAIR	1923-27	22.50 pair

BODY PLUG for SADDLE ARM HOLES

B-PLUGBQ Body plug, duplicate of original, Made of rubber as the originals. When T's were delivered from the factory they were not supplied with top bow saddles. These plugs were installed at the factory to cover the hole. An interesting item for cars on which you never plan to put the top down so you can remove the arms and sad-1923-27 dles. 8.50 pair













3858RDBQ 3858TRBQ





B-PLUGBQ

Used and NOS Parts Call for Availability



Technical Support 978-939-5500

149

TOP SADDLE PADS and STRAPS

Original style straps, Blackened

0	• • •			
3314XBO	Top bow hold-down straps, blackened leather with black buck	les, for ori	ginal sa	ddles
	only.	1909-13	27.50	pair
3314XBBO	Top bow hold-down straps, blackened leather with brass buck			
	only.	1909-13	27.50	pair
3314XBBE	Top bow hold-down straps and saddle pads, blackened leather	r as origin	al with	brass
	buckles, for use with reproduction saddle, part #3314AX.	1909-13	27.50	pair
3314TC	Top straps, hold the top in place when it is down, only used on	1909-17 T	Town Ca	ır and
	1915-17 Coupelet. Black leather.	1909-17	52.75	pair
3314XBB	Top bow hold-down straps and saddle pads, blackened leather	r as origin	al with	brass
	buckles.	1913-16	12.50	pair
3314XN	Top bow hold-down straps and saddle pads, blackened leather	as origina	ıl with r	nickel
	buckles.	1917-27	14.95	pair
3314STRN	Top bow saddle, STRAP ONLY, black with nickel buckle, 20"	1917-27	6.75	each



3314XNBO Top bow hold-down straps, natural color leather with brass buckle, for original saddles only

1909-13 25.50 pair
3314XNBE Top bow hold-down straps and saddle pads, natural leather with brass buckles, for use with reproduction saddle, part #3314AX. This is not an original Model T color but can be used on any car.

1909-13 25.50 pair

3314STRBR Top bow saddle, STRAP ONLY, black with brass buckle, 20" 1909-16

Top bow hold-down straps and saddle pads, natural leather with brass buckles. This is not an original Model T color but can be used on any car. 1913-16 25.50 pair









3314TC

3314XBBO 3314XNBO

3314XBB - 3314XN 3314XNB



HARDWARE for TOP to WINDSHIELD STRAPS

Figure 8 eye bracket set of 2, has 90 degree twist and mounts to front fender iron bolt. 3924SL Used to hook the long front top straps. Black gloss powder coated steel. Made to original specifications. NOTE: The original brackets were brass plated steel. We do sell a solid brass version of this bracket, Part# 3924AS which looks original, however the brass is weaker has been known to wear through on cars that are driven much. 1909-11 19.95 pair 3924AS Figure 8 eye bracket set (2) with 90 degree twist, brass, mounts to front fender iron bolt. Used as an anchor for long front top straps. 1909-11 26.95 pair 3314F8 Figure 8 top loop. Loop that strap from top to frame by headlights hooks on, mounts on fender iron mounting bolt by frame. 1909-11 23.95 pair 4598LB Loop Buckle for top to windshield strap. Used on 1913-16 leather straps which were not riveted. Machined steel, black. Made from original specifications 1913-16 29.20 pair Buckle only for top to windshield leather strap, black. 3314BK 1909-14 12.50 each 3314SS Buckle only for top to windshield leather strap, stainless steel. 1909-22 11.75 each 3924HX Buckle only for top to windshield cotton web strap, black. 1915-22 33.50 each 3827X Top buckle loop, mounts on windshield hinge bolt, top to windshield strap buckle hooks on this. 1915-22 9.75 pair 42150BL Footman loop, black, as original. 1 7/8" 1909-27 3.35 pair 42150B Footman loop, nickel plated. 2 1/4" 1909-27 1.90 pair 42150BR Footman loop, solid brass. 2 1/8" 1909-27 3.50 pair











42150BR 42150BL 42150B

Order Phone 9-5:30 EST 800-T-PARTS-1 (800-872-7871)



Order Online www.modeltford.com

TOP TO WINDSHIELD STRAPS

Original style straps, Blackened

3314WFR	Top strap from top to frame by headlights, blackened leather as original,			
	with black buckles and footman loops.	1909-12	69.95 pa	air
3314WSB	Top to windshield hold down straps, blacken	ed leather as	original, w	ith
	black buckles and footman loops.	1912-14	45.95 pa	air
3314WBO	Top to windshield strap only, black	kened leathe	er, sold	in
	pairs.	1912-14	19.95 pa	air
3314WS	Top to windshield hold down straps, blackened	cotton web as	original, w	ith
	black buckles and footman loops.	1915-22	73.95 pa	air
3314WO	Top to windshield strap only, blackened cotton	web with stee	el tips as ori	gi-
	nal, sold in pairs.	1915-22	16.50 pa	air

Accessory style straps

3314WFRN	Top strap from top to frame by headlights, Account with brass buckles and footman loops. This is no			
	but can be used on any car.	1909-12	69.95	pair
3314WFRB	Top strap from top to frame by headlights, Account buckles and footman loops. This is not an origin			
	used on any car.	1909-12	69.95	pair
3314WSN	Top to windshield hold down straps, Accessory, buckles and footman loops. This is not an origin	•		
	used on any car.	1912-22	43.95	pair
3314WSA	Top to windshield hold down straps, Accessory,			
	les and footman loops. This is not an original			can be
	used on any car.	1912-22	43.95	pair
3314WSC	Top to windshield hold down straps, Accessory,	black leathe	er, brass b	uckles
	and footman loops. This is not an original Mode	el T color bu	t can be us	sed on
	any car.	1912-16	43.95	pair
3314WSBN	Top to windshield hold down straps, Accessory	, black leath	er, nickel	buck-
	les and footman loops. This is not an original	Model T c	olor but o	an be
	used on any car.	1917-22	41.95	pair

TOP BOW SIDE STRAPS and CLIPS

6837X				k embossed	-		_	_	
		•	*	This long	•			he side t	he top
	to the to	op irons by	the rear	seat on touring	ng cars.	1913-	17	10.95	pair
3437X	Top bo	w side str	aps, Blac	k embossed	leather,	with or	iginal	style br	ass T-
	Head c	otter pins	(Part#377	1). This short	ter strap	is used	on the	e front si	des of
	the top	iron of roa	adster and	I touring cars.		1913-	17	10.95	pair
3314LSB	Top	bow	side	straps,	blacke	ened	leat	her,	brass
	pins.					1909-	16	11.95	pair
3314CSB	Top bo	w side clij	o, Origina	al style metal	clip tha	t slides	on top	bow ire	n and
	holds t	wo-man to	gether in	the up or dov	wn posit	ion. Ro	adster	s use on	e pair,
	touring	s use two	pair			1917-	22	6.95	pair
3314LSN	Top b	ow side	straps,	accessory st	tyle na	tural l	eather	, brass	pins.
	This is	s not an	original	Model T	color b	out can	be	used or	any
	car.					1909-	-22	11.95	pair









TOP BOOT STRAP SET

TB-STRP Top boot strap set, with rivets. These hold the top boot in place on your car. NOTE: these are included with new top boots Set of 3 1909-27 25.95 set



3314WSC 3314WSBN



151

BUGGY RAIL LOOP

Buggy Loop, round fastener used at lower edge of top along the buggy B-LOOP 1909-10 rail.







BACK CURTAIN STRAPS

Original style straps

Rear strap stretches from the rear bow to the L-iron on the body. These straps hold the rear bow in position when the top is up. The straps all come with D-rings, buckles and footman loops.

7831STB Back curtain straps, black leather with black hardware. These are the original color used on Model T's.

7831SWB Back curtain straps, blackened cotton web, with black hardware as original. Used on two-man tops 1915-22 53.95 pair



152

Rear strap stretches from the rear bow to the L-iron on the body. These straps hold the rear bow in position when the top is up. The straps all come with D-rings, buckles and footman loops.

7831STBR Back curtain straps, Accessory natural color with brass buckle and footman loop, (D-ring is black). This is not an original Model T color but can be used on any 1909-22 47.95 pair

7831STA Back curtain straps, Accessory natural color leather with black hardware. This is not an original Model T color but can be used on any car. Rear strap stretches from the rear bow to the L-iron on the body

7831STBL Back curtain straps, Accessory black leather with brass buckle and footman loop, (D-ring is black). This is not an original Model T color but can be used on any 1909-22

7831STN Back curtain straps, Accessory black leather with nickel hardware. This is not an original Model T color but can be used on any car. 47.95 pair

ROLL UP CURTAIN STRAPS & HARDWARE

7831RL Rear curtain straps, holds rear curtain when it is rolled up, Blackened leather as origi-1909-13

RW-SK Steel knob that leather strap for the rear roll up window hooks to (part number 7831RL) 1909-13 1.65 pair







Order Online Langs www.modeltford.com





TOP BOW IRONS (Oval Sockets) 1909-17

The Top irons do not include the wood bows, use laminated plywood (part numbers 7940B1, B2, B3, D, F1, F2) OR steam bent bows (Part numbers 7940SBA1 through 7940SBB3). Made in U.S.A. These are handmade so please allow 3-6 months for delivery of all 1909- 1917 top irons.

NOTE: This is the top irons only, does NOT include the wood. Lead times may vary for this item. Please call our Customer Service Line for the current lead time.

7940A1	Roadster top irons	1909-10	499.95	set
7940A2	Torpedo Roadster top irons	1911	499.95	set
7940A3	Torpedo Roadster top irons	1912	499.95	set
7940A4	Roadster top irons	1911-12	499.95	set
7940A5	Roadster top irons	1913-17	499.95	set
7940C	Dogleg touring top irons	1909-10	599.95	set
7940E1	Touring top irons	1911-12	539.95	set
7940E2	Touring top irons	1913-14	539.95	set
7940E3	Touring top irons	1915-17	539.95	set



7940RBR	Wedge shaped board used on rear bow of all	1909-17 ROADSTERS.	Gives top assem-
	bly the correct, original look and shape.	1909-1	17 19.95 each

7940RBT Wedge shaped board used on rear bow of all 1909-17 TOURINGS. Gives top assembly the correct, original look and shape. 1909-17 19.95 each



BEST QUALITY TOP BOWS. Laminated wood, will not change dimensional shape or try to straighten. Superior strength to conventional steam bent bows. You will have to shape the ends of these bows to fit into the ends of your oval sockets. Due to the size of this item additional shipping charges will be incurred. NOTE: This is the top wood only, does NOT include the irons

	37			
7940B1	Roadster top bows,3 pieces. 46" inside dimension	1909-12	269.95	set
7940B2	Torpedo Roadster top bows,3 pieces. 44" inside dimension	1911	269.95	set
7940B3	Roadster top bows, 3 pieces. 48" inside dimension	1913-17	269.95	set
7940D	Touring top bows,4 pieces. 56" inside dimension	1909-10	369.95	set
7940F1	Touring top bows,4 pieces. 54" inside dimension	1911-12	369.95	set
7940F2	Touring top bows,4 pieces. 52" inside dimension	1913-17	369.95	set

TOP WOOD BOWS - Steam bent bows

Conventional steam bent oak top bows. Bows are 1-1/4" wide and 1" thick. You will have to shape the ends of these bows to fit into the ends of your oval sockets (top irons). Made from oak wood. USA. Due to the size of this item additional shipping charges will be incurred. NOTE: This is the top wood only does NOT include the irons.

7940SBA1	Roadster top bows, 3 pieces. 46" inside dimension	1909-12	79.95	set
7940SBA2	Torpedo Roadster top bows, 3 pieces. 44" inside dimension	1911	79.95	set
7940SBA3	Roadster top bows, 3 pieces. 48" inside dimension.	1913-17	79.95	set
7940SBB1	Touring top bows, 4 piece set, 56" inside dimension	1909-10	99.95	set
7940SBB2	Touring top bows, 4 piece set, 54" inside dimension	1911-12	99.95	set
7940SBB3	Touring top bows, 4 piece set, 52" inside dimension	1913-17	99.95	set











Used and NOS Parts Call for Availability



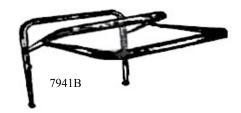
Technical Support 978-939-5500

153

TOP IRONS and BOW ASSEMBLY 1917-27

NOTE: All top assemblies include the top irons, wood bows, corner wood fillers, hold down clamps, thumb screws, prop nuts and rivets. Made in the USA

7941A	Roadster top bow assembly, complete.	1917-22	655.00	set
7941B	Roadster top bow assembly, complete.	1923-25	655.00	set
7941C	Roadster top bow assembly, complete.	1926-27	655.00	set
7941D	Touring top bow assembly, complete.	1917-22	995.00	set
7941E	Touring top bow assembly, complete.	1923-25	995.00	set
7941F	Touring top bow assembly, complete.	1926-27	995.00	set







TOP BOW WOOD SETS - 1917-27

These wood bows are the straight top portion of the top bows only. Some of the originals were steam bent on both sides. Made in USA.

NOTE: These top bow wood sets use corner wood fillers in both ends (part# 7941WFF and 7941WFR). The following wood sets do not include the irons or corner wood fillers.

7941WS1	Roadster top bow wood set	1917-22	69.95	set
7941WS2	Roadster top bow wood set	1923-25	69.95	set
7941WS3	Roadster top bow wood set	1926-27	69.95	set
7941WS4	Touring top bow wood set	1917-22	88.95	set
7941WS5	Touring top bow wood set	1923-25	88.95	set
7941WS6	Touring top bow wood set	1926-27	94.95	set

TOP IRON CORNER WOOD FILLERS

These fit inside the rounded corners of the metal top irons. Replaces the filler wood that is often found damaged or missing. This wood strengthen bows and provides something to nail top to. Made in USA. The size of the front first bow corners are different than the other middle and rear bows, however all the remaining bows use the same size corner fillers. (Right and left sides are the same.)

	` ` `		,
7941WF1	Roadster and Touring, front top bow corner wood filler	1917-22	15.50 each
7941WF2	Roadster and Touring, replaces all middle and rear top	bow corn	er wood fill-
	er	1917-22	15.50 each
7941WF3	Roadster and Touring, front top bow corner wood filler	1923-25	15.50 each
7941WF4	Roadster and Touring, replaces all middle and rear top	bow corn	er wood fill-
	er	1923-25	15.50 each
7941WF5	Roadster and Touring, front top bow corner wood filler	1926-27	15.50 each
7941WF6	Roadster, replaces all middle and rear top bow corner wood filler	1926-27	15.50 each
7941WF7	Touring, replaces all middle and rear top bow corner wood filler	1926-27	15.50 each
	-		



TOP BOW WOOD 1917-27



TOP WOOD KITS - Closed Cars and Ton Truck

Top wood kits include all the wood above the door openings. They are cut from kiln dried hardwood in the original style. Due to slight variations in bodies these require some fitting to install. NOTE: No hardware or instructions are included, sorry.

Please allow 3-4 weeks for delivery.

COUPE TOP WOOD KIT

TWKA1	Coupe top wood kit	1920-23	558.95	kit
TWKA	Coupe top wood kit	1923-25	558.95	kit
TWK1	Coupe top wood kit	1926-27	494.95	kit
FORDO	OR TOP WOOD KIT			
TWK2A	Fordor top wood kit	1923-25	662.95	kit
TWK2	Fordor top wood kit	1926-27	662.95	kit
TUDOR	SEDAN TOP WOOD KIT			
TWK3A	Tudor sedan top wood kit	1923-25	662.95	kit
TWK3	Tudor sedan top wood kit	1926-27	662.95	kit
TON TE	RUCK C-CAB WOOD KIT			
TWKTT	Ton Truck, Open C-Cab top wood kit	1924-26	354.95	kit



CLOSED CAR TOP WOOD KITS

TOP WOOD RIVETS and TOOL

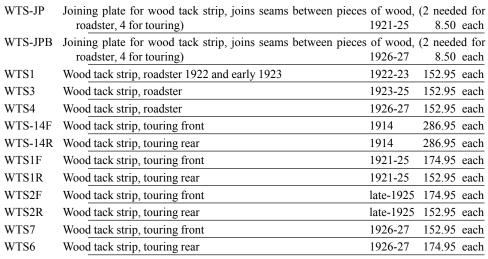
3897XR	Top bow rivets, roadster, correct size, style rivet for wo	od bows to top i	rons, pa	ck of
	14 which gives 2 extra rivets.	1918-27	2.95	set
3897XT	Top bow rivets, touring, correct size, style rivet for wo	od bows to top i	rons, pa	ck of
	18 which gives 2 extra rivets.	1918-27	3.55	set
7777	Top bow rivet tool, fits standard air hammers, .401 sha	ank. Forms corre	ect truss	head
	appearance.	1909-27	41.95	each



WOOD UPHOLSTERY TACK STRIP

for Back of Seats

These are the wood pieces that go around the top back of the seats for the upholstery and or top to nail to. Wood tack strip kits are cut from kiln dried hardwood in the original style. Due to slight variations in bodies these require some fitting to install. Most holes are pre-drilled. They do not include the hardware. NOTE: These tack strips are included in body wood kits









TACK STRIPS, PLASTIC

Better than original wood strips, these are not effected by moisture!

Tack strip, plastic, black, 3/4" X 3/4", replaces old or missing tack strips, sold in TSTRIP-B 7' foot strips. Better than the wood tack strips! Not effected by weather. Can be drilled, nailed or screwed. Adds strength to the body in the same way the original wood did. One required for Roadster, two for Touring car. 1909-27 32.50 each

TACKSTRIP Tack strip, plastic, black, 1/2" X 3/8", replaces wood tack strips, sold by the foot. NOTE: Can easily be formed to car. HOWEVER, This is not as strong as part 1909-27 #TSTRIP-B. It is thinner and won't wear as well. 1.25 foot

TACK STRIP MOUNTING BOLT SETS

NOTE: These bolt sets are used to attach the top support body irons to the wooden upholstery tack strip. They are the reproductions of the original special size bolts Ford used

stery tack strip. They are the reproductions of the original special size boils for used.						
5190AXB	Wood tack strip bolt set, 12 bolts. For Touring car body.	1911-14	7.50	set		
5190AXBR	Wood tack strip bolt set, 8 bolts. For Roadster car body.	1911-14	6.75	set		
5190BXB	Wood tack strip bolt set, 12 bolts. For Touring car bodies wit	h 5 piece rea	r section	1S.		
		1915-20	7.50	set		
5190BXBR	Wood tack strip bolt set, 8 bolts. For roadster body with 2 ma	an top.				
		1915-22	6.75	set.		
5190CXB	Wood tack strip and joining plates bolt set, 28 bolts. For	Touring car.	body w	ith 3		
	piece rear sections.	1921-25	15.95	set		
5190CXBR	Wood tack strip bolt set, 14 bolts. For Roadster car body with	h 1 man top.				
		1922-25	14.65	set		



DOOR WOOD KITS

Door wood kits are cut from kiln-dried hardwood in the original style. Due to slight variations in bodies these require some fitting to install. NOTE: No hardware or instructions are included, sorry.

DWK-C	Door wood kit, coupe, suicide door, pair	1920-23	934.95	kit
DWK1	Door wood kit, coupe, pair	1924-25	869.95	kit
DWK2-14	Door wood kit, Touring, right front	1914	211.00	kit
DWK2	Door wood kit, touring and roadster, right front.	1915-25	211.00	kit
DWK3	Door wood kit, touring right rear.	1915-25	247.95	kit
DWK4	Door wood kit, touring left rear	1915-25	247.95	kit

DOOR WOOD KITS


BODY WOOD KITS - OPEN CARS

NOTE: Body wood kits are cut from kiln-dried hardwood with most holes pre-drilled. Includes wood in body shell. Due to slight variations in bodies these require some fitting to install.

The kits for Open cars also include door wood and tack strips. Floorboards and top wood is not included in any of these kits, they must be ordered separately if needed.

Note: These kits do not include the hardware or instructions

BKW-C	Coupe body wood kit.	1920-23	4032.95	kit
BWK2	Roadster body wood kit.	1923-25	1804.95	kit
BWK3	Roadster body wood kit.	1926-27	328.95	kit
BWK8	Touring body wood kit.	1914	3314.95	kit
BWK4	Touring body wood kit, for c	ars with low co	owl and one	man
	top.	1922	2569.95	kit
BWK5	Touring body wood kit, for c	ars with high c	owl and one	man
	top	1923-25	2569.95	kit
BWK7	Touring body wood kit.	1926-27	642.95	kit



BODY WOOD KITS

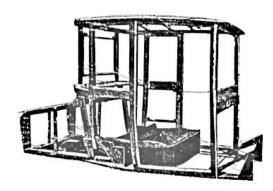
BODY WOOD KITS - CLOSED CARS

NOTE: Body wood kits are cut primarily from kiln-dried ash with most holes pre-drilled. Includes wood in body shell.

These kits do NOT include floorboards, door wood kits or top wood kits which must be ordered separately if needed.

Note: These kits do not include the hardware or instructions

BKW-C	Coupe body wood kit.	1920-23	4032.95	kit
BWK1	Coupe body wood kit.	1923-25	3230.95	kit
BWK1A	Coupe body wood kit.	1926-27	245.95	kit
BWK6	Tudor Sedan body wood kit.	1926-27	172.95	kit
BWK9	Fordor Sedan body wood kit.	1926-27	3059.95	kit



FRONT SEAT BACK CARDBOARD

8283AX	Front seat back cardboard anti-rattle panel. Goes between the panel that forms back of the front seat on touring car only.		
8283BX	Front seat back cardboard anti-rattle panel. Goes between the panel that forms back of the front seat on touring car only.	1 0	
5053OX	Cardboard seat back, tudor sedan, this is the part that is fall seat.		for the back 16.75 each
45256	Front backrest, wood support, touring, board for the front backrest spring and the spring is stapled to it.	-	

TUDOR SEAT BASE WOOD

T1650R	Tudor right front side seat base, wood under seat spring	1926-27	98.95 each
T1650L	Tudor left front side seat base, wood under seat spring	1926-27	88.95 each
T1651	Tudor rear seat base, wood under seat spring	1926-27	137.95 each
T1652	Tudor rear seat backrest wood behind seat spring	1926-27	152.95 each



Order Phone 9-5:30 EST 800-T-PARTS-1 (800-872-7871)



Order Online www.modeltford.com

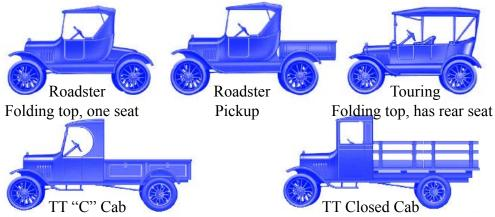
IDENTIFICATION CHART for MODEL T BODY STYLES

PLEASE NOTE!!!!

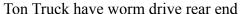
PRIOR TO ORDERING A TOP KIT OR UPHOLSTERY KIT ALWAYS VERIFY YOUR VEHICLE BODY STYLE AGAINST THESE DESCRIPTIONS.







Ton Truck with "C" shaped side windows





Coupes have 2 doors and Front seat only.



Tudors have 2 doors and have a rear seat.



Fodors have 2 doors and have a rear seat.

1914-1925 Canadian

and Foreign Touring

Production




Door centered on body Has a rear seat.

1922-1923 OPEN CAR TOP KIT ORDERING INFORMATION

Experience indicates that the 1923 style slant window using the "one man type" fold out top irons were installed on some very late 1922 bodies. When ordering a top roof kit for any 1922 or 1923 Touring or Roadster, always verify the windshield type (Slant or Straight), and the type of top irons (1 man type or 2 man type).

For detailed photographs see Book #128, titled "From Here to Obscurity," which is listed in our Book Section.





Factory Pedal Spacing



1926-1927, USA

Canadian and Foreign

Touring Production

157

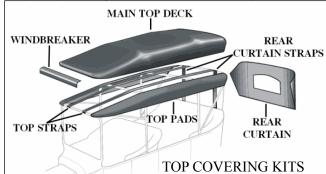
TOP COVERING KITS - Open Cars, SHOW QUALITY - 1914-27

All open car top covering kits include all the fabric parts needed to replace your old top (except top pads). Top kits are made from the original Colonial "Ford" grain vinyl material and precision manufactured to the original factory specifications. They are cut and stitched to fit original type top iron and top bow assemblies and ready to install. US made, and excellent quality!

NOTE: See "IDENTIFICATION CHART" on page 157. Ford made many mid year changes on his Model T's, so always confirm the year of your T before ordering.

ALL OPEN CAR TOP KITS CONTAIN: Full set of instructions. Main top deck · Rear curtain. Rear curtain plastic window. Rear extension or gypsy wing (1926-27). Front wind breaker. Bow covering: Black cloth used to wrap around the top wood bows. Top straps. Welt trim, tacks & tips: used to attach and trim top.

Kits do not include the top pads. They must be ordered separately and are listed below. 1914-22 kits do not include front or rear leather hold down straps, see "TOP SADDLE PADS and STRAPS" on page 150. Fasteners which affix to the body are not included, see "UPHOLSTERY FASTENERS" on page 164



TOP PADS FOR OPEN CAR TOPS

TPR27	Roadster, black top pad set	1909-27	41.95
TPT27	Touring, black top pad set	1909-27	54.95

ROADSTER TOP COVERING KITS

TUK1ACL09	Roadster/ 3 piece roll-up rear curtain	1909	359.95
TUK2ACL15	Roadster/ 1 piece rear curtain	1915-16	304.95
TUK2CL16	Roadster/ 3 piece roll-up rear curtain	1914-16	314.95
TUK3CL21	Roadster/ 3 window	1917-21	304.95
TUK3CL22	Roadster/ 2 window * see ordering info.	1922	304.95
TUK3ACL25	Roadster/ 2 window * see ordering info.	1923-25	309.95
TUK3BCL25	Roadster/ 1 window * see ordering info.	1925	309.95
TUK4CL27	Roadster/ 1 window	1926-27	309.95

TOURING TOP COVERING KITS

TOOM	J TOT COVERNING INTO		
TUK6ACL15	Touring/ 1 piece rear curtain	1915-16	389.95
TUK6CL16	Touring/ 3 piece roll-up rear curtain	1914-16	424.95
TUK7CL21	Touring/ 3 window	1917-22	389.95
TUK7CL22	Touring/ 2 window * see ordering info.	1922	389.95
TUK7ACL25	Touring/ 2 window * see ordering info.	1923-25	389.95
TUK7BCL25	Touring/ 1 window * see ordering info.	1925	389.95
TUK8CL27	Touring/ 1 window	1926-27	389.95

Rear Curtain Window 1915 - 1916 1917 - EARLY 1922 Shapes LATE 1922 - EARLY 1925 LATE 1925 - 1927



TOP BOOTS - 1915-27

These open car top boots slip over your top irons and top. It's a snug fitting, dressy cover for the lowered top and will help protect the top from wind and help keep dirt and dust from collecting in your top while driving with the roof down.. Made from the original Colonial "Ford" Grain black vinyl material. Each boot contains the complete bound and stitched boot, top boot straps and most fasteners that attach to the boot are installed. Fasteners which affix to the body are also included.

NOTE: The tan top boots originally came with the optional, fancier "Sport Roadster" and "Sport Touring" packages and can be used on all 1926-27 roadster and touring cars. NOTE: The tan Gypsy Wind Curtains were also part of this package,part# SC9-1A, see "GYPSY WIND CURTAINS Tan Canvas" on page 160.

SC-TB-B	Top boot storage pouch, bla	ck leatheret	te with brass hardware	29.95			~
SC-TB-N	Top boot storage pouch, bla	ck leatheret	te with nickel hardware	29.95 TO	P BOOT		
TB-STRP	Boot strap set of 3 w/rivets	1909-27	25.95	TBT4CL	Touring, black	1913	220.95
TBR1ACL	Roadster, black	1914	209.95	TBT5ACL	Touring, black	1914	220.95
TBR1CL	Roadster, black	1915-16	209.95	TBT5CL	Touring, black	1915-16	220.95
TBR2CL	Roadster, black	1917-22	209.95	TBT6CL	Touring, black	1917-22	220.95
TBR3CL	Roadster, black	1923-25	209.95	TBT7CL	Touring, black	1923-25	220.95
TBR4CL	Roadster, black	1926-27	209.95	TBT8CL	Touring, black	1926-27	225.95
TBR4-1A	Roadster, Tan Canvas	1926-27	299.95	TBT8-1A	Touring, Tan Canvas	1926-27	335.95

UPHOLSTERY KITS - Open Cars

SHOW QUALITY - 1914-27

These quality upholstery kits are complete and include everything necessary to reupholster your springs. All the pieces are marked and complete instructions are included. The kits are fitted and stitched. They include the seat covers, padding, burlap, hogrings, tacks, and body trim. They have covered buttons installed like the originals. These are quality US made kits. Please Allow 2-4 weeks for delivery during the busy fall and winter restoration seasons, if not in stock.

NOTE: Door and kick panels and 1926-1927 hip pads are not included in upholstery kits. They are listed after the kits. Specify the exact year and US or Canadian production when ordering. The seat springs are also not included see "SEAT SPRINGS" on page 167.

IMPORTANT: Check the "IDENTIFICATION CHART" on page 157, there are many mid year changes on Model T's, so always confirm the year and style of your T before ordering! Please contact us if you have any questions.

TOURING, ROADSTER (ROADSTER PICKUP use the same as roadster.)

1912 and 1913 kits have diamond pleated cushions & backrest upholstery. These kits are offered in either leather which was original or in the more economical vinyl leatherette.



UOC412-BL Touring Kit – Leather	1912	1875.95	UOC412	Touring Kit - Vinyl	1912	730.95
UOC1A13-BL Roadster Kit – Leather	1913	930.95	UOC1A13	Roadster Kit - Vinyl	1913	369.95
UOC4A13-BL Touring Kit – Leather	1913	1875.95	UOC4A13	Touring Kit - Vinyl	1913	720.95

1914-1916 kits have a diamond pleated folds on the seats and the backrest is channel pleated. The original style kits have vinyl leatherette upholstery with leather armrest ends. This style is used on cars that have a BRASS radiator. They are also available in the more economical all vinyl leatherette.

UOC1B15-BL Roadster Kit-Leather and Vinyl	1914-16	399.95	UOC1B15	Roadster Kit-all vinyl	1914-16	339.95
UOC4B15-BL Touring Kit-Leather and Vinyl	1914-16	819.95	UOC4B15	Touring Kit-all vinyl	1914-16	699.95

1916-1927 have channel pleated cushions & backrest. These kits are for cars with BLACK radiators. They are made of vinyl leatherette which is original for these years.

UOC221	Roadster Upholstery Kit	1916-21	270.95	UOC521	Touring Upholstery Kit	1916-21	480.95
UOC222	Roadster Upholstery Kit	1922	270.95	UOC522	Touring Upholstery Kit	1922	480.95
UOC2A25	Roadster Upholstery Kit	1923-25	270.95	UOC5A25	Touring Upholstery Kit	1923-25	480.95
UOC327	Roadster Upholstery Kit	1926-27	270.95	UOC627	Touring Upholstery Kit	1926-27	480.95

DOOR AND KICK PANEL SETS

1912

1926-27

120.95

241.95

All panel sets are water-resistant panel board covered with black vinyl and stitched. All set include tacks and binding trim. Hip pads for 1926-1927 are included in those sets. Illustrated instructions are included. They are US made, and top quality!

NOTE: Specify the exact year and US or Canadian production when ordering. See "IDENTIFICATION CHART" on page 157 there are many mid year changes on T', so always confirm the year of your T before ordering.

NOTE: The 1915-16 sets are for cars with brass radiators. 1916-21 sets are for use on cars that have black radiators.

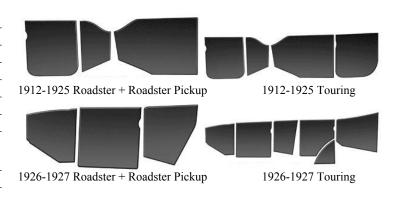
ROADSTER and ROADSTER PICKUP Roadster, 3 piece set

KP5A12

KP1127

KP6A13	Roadster, 3 piece set	1913	120.95			
KP614	Roadster, 3 piece set	1914	120.95			
KP615	Roadster, 3 piece set	1915-16	120.95			
KP7A22	Roadster, 3 piece set	1916-21	89.95			
KP7B25	Roadster, 3 piece set	1923-25	89.95			
KP827	Roadster, 6 piece set	1926-27	168.95			
TOURING						
KP912	Touring, 5 piece set	1912	168.95			
KP913	Touring, 5 piece set	1913	168.95			
KP914	Touring, 5 piece set	1914	168.95			
KP915	Touring, 5 piece set	1915-16	168.95			
KP10A22	Touring, 5 piece set	1916-22	121.95			
KP10B25	Touring, 5 piece set	1923-25	121.95			

Touring, 12 piece set



Canadian, Roadster and Touring Kick Panel Sets are also available, Call us for information.

SIDE CURTAINS, Colonial (Ford) Grain Material

Now made from a quality colonial (Ford) grain material, all fasteners which affix to curtains are included but not installed. Fasteners which affix to the body, top frame and windshield are not included. They are available as fastener sets or individual pieces. All Side Curtains have sewn in, plastic windows. They are sized and positioned like originals.



1909-1913 SIDE CURTAINS: Side curtains sets for 1909-1913 open cars are not available due to variations in bodies, top iron positioning.

ROADSTER

SC1ACL14	Roadster				1914	1	304.95	set
SC1CL16	Roadster,	with	steam	bent	bows	and	oval	sock-
	ets				1915	5-17	304.95	set
SC2CL22	Roadster,	with	straight	bow	s and	rec	tangle	sock-
	ets				1917	7-22	298.95	set
SC3CL25	Roadster				1923	3-25	298.95	set
SC4CL27	Roadster				1926	5-27	298.95	set
TOUDING								

TOURING

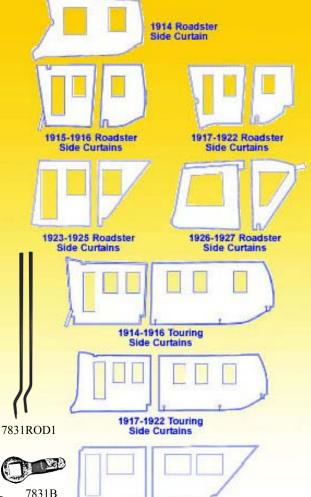
60

SC5CL14	Touring				1914		460.95	set
SC6CL16	Touring,	with	steam	bent	bows	and	oval	sock-
	ets				1915-	-17	445.95	set
SC7CL22	Touring,	with	straight	bow	s and	rec	tangle	sock-
	ets				1917-	-22	474.95	set
SC7CL25	Touring				1923-	-25	420.95	set
SC8CL27	Touring				1926-	-27	465.95	set

SIDE CURTAIN RODS and hooks

NOTE: These rods mount in hole on top of doors and support the side curtains. The roadster rod set includes one pair and the touring rod set includes 2 pairs.

7831ROD1	Roadster side curtain rods	1926-27	16.75 set
7831ROD2	Touring side curtain rods	1926-27	31.75 set
7831B	Curtain hook, has small bend	and points	straight for-
	ward (similar to curved sty	le), attache	s side cur-
	tain where windshield post	meets the	cowl. 2 per
	car.	1915-25	.45 each



1923-1925 Touring

Side Curtains

GYPSY WIND CURTAINS Tan Canvas

Gypsy curtains originally came with the optional, fancier, fully equipped "Sport Roadster" and "Sport Touring" packages and can be used on all 1926-1927 roadster and touring cars. They greatly help protect the passengers from the wind and weather. A tan top boot was also a matching part of this package, see "TOP BOOTS - 1915-27" on page 158

These triangle shaped, wind wing style gypsy curtains were originally made of tan canvas, but two vinyl versions are also offered if you prefer.

They attach onto the side curtain post studs on windshield stanchions and have a spring that attaches to the side curtain rod hole in the door. The spring allows you to open and close the door easily when the gypsy curtains are in place. They have the original triangle windows sewn into them.

SC9-1A Roadster and Touring Gypsy curtains. Original Tan Canvas, Excellent reproduction 1926-27 199.95 set SC9CL Roadster and Touring Gypsy curtains. Optional Colonial 1926-27 199.95 set grain vinyl SC9CB Roadster and Touring Gypsy curtains. Optional Cobra 1926-27 199.95 grain vinyl



SIDE CURTAINS Cobra Grain Material

Roadster, SIDE CURTAINS, Now made from a quality reproduction of Cobra grain material, all fasteners which affix to curtains are included but not installed. Fasteners which affix to the body, top frame and windshield are not included. They are available as SIDE CURTAIN FASTENER sets or individual pieces. All Side Curtains have sewn in, plastic windows. They are sized and positioned like originals

1909-1913 SIDE CURTAINS: Side curtains sets for 1909-1913 open cars are not available due to variations in bodies, top iron positioning.



SC8CB27

Touring

SC1ACB14	Roadster		1914	304.95 set
SC1CB16	Roadster, with	steam bent b	ows and	oval sock-
	ets		1915-17	304.95 set
SC2CB22	Roadster, with	straight bows	and rec	tangle sock-
	ets		1917-22	298.95 set
SC3CB25	Roadster		1923-25	298.95 set
SC4CB27	Roadster		1926-27	298.95 set
TOURIN	G			
SC5CB14	Touring		1914	460.95 set
SC6CB16	Touring, with	steam bent b	ows and	oval sock-
	ets		1915-17	445.95 set
SC7CB22	Touring, with	straight bows	and rec	tangle sock-
	ets		1917-22	420.95 set
SC7CB25	Touring		1923-25	474.25 set

STORAGE POUCH for SIDE CURTAINS

1926-27

465.95 set

SC-SP-B	Black leatherette with brass hardware	1909-27	29.95	set
SC-SP-N	Black leatherette with nickel hardware	1909-27	29.95	set

SIDE CURTAIN FASTENER SETS

USC1315R	Side Curtain fastener set, roadster	1913-15	37.75	set
USC1315T	Side Curtain fastener set, touring	1913-15	25.75	set
USC1622R	Side Curtain fastener set, roadster	1916-22	20.95	set
USC1622T	Side Curtain fastener set, touring	1916-22	21.95	set
USC2325R	Side Curtain fastener set, roadster	1923-25	25.95	set
USC2325T	Side Curtain fastener set, touring	1923-25	25.95	set
USC2627R	Side Curtain fastener set, roadster	1926-27	46.50	set
USC2627T	Side Curtain fastener set, touring	1926-27	54.95	set

NOTE: Individual fasteners, see "SIDE CURTAIN FASTENERS" on page 165


TOP COVERING KITS, Closed cars Closed Cars and Truck Top Kits- 1914-27

CLOSED CAR ROOF KIT INFORMATION: These kits are made of long cobra grain top roof material as original, padding, tacks, muslin, hidem trim, sealant, and instructions. All kits are US made, and top show quality.


SAMPLE-T1	Sample card, touring, roadster and TT, top at	nd upholste	ry materia	al and
	closed car tops.	1914-27	FREE	each
RCK131	Closed car top roof covering kit, Coupe	1915-27	109.95	kit
RCK231	Top covering kit, Tudor and Fordor Sedan	1915-27	131.95	kit
RCK1TT27	TT Truck and Pickup top covering kit. Include	s long grain	n cobra to	p roof
	material, padding, tacks, muslin, hidem trim, sea	alant, and i	nstruction	s. All
	kits are US made, and top quality	1925-27	97.95	kit







SAMPLE-T1
Samples of the material used in our upholstery and top kits. 1914-27
FREE



UPHOLSTERY KITS - Closed Cars - 1917-27

CLOSED CARS, SHOW QUALITY: Coupe, Tudor, Center Door, Fordor

COUPE, TUDOR, CENTER DOOR, AND FORDOR UPHOLSTERY KITS. These kits are complete, and include everything necessary to re-upholster the vehicle. The kits include headlining, trim, seat upholstery, upper panels, door panels, cowl panels, and rear hip panels ready to install. Panel board backing is used throughout. The seat upholstery is padded and pleated, and includes cotton padding, hogrings, windlace, tacks, and door straps. It is ready to install on your springs. Complete instructions are included. Allow 3-6 weeks delivery time. All kits are US made, and top quality! (Carpet Kits Not Included - See "CARPETS for CLOSED CARS" on page 163)

IMPORTANT ORDERING NOTE: You must fill out the "Closed Car Upholstery Ordering Form" that is located at the end of this catalog before we complete your order. It gives us the exact locations of your top support bows.

COLORS AVAILABLE:

We offer only the four original colors for these closed car kits, however you can mix the colors among the years to match your preferences. Cars from 1914-25 generally used the brown wool with a thin white stripe. The 1926-27 cars were made with gray soft weave material that had either a thin white, green or red stripe.

To order a closed car upholstery kit, use the part number that corresponds to your car, and put the fabric color choice from Sample Card or the following list in the place of the ##### at the end of the part number.

Example: 1927 Coupe in UT4X2 gray with green thin stripe wool = UCC1B27-UT4X2

COLOR CHOICES:

part # color

UT4X1 GRAY soft weave with thin WHITE stripe

UT4X2 GRAY soft weave with thin GREEN stripe

UT4X3 GRAY soft weave with thin RED stripe

UT4X4 BROWN wool with thin WHITE stripe

NOTE: Specify the exact year and US or Canadian production when ordering. See "IDENTIFICATION CHART" on page 157, there are many mid year changes on T', so always confirm the year of your T before ordering.



Door Frame

SAMPLE-T1 Samples of the material used in our upholstery and top kits. 1914-27 **FREE**

GET A <u>FREE</u> SAMPLE CARD!

COUPE and TUDOR

** NOTE**: 1923-1925 COUPE AND TUDOR DOOR TYPES

1923-1925 Coupes & Tudors have two types of door frames. The most common is the wood frame type. Steel type doors contain no wood, and have holes in the frame to accept panel clips.

UCC518-#####	1917-18	Coupe	1029.95
UCC522-#####	1919-22	Coupe	1029.95
UCC1A25-#####-ST	1923-25	Coupe, steel frame door,	999.95
UCC1A25-####-WD	1923-25	Coupe, wood frame door	999.95
UCC1B27-#####	1926-27	Coupe	999.95
UCC2A25-####-ST	1923-25	Tudor, steel frame door	1140.95
UCC2A25-#####-WD	1923-25	Tudor, wood frame door	1530.95
UCC2B27-#####	1926-27	Tudor	1635.95

CENTER DOOR

UCC9CD22-##### 1917-21 Center door 1825 95

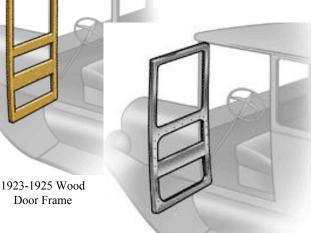
FORDOR

UCC4A25-##### 1923-25 Fordor 1695.95 UCC4B27-##### 1926-27 Fordor 1829.95

TT TRUCK - Closed Cab And C-Cab

TT Truck, Closed cab, seat upholstery kit. Available in black UCC627 vinyl material only. 1925-27 210.95 kit

UCC725 TT Open C-Cab, seat upholstery kit. Available in black vinyl 1924-27 245.95 material only.



1923-1925 Steel Door Frame

CARPETS for CLOSED CARS

All Model T Closed Cars originally used carpet sets instead of rubber mats. (Sorry, Right hand drive carpets are not available.). All floor carpets are bound, stitched and ready to install. Tudor and Fordor kits include front and rear carpets. Fastening hardware is not included but is listed below. The slots for the 3 pedals and emergency brake are cut out.

IMPORTANT CARPET NOTES CONCERNING PEDALS AND TRANSMISSIONS. All Model T's from 1909-1925 came from the factory with the same pedal spacing. For 1926 and 1927, the pedal spacing was changed so that the 3 pedals were no longer evenly spaced. SEE THE ILLUSTRATION BELOW. If your pedal spacing does not match these original factory positions, you must tell us so that the carpet can be manufactured for the correct year, but with non-original pedal spacing. If you have an aftermarket auxiliary transmission with a stick shift, the carpet will not have an opening in it. You will have to alter the carpet to fit.

Carpets are offered in either brown or gray to match your upholstery or Non-Authentic Nylon Fabric

WOOL FABRIC, Authentic original style, fasteners at bottom of page.

COUPE

FCC3B273

FCC1C22-BRN	Front carpet/Coupe/Brown wool	1915-22	189.95	kit
FCC1C22-GRAY	Front carpet/Coupe/Gray wool	1915-22	189.95	kit
FCC1A25-BRN	Front carpet/Coupe/Brown wool	1923-25	189.95	kit
FCC1A25-GRAY	Front carpet/Coupe/Gray wool	1923-25	189.95	kit
FCC1B27-BRN	Front carpet/Coupe/Brown wool	1926-27	189.95	kit
FCC1B27-GRAY	Front carpet/Coupe/Gray wool	1927-27	189.95	kit
TUDOR				
FCC2A25-BRN	Front and rear carpet kit/Tudor/Brown Wool	1923-25	354.95	kit
FCC2A25-GRAY	Front and rear carpet kit/Tudor/Gray Wool	1923-25	354.95	kit
FCC2B27-BRN	Front and rear carpet kit/Tudor/Brown Wool	1926-27	354.95	kit
FCC2B27-GRAY	Front and rear carpet kit/Tudor/Gray Wool	1926-27	354.95	kit
FORDOR				
FCC3A25-BRN	Front and rear carpet kit/Fordor/Brown Wool	1923-25	354.95	kit
FCC3A25-GRAY	Front and rear carpet kit/Fordor/Gray Wool	1923-25	354.95	kit
FCC3B27-BRN	Front and rear carpet kit/Fordor/Brown Wool	1926-27	354.95	kit
FCC3B27-GRAY	Front and rear carpet kit/Fordor/Gray Wool	1926-27	354.95	kit
CENTER DO	OR			
FCC4C22-BRN	Front and rear carpet kit/Center Door/ Brown Wool	1917-22	354.95	kit
FCC4C22-GRAY	Front and rear carpet kit/ Center Door/ Gray Wool	1917-22	354.95	kit

Non-Authentic Nylon Fabric, fasteners at bottom of page COUPE FRONT ONLY

000121	101(1 01(21			
FCC1C221	Front carpet/ Coupe/ gray	1915-22	91.95	kit
FCC1C223	Front carpet/ Coupe/ brown	1915-22	91.95	kit
FCC1A251	Front carpet/ Coupe/ gray	1923-25	91.95	kit
FCC1A253	Front carpet/ Coupe/ brown	1923-25	91.95	kit
FCC1B271	Front carpet/ Coupe/ gray	1926-27	91.95	kit
FCC1B273	Front carpet/ Coupe/ brown	1926-27	91.95	kit
TUDOR F	RONT AND REAR CARPET KIT			
FCC2A251	Front and rear carpet kit/ Tudor/ gray	1923-25	180.95	kit
FCC2A253	Front and rear carpet kit/ Tudor/ brown	1923-25	180.95	kit
FCC2B271	Front and rear carpet kit/ Tudor/ gray	1926-27	180.95	kit
FCC2B273	Front and rear carpet kit/ Tudor/ brown	1926-27	180.95	kit
FORDOR	FRONT AND REAR CARPET KIT			
FCC3A251	Front and rear carpet kit/ Fordor/ gray	1923-25	180.95	kit
FCC3A253	Front and rear carpet kit/ Fordor/ brown	1923-25	180.95	kit
FCC3B271	Front and rear carpet kit/ Fordor/ gray	1926-27	180.95	kit

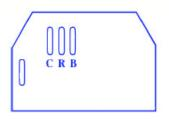
CARPET FASTENERS - 1915-27

Front and rear carpet kit/ Fordor/ brown

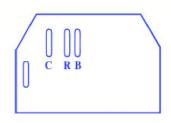
UF26 Carpet fastener, the carpet fastener is a 2 piece set (1 upper and 1 lower piece). 2 sets are required per carpet in you car. 1915-27 1.50 set







1915-1925 Factory Pedal Spacing



1926-1927 Factory Pedal Spacing



180.95

kit

1926-27







15.95 piece


18.95 piece

1909-27

1909-27



UMSP-2295





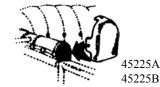


WELT-T



DOOR TRIM





















U-WASH

MATERIAL by the Yard

	ith the by the raid	TOP-M-F	TOP-M
TOP-M-F	Colonial "Ford grain" top material, 57"	wide, exact copy of original to	op material for
	open cars.	1909-27	7.95 foot
TOP-M	Top Material only, cobra long grain	vinyl, 64" wide, roof mater	rial for closed
	cars.	1909-27	6.95 foot
UMSP-2295	Madrid Black Vinyl Leatherette. The	material that is most commonly	y used for seats
	and interiors of open cars.	1913-27	19.95 yard

"HIDEUM" TACK WELTING

Foam pad only for closed car top, 60" x 72" x 1/4"

Foam pad only for closed car top, 60" x 96" x 1/4"

WELT	Hideum upholstery trim, black hide-a-tack welting.	1909-27	.40 foot
WELT-FO	Closed car "Fold Over" style welting. The welting w	vas used arour	d the tops
	of closed cars. Nail it down and fold it over the h	ead of the nai	ls. Original
	style.	1923-27	.95 foot
WELT-TB	Hideum welt end cap, Duplicate of original, Steel. Excellent	quality. This is	used to cov-
	er the ends of the tack hideum upholstery trim (Part# WEI	LT) 1909-27	4.25 each
WELT-TBS	SS Hideum welt end cap, Duplicate of original. Stainless Stee	el 1909-27	10.25 each
WELT-T	Welt tip (or molding tip)	1909-27	65 each

DOOR TRIM

4403U6

4403U8

D-TRIMOR Door upholstery trim, original 9/16" wide. Original size, old style beading gimp. 9/16" wide. For Touring and Roadster cars. This trim is used around the edge of the door panels. It is also used by the front and rear top bows where the fabric is 1909-27 joined. D-TRIM Door upholstery trim, (old style beading gimp) 5/8" 1909-27 .40 foot

INTERIOR TRIM SCREW SETS - Nickel plated

721	Roadster and Touring	1917-22	7.85	722	Coupe	1919-22	13.95
351	Roadster and Touring	1923-25	3.10	352	Coupe	1923-25	13.95
671	Roadster and Touring	1926-27	2.95	672	Coupe	1917-22	15.75
354	Fordor Sedan	1923-25	22.25	673	Tudor Sedan	1926-27	7.25
674	Fordor Sedan	1926-27	22.95	723	Center Door	1917-22	17.95

UPHOLSTERY END CAPS

45225A	Upholstery large end cap, for end of armrests on open cars	1917-22	2.25 each
45225B	Upholstery small end cap, for end of armrests on open cars	1922-25	12.95 each

UPHOLSTERY FASTENERS

• • • • • • • • • • • • • • • • • • • •				
U-NAIL1	Upholstery and body nail kit, 1/2" long, 1/4 lb. box.	1909-27	2.25	box
U-HR	Upholstery hog ring kit, (medium size) package of 50.	1909-27	2.95	box
U-HRP	Hog ring pliers / installation tool		25.95	each
U-TACK	Upholstery large head trim tack, 7/16" black flat head.		4.50	box
D-NAIL	Door panel ratchet nail and grommet, open cars, plain head.	Holds door an	d kick p	anels
	in place. Made of Plastic.	1926-27	1.05	each
B-NAIL1	Spiral tack nails for body molding, rain gutters, etc. Pkg of 1	00 1909-27	1.95	pkg

UPHOLSTERY BUTTONS

U-BUTTON Upholstery button, black prong type, open type.	1915-27	.75 each
U-WASH Washer for above button	1915-27	.35 each

SIDE CURTAIN FASTENERS

SIDE CURTAIN WINDSHIELD CLIPS

Side Curtain Brass Windshield Clip Set. These all brass clips clamp onto the windshield posts and fasten onto the curtains the same way as Murphy eyelets. Set includes 4 clip brackets and 4 backing plates for attaching to fabric. (2 per side). Duplicates of the



COMMON SENSE "MURPHY" FASTENER Brass Common Sense Fasteners

NOTE: Attach to the body and top bows. The side curtains then clip onto these. (Use single height with one layer of fabric, double height when attaching two layers.

	_	-		-	_			•		,		
MUR1	Murphy o	curtain fast	ener, dı	iplicate o	of origi	inal, so	lid b	rass,	single h	eight	11.95	each
MUR2	Murphy o	curtain fast	ener, dı	iplicate o	of origi	inal, so	olid b	rass,	double l	neight	12.50	each
MUR1-BS	Murphy 1	Fastener, th	in oval	base, sir	gle sta	ick, so	lid bı	ass			12.25	each
MUR2-BS	Murphy l	Fastener, th	in oval	base, do	uble st	ack, so	olid b	rass			12.25	each
MUR1-BC	Murphy l	Fastener, th	ick flat	oval bas	e, sing	le stac	k, so	lid br	ass		14.25	each
MUR2-BC	Murphy l	Fastener, th	ick flat	oval bas	e, dou	ble sta	ck, so	olid b	rass		14.50	each
MUR1-TB	Murphy	Fastener,	thick	curved	oval	base	for	top	bows,	single	stack,	solid
	brass										13.75	each
MUR2-TB	Murphy	Fastener,	thick	curved	oval	base	for	top	bows,	double	stack,	solid
	brass.										14.25	each

43002ABR Murphy curtain fastener, tab style to attach to fabric, single height, stamped brass, for use with #MUR-E eyelet.

43002AK Common Sense Fastener, thin stamped brass, single height. NOTE: These are similar to the original style Murphy Fasteners (Part# MUR1) however they are not made of heavy duty cast brass and do not have the "M" stamped into them. 1.75 each 43002BK Common Sense Fastener, thin stamped brass, double height 1.75 each

MUR-BPL Murphy Fastener Backing Plate, brass. Allow you to attach the Murphy fasteners on fab-

ric. For fabric to fabric mounted applications. MUR-BPLR Rivet for mounting the Murphy fastener to fabric (Use with part# MUR-BPL), brass, Sold as one pair for each fastener. .55 pair

43006MSB Mounting screws for Brass common sense fasteners (Murphy). BRASS, oval head sheet metal screws. Set of 10.





MUR1-BS





MUR2-BC





MUR1-TB





Brass Eyelet for Common Sense "Murphy" Fastener

Murphy fastener eyelet, duplicate of original, brass, for use with any brass common sense fasteners Has correct style curved surface. 1.50 each

Eyelet Installation Tool

43007T Punch for MUR-E and 43007AK. This tool is used for cutting holes in material when installing 43007AK, the curtain fastener eyelet and backing plate. Allows you to eas'ily install these pieces without damage. 4" long.

Nickel Plated Common Sense "Murphy" Fasteners

	•	
43006AK	Common sense fastener, nickel plated steel, single, bolt on style.	.75 each
43006BK	Common sense fastener, nickel plated steel, double, bolt on style.	1.20 each
43007AK	Curtain fastener eyelet and backing plate, nickel plated, For use with a	11 43006 curtain
	fasteners.	.45 each



43006CK	Curtain fastener, tab style, nickel plated, single.	.90	each
43006DK	Curtain fastener, tab style, nickel plated, double.	1.40	each
43006EK	Curtain fastener, wood screw style, nickel plated, single.	1.75	each
43006FK	Curtain fastener, wood screw style, nickel plated, double.	1.75	each
43006MS	Mounting screws for nickel common sense fasteners. Stainless steel, ova	head	sheet
	metal screws. Set of 10.	1.50	set

43006CK









LIFT-D

LIFT-WS







2.50 each



LIFT-A-DOT FASTENERS, 1916-1927

NOTE: Single fasteners are used for 1 layer of material. Double fasteners are used with two layers of fabric.

LIFT-WS	"Lift-a-dot" windshield post stud, nickel plated, fasteners that screw into	o winds	shield
	post where side curtains attach, set of 8, single material height	10.75	set
LIFT-WS-1	"Lift-a-dot" windshield post stud, nickel plated, sold each, single height	1.50	each
LIFT-D	"Lift-a-dot" windshield post stud, nickel plated, Double height	1.50	each
LIFT-S	"Lift-a-dot" fastener, Wood screw mount, nickel plated, single height	.85	each
LIFT-E	"Lift-a-dot" female fastener and clinch plate, nickel plated	.75	pair
LIFT-ETOOL	"Lift-a-dot" eye tool, punches hole and 4 slits for installing Lift-a-dot	eyes. (part#
	LIFT-E)	68.95	each
LIFT-TAB	"Lift-a-dot", fastener stud, nickel plated, single, tab style (clinch mount)	.90	each

SNAP FASTENERS 1926-27

SNAP-RT Side curtain snap tool (for use part# SNAP-R).

SNAP-M Side Curtain male snap fastener (cinch curtain stud). These fasteners attach to the side curtains. They fit 7/16" hole. (Use part# SNAP-MT tool to attach these fasteners to the side curtains.) SNAP-R Female receiver for snap fasteners, special hard to find female receiver for push button curtain fasteners, (2 located on panel between front and rear. Doors on each side have 3 located on inside of each rear top bow). SNAP-MT Side curtain snap tool, 2 piece. (for use male fastener which is not being reproduced at this time). 20.40 each

DURABLE DOT STUD FASTENERS - 1909-27

	age. 5.95 pkg
43003BK	"Durable" Dot fastener studs, nickel plated, on 5/8" long wood screw, 10 per pack-
	age. 9.95 pkg
43003CK	"Durable" Dot Trim fastener studs, nickel plated, on 10/32" X 3/8" machine screw, 10
	per package. 5.95 pkg
43004AK	"Durable" Dot Trim fastener female socket, nickel plated, 10 per package. (For use with
	43005AK) 6.25 pkg
43005AK	"Durable" Dot Trim fastener eyelets, nickel plated, 1/4" barrel, 10 per package. (For use
	with 43004AK). 2.95 pkg

43003AK "Durable" Dot Trim fastener studs, nickel plated, on 3/8" long wood screw, 10 per pack-

TOOLS FOR MOUNTING DURABLE STUDS


43004D Die Tool (bed) for installing the "Durable" female sockets (#43004AK) and eyelets (#43005AK). Steel. Allows you to install these pieces without damage. The eyelet sets in the die. Then the material and socket are placed over the die. The Punch tool (#43004P which is sold separately) is then used to swedge over the 39.95 each 43004P Punch Tool for installing the "Durable" female sockets (#43004AK) and eyelets (#43005AK). For use with Die tool (#43004D which is sold separately). 33.95 each Tool for installing Durable Dot trim fastener sockets (43004AK and 43005AK), in-43005T cludes punch and plastic die tool (bed) 6.95 each 166



SEAT SPRINGS

NOTE: The following are seat springs only. ("UPHOLSTERY KITS - Open Cars" on page 159 and "UPHOLSTERY KITS - Closed Cars - 1917-27" on page 162.)

THE 1909-12 BODIES VARY SO MUCH THAT WE REQUEST YOU SEND A PATTERN FROM YOUR CAR. 1909-13 CARS DID NOT USE BACKREST SPRINGS, THEY WERE ONLY COVERED PADDING.



MODEL T SEAT SPRINGS

-					
COUPE	1915-23		TOURING	Gand ROADSTER 1909-12	}
TS7000	Front cushion	170.00	TS7023	Front cushion 1909-1910	163.00
TS7001	Front backrest	121.00	TS7023-11	Front cushion 1911	163.00
			TS7023-12	Front cushion 1912	163.00
COUPE	1924-25		TS7024	Rear cushion 1909-1910	165.00
TS7002	Front cushion, drivers	62.00	TS7024-11	Rear cushion 1911	165.00
TS7003	Front cushion, passengers	62.00	TS7024-12	Rear cushion 1912	165.00
TS7001	Front backrest	121.00			
			TOURING	G and ROADSTER 1913	
COUPE	1926-27		TS7025	Front cushion	146.00
TS7005	Front cushion	178.00	TS7026	Rear cushion	167.00
TS7001	Front backrest	121.00	157020	Trour Custinon	107.00
15,001	Trong outliness	121.00	TOURING	G and ROADSTER 1914-16	(For cars
TUDOR	1923_25			th brass radiators)	(101 cars
TS7011	Front cushion, drivers	199.00	TS7027	Front cushion	144.00
TS7011	Front cushion, passengers	97.00	TS7027	Front backrest	83.50
TS7012A	Front backrest, drivers	71.25	TS7029	Rear cushion	162.00
	ngers side backrest is padded	/1.23	TS7029	Rear backrest	67.00
TS7013	Rear cushion	161.00	15/050	real backrest	07.00
TS7014	Rear backrest	144.00	TOURING	G and ROADSTER 1916-21	
15/014	Real backrest	144.00	TS7031	Front cushion	140.00
TUDOR	1026_27		TS7031	Front backrest	144.00
TS7015	Front cushion, drivers	77.00	TS7032	Rear cushion	162.00
TS7015	Front cushion, passengers	97.00	TS7034	Rear backrest	114.00
TS7017	Front backrest, drivers	55.00	15/054	Real backrest	114.00
	Front passengers side backrest is		TOURING	G and ROADSTER 1922-25	
TS7018	Rear cushion	162.00	TS7035	Front cushion	114.25
TS7019	Rear backrest	144.00	TS7036	Front backrest	76.75
15/01/	real backrest	111.00	TS7037	Rear cushion	148.00
CENTER	DOOR 1915-22		TS7038	Rear backrest	112.50
TS7007	Front cushion, drivers	112.00	15/050	Real backrest	112.30
TS7008	Front cushion, passengers	72.00	TOURING	G and ROADSTER 1926-27	•
TS7009	Rear cushion	202.00	TS7039	Front cushion	152.50
TS7010	Rear backrest	169.00	TS7040	Front backrest	85.00
157010	real backrest	107.00	TS7041	Rear cushion	122.25
CCART	RUCK 1924-27		TS7041	Rear backrest	106.00
TS7062	Front cushion, drivers	65.25	13/042	Real backlest	100.00
	Front cushion, passengers	65.25	FORDOR	1022 25	
TS7063					64.00
TS7064	Front backrest	130.50	TS7043	Front cushion, drivers	64.00
CI OCED	CARTRICK 1035 37		TS7044	Front cushion, passengers	64.00
	CAB TRUCK 1925-27	111.00	TS7045	Front backrest	103.00
TS7020	Front cushion, drivers	111.00	TS7013	Rear cushion Rear backrest	161.00
TS7021	Front cushion, passengers	111.00	TS7047	Rear backrest	121.00
TS7022	Front backrest	102.00	- EODDOD	1027 27	
	WOODEN T BO	ODIFS	FORDOR		102.00
			TS7048	Front cushion, drivers	103.00
	SPEEDSTER SEAT		TS7049	Front cushion, passengers	103.00
	so many variations in these bodi		TS7050 TS7051	Front backrest Rear cushion	103.00
	Please send us a template of what		TS7051 TS7052	Rear cusnion Rear backrest	161.00
make	them. Springs will be priced upo	on receipt of your patterns.	15/032	Real Dacklest	121.00

Used and NOS Parts Call for Availability



Technical Support 978-939-5500

DOOR and WINDOW PARTS

GARNISH MOLDING and DOOR TRIM

01111	
S151R	Door and body garnish molding, set of 6 sheetmetal caps that screw on the top
	of the doors and on the top of the panels between the door and firewall, Road-
	ster 1913 69.95 set
S151T	Door and body garnish molding, same as above but for Touring 1913 79.95 set
4532FD	Driver's side front window inside garnish molding. This frame goes on the top and both
	sides of the door window. For coupes and tudor sedans only. 1926-27 102.95 each
4532FP	Passenger's side front window inside garnish molding. This frame goes on the top and
	both sides of the door window. For coupes and tudor sedans only 26-27 102.95 each
4532RGM	Rear window inside garnish molding, coupe and tudor only, fiber-
	glass 1926-27 173.95 each
4532ROGN	A Passenger's side quarter window inside garnish molding, for 5 window coupe only,
`	fiberglass. 1926-27 173.95 each
4532LOGN	Drivers side quarter window inside garnish molding, for 5 window coupe only, fiber-
	glass. 1926-27 173.95 each
4532OP	Quarter window lower garnish molding. For inside Tudor Sedan rear windows that
	open. NOTE: This part will need to be trimmed to fit. 1926-27 149.95 pair
4532CLF	Clip for door molding, for front door edge, used to screw molding to door, closed cars. 2
	per car. 1926-27 17.50 each
4532CLR	Clip for door garnish molding, used to screw molding to rear door edge, closed cars. 2
	per car. 1926-27 18.50 each
4532	Metal garnish molding coupe/tudor, for bottom of window on door, this is the piece
	or metal with the slot for the door latch knob (part number 4532B is placed under
	it. 1926-27 155.95 pair
4532B	Door latch, anti-rattle rubber gasket. Molded rubber gasket that surrounds inside door
	opening lever on closed cars. Fits under garnish molding. 1 pair per car. (One pair for
	Tudor and Coupe, Two for Fordor Sedan.) 1926-27 2.95 pair
4532TR	Door bezels trim, open cars. Metal trim pieces for finishing door panel around striker,
	dovetail, and the door opener. Contains a set for 2 doors. 1915-27 12.75 set



5052BX Door female dovetail assembly, 4 hole type. 1924-27 10.75 each 5052BX-RB Rubber bumper for female dovetail assembly. For use with Part# 5052BX. There are 2 bumpers in each dovetail. 1924-27 1.90 each 5053BX Door male dovetail assembly, 4 hole type. 1924-27 2.75 each 5053MB Door dovetail mounting screw set, set of 4, For use with male dovetail bracket, Part# 5053BX (one set per each bracket) 1926-27 .65

HINGE PINS, SCREWS and WASHERS

	—,			
5205XE	Door Hinge Pin Set for 1 Door Original Style. Correct size open cars. Sold one pair for one door	ze and shape hin 1912-24	nge pin 1.70	ns for pair
5205X	Door hinge pins, open cars, pair. 3/16" long.	diameter by 1916-25		3/16" pair
5205BX	Door hinge pins, 7/32" diameter by 2-1/4" long, can be sh styles.	ortened to fit va 1926-27	arious .90	body pair
5297SCR	Screws for door hinge, Set of 8 for one door	1926-27	3.95	set
5297SS	Door hinge washer set. Stainless Steel, will not rust. Special	countersunk was	sher us	ed in
	mounting hinges. Set of 8 washers for one door (2 hinges)	. 1926-27	11.50	set
5297S	Door hinge washer set. Steel, Special countersunk washer us	sed in mounting	hinges	s. Set
	of 8 washers. Set of 8 for one door (2 hinges)	1926-27	1.60	set



4532RGM

S151T

S151R

4532FD 4532FP















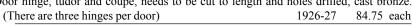
DOOR HINGES

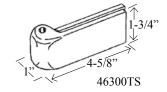
Rear door hinges, open car.

5297D

1912 139.95 pair

5297X	Door hinge, touring and roadster.	1914-25	74.95	each
5297FR	Front door hinges, open car. Set for left and right front doors.	1926-27	147.75	set
5297RR	Rear door hinges, open car. Set for left and right front doors.	1926-27	147.75	set
46300TS	Door hinge, tudor and coupe, needs to be cut to length and	holes drilled	l, cast br	onze.
	(m) 1 1: 1)	1006 00	04.55	






DOOR STRAPS Original Style Straps



3876LEN	Door strap, black leather with brass screws and washers.	1909-10	10.50 each
3876LSB	Door strap, open cars, black leather with brass screws and w	vashers. 1911-14	4.95 each
3876WS	Door strap, open cars, blackened cotton web (to be nailed	l under door pan	el, nails not
	included).	1915-22	7.50 each
162592S	Door strap, closed car, black rubber loop type, 6" long.	1909-27	4.35 each
162592	Door strap, closed car, black rubber loop type, 7" long.	1909-27	3.95 each






3976WS

Accessory Style Straps

3876LEB	Door strap, natural leather with brass hardware	1909-10	9.50 each
3876LNA	Door strap, open cars, natural leather with brass hardware	1909-27	10.50 each
3876LSN	Door strap, open cars, black leather with nickel hardware	1909-27	4.95 each



FOOTMAN LOOPS for Rubber Door Straps

42150BL Footman loop, black, as original, for rubber door straps or top straps. 1 7/8"

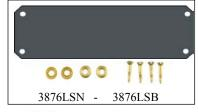
1909-27 3.35 pair

42150B Footman loop, chrome plated, for rubber door straps or top straps. Accessory color. 2

1/4" 1909-27 1.90 pair

42150BR Footman loop, solid brass, for rubber door straps or top straps. Accessory color. 2 1/8"

1909-27 3.50 pair















DOOR BUMPERS

45503	Door Bumper, Roadster and Touring Cars. Black rubber burn	nper. One is	used on	each
	door.	1926-27	8.25	each
6927AX	Bumper, 5/8"high, 15/16" W,1-3/8" long, slanted to		3.75	each
6927BX	Bumper, 5/8"high,15/16" wide,1-3/8" long, flat top	1926-27	3.75	each
6927CX	Bumper, 1/2"high,15/16" wide,1-3/16" long, flat top		3.50	each
80332	Bumper retainer for door		3.95	each
702610NS	Coupe and Tudor door bumper set, 10 piece set	1926-27	10.20	set



Used and NOS Parts Call for Availability



Technical Support 978-939-5500



DOOR LATCH, HANDLE and STRIKER PLATE

OPEN CARS

_					
5677AX	Door handle and latch set with striker plate, set of 2.	1909-10	665.00	set	
5678AX	Door handle and latch set with striker plate, set of 2	1911-12	525.00	set	
5678BX	Door handle and latch set with striker plate. Fits 1912 rear door	ors of touring	gs with i	nside	
	door handle, set of 2, mid to late 1912		395.95	set	1
5678RX	Door handle latch + striker set, Roadster, one set for the one do	or 1913	199.95	set	
5679X	Door handle latch + striker set, touring, passengers rear door	1914-16	155.95	each	
5680X	Door handle and latch set with striker plate, touring and roads	ster, fits pass	enger's	front	
	door or driver's rear door	1914-16	155.95	each	
5679AX	Door latch, open car, passenger's rear door	1917-25	37.95	each	1
5680AX	Door latch, open car, Passenger's front and driver's rear door	1917-25	37.95	each	
5681B	Striker plate only, open cars	1917-25	31.95	each	1
5679BX	Door latch, open car, driver's side front and rear doors	1926-27	37.95	each	1
5680BX	Door latch, open car, passenger's side front and right rear doors	s 1926-27	37.95	each	
5679-80RK	Door latch repair kit, coupe, tudor, TT closed cab.	includes all	the sp	orings	
	and rivets needed to repair both the drivers and pass	engers side	door	latch-	
	es	1926-27	17.95	each	

CLOSED CAR LATCHES

5679FX	Door Latch, Coupe and Tudor. Passenger's side	1926-27	108.95 eac	h
5680FX	Door Latch, Coupe and Tudor. Driver's side.	1926-27	108.95 eac	h
50060-1X	Door striker plate, inner reinforcing plate and mounting l	nardware, for co	upe and tude	or
	only.	1926-27	11.25 eac	h

DECORATIVE LEVER EXTENSIONS

5679EX	Door lever decorative extension, open cars	1915-27	9.25 each
3524AB	Lever extensions, decorative polished brass accessory. Ca spark and gas rods.	n be used on o 1919-27	
3524AN	Lever extensions, decorative, nickel plated accessory. Can spark and gas rods.		oor levers or 23.95 pair
3524AC	Accessory spark & gas lever extensions, chrome plated. Ca spark and gas rods.		loor levers or 23.95 pair

INSIDE DOOR KNOB

35710	Inside door knob, closed car.	1924-27	5.25 each
4532	Metal garnish molding coupe/tudor, for bottom of window	v on door, thi	s is the piece
	or metal with the slot for the door latch knob (part num	nber 4532B is	placed under
	it.	1926-27	155.95 pair
4532B	Door latch, anti-rattle rubber gasket. Molded rubber gaske	t that surround	ds inside door
	opening lever on closed cars. Fits under garnish molding.	1 pair per car.	(One pair for
	Tudor and Coupe Two for Fordor Sedan)	1926-27	2.95 nair

OUTSIDE HANDLE and DOOR LOCK

Door handle, outside, closed car.	1926-27	28.75 each
Outside door handle rubber pads.	1926-27	.95 pair
Mounting bolt set for above handle.	1926-27	1.10 set
Door handle, outside, TT closed cab, aluminum, not polished	1925-27	22.50 each
Door handle, inside, TT closed cab, cast iron, , not polished	1925-27	22.50 each
Door lock with key, closed cars. Half turn locking mechanism	1924-27	14.95 each
	Outside door handle rubber pads. Mounting bolt set for above handle. Door handle, outside, TT closed cab, aluminum, not polished Door handle, inside, TT closed cab, cast iron, , not polished	Outside door handle rubber pads. 1926-27 Mounting bolt set for above handle. 1926-27 Door handle, outside, TT closed cab, aluminum, not polished 1925-27 Door handle, inside, TT closed cab, cast iron, not polished 1925-27

WINDOW LIFT STRAPS

10423-GY Window lift strap, Grey, Raises and lowers the window on clo	Window lift strap, Grey, Raises and lowers the window on closed cars, made of authen-					
tic grey wool. For door and quarter windows	1921-22	62.95	pair			
10423-BN Window lift strap, Brown, Raises and lowers the window of	n closed car	, made o	f au-			
170 thentic brown wool. For door and quarter windows	1921-22	62.95	pair			















WINDOW SHADES and BRACKETS

A48300-12	Window Shade, Tan Cloth, 12-1/4".	1915-27	36.95	each
A48300-12GRY	Window Shade, Gray Cloth, 12-1/4".	1915-27	36.95	each
A48300-14	Window Shade, Tan Cloth, 14".	1915-27	36.95	each
A48300-14GRY	Window Shade, Gray Cloth, 14".	1915-27	36.95	each
A48300-20	Window Shade, Tan Cloth, 20".	1915-27	36.95	each
A48300-20GRY	Window Shade, Gray Cloth, 20".	1915-27	36.95	each
A48300-24	Window Shade, Tan Cloth, 24".	1915-27	36.95	each
A48300-24GRY	Window Shade, Gray Cloth, 24".	1915-27	36.95	each
A48300-26	Window Shade, Tan Cloth, 26".	1915-27	36.95	each
A48300-26GRY	Window Shade, Gray Cloth, 26".	1915-27	36.95	each
1040SB	Shade bracket set, chrome plated.	1915-27	13.25	pair







WINDOW RISER HANDLE

702780A	Window riser crank handle with set screw.	1915-27	7.25 each
48139A	Escutcheon plate, for window riser crank handle, spring loaded	1915-27	5.75 each

WINDOW RISER REGULATOR

5069B-KIT Window Lifter Rod Rebuilding Kit. For "Swing Lever and Notch" type lifters. Used in some Center Door sedans, Coupes, and Fordor Sedans. This set is for one window, contains one spring, two rod nuts and two rod washers. 1923-1925 13.25 each 1926-27 50400X Window regulator, right, coupe and tudor. 36.95 each Window regulator, left, coupe, and tudor. 1926-27 50401X 36.95 each 50401RK Window regulator repair kit, hardened gear with shaft and rivets 1926-27 15.95 50401SP Window regulator replacement spring. 1926-27 6.95 each 50401MS Regulator mounting screw and washer set for 2 doors. 1926-27 1.95 each 17200G Window riser gear set, used in 1925-1927 Coupes, Tudors and Fordors that have steel 69.95 each doors. This is a set of 4 gears for one door. Threaded Nut. Fits in the arm of the window regulator that is inside the door and rolls 17200BN the window up and down. Aluminum, (originally made of fragile pot metal). Fits Tudor and Fordor Sedans with wood frames doors. 5092 Window Lifter Counter Balance Spring. Replacing this spring makes the window go up much easier. It measures 5-7/8 inches hook to hook. For 1922-23 Center door Sedans, 1922-25 Coupes, 1924-25 Tudors, and 1923-24 Fordor Sedans. (1925 through 1927

CHANNEL and RUBBER

Fordors with modification.)

8020CH	Bottom metal channel for window glass.	1926-27	9.35	each	
8020	Door glass to metal channel rubber seal, long lasting, has enough for 2 windows.	rain seal lip. 1924-27		long, each	
9462X	Lower window stop bumper, this is the rubber bumper that lowered, mounts on ledge at bottom of door, coupe and s for all closed car windows that can be lowered	C	per win		
19008D	Upper door seal, steel strip with rubber insert. Wipes against is put up and down. Keeps the rain out of the door. Used or Fordors and 1924-27 Tudors. Needs to be cut to length.	_		23-27	-
8030	Rear window rubber.	1923-27	5.50	each	
8035	Quarter window rubber.	1926-27	10.50	pair	
8399CH	Glass channel strip, felt lined, for closed cars, 48 inches long.	1917-25	18.95	each	
8399CL	Clip for door glass channel. Clip for bottom and top of ea	ch glass felt	lined ch	annel	
	strip. (Part# 8399CH)	1917-25	.50	each	
8399DCH	1926-27 Tudor window channel kit, includes; felt channel,	clips, top wi	ndow ru	ıbber,	
	glue, and screws, for doors only.	1926-27	59.95	set	
8399T	Top window rubber, closed car.	1919-25	2.25	each	
8399TB	Top window rubber, closed car.	1926-27	2.75	each	
8399A	Window rubber and glass channel adhesive, black, 5 oz. tube.	1909-27	8.50	each	





7200G





5092



1922-27

8.50 each



















STEWART SWIVEL DRIVE MOUNTING SETS

These bracket sets are used to mount the swivel drive joint to the front axle.

4003S Stewart speedometer drive mounting set	1908-10	162.95	set
4003AS Stewart speedometer drive mounting set	1911-14	175.00	set
2740S Stewart speedometer drive mounting set, for use with a spindle	are that h	as the hole	e for
the L-Arm, part #SP-SA	1911-14	93.95	set
4003BS Stewart speedometer drive mounting set, mounts behind the fro	ont axle, cl	amps on s	spin-
dle arm. Uses shorter cable than part# 3986S	1914-25	175.00	set
1516S Stewart and Ford Special speedometer drive mounting set, m	ounts behi	nd front a	axle,
clamps on spindle arm. Uses shorter cable than part# 3986S	1915-25	159.95	set
3986S Stewart speedometer drive mounting set, mounts in front of a	xle for use	with a lo	nger
66 <u>"</u> cable	1920-23	145.00	set
11296S Stewart speedometer drive mounting set, mounts in front of ax	de, for use	with a lo	nger
66" cable	1923-27	133.00	set



SIEV	VARI, PARIS IOI WOUNTING SETS
SP-SAE	Speedo S-Arm bracket, (from L-arm to swivel), Also called a S-link. This bracket is the
	early style that has no ribs. 1905-10 62.75 each
SP-SA	Speedometer S-Arm bracket, (from L-arm to swivel) 1909-16 62.75 each
17269	Stewart Swivel Drive Mounting Bracket. This bracket allows you mount a speedom- eter drive assembly on cars that do not have the speedometer bracket hole in spindle arm. Mounts to the passenger side spindle arm and is what the swivel arm mounts to
	Threads for attaching swivel arm are 3/8-16. Cast Bronze 1911-14 49.95 each
SP-L	Stewart L-shaped bracket and nut, holds swivel on spindle 1911-14 14.95 each
SP-EN	Stewart Speedometer Model 160 spindle arm extension stud, Tapered end. The overall length is 3-3/16" (Included in #3986S set). 1920-23 24.35 each
SP-ENS	Stewart Speedometer spindle arm extension stud, straight, The overall length is 3". (In-
	cluded in #11296S set) 1923-27 39.95 each
SP-CB	Stewart speedometer clamp block, clamps brackets to clamp. 1908-27 35.95 each
SP-CBB	Bolt for Stewart speedometer clamp block #SP-CB. Special thick head bolt, exact reproduction. 1908-27 10.25 each
4003X	Stewart Speedometer Clamp bracket. This bracket mounts to the passenger side spindle arm and attaches to the clamp block and bar. Cast Bronze. This is the early straight upright style bracket. 1908-25 49.95 each
4007X	One piece clamp bracket and bar for mounting Stewart speedometer driver joints. 1920-23 85.00 each
4015S	Stewart speedometer clamp bar, short. 2-1/2" long. This part of the swivel drive join mounting set is the bar that extends from swivel arm, SP-SA to the clamp block, SP-CB. 1908-1910 5.95 each
4015L	Stewart speedometer clamp bar, long. 3-3/8" overall size. This part of the swivel drive joint mounting set is the bar that extends from swivel arm bracket, SP-SA to the
	clamp block, SP-CB. 1911-16 5.95 each
11295	Stewart speedometer clamp bracket and bar. This item clamps on one side to the swive

drive joint and the other side mounts onto the straight style extension nut SP-ENS.(It

is included in the speedometer drive mounting set #11296S. 1923-27









99.95 each

SPEEDOMETER BOOKS

RM6	Speedometers, 64 pages. Identifies speedometers and components used	from 1909-27.
	Also offers sections on repairing, restoring and installing speedometers	s. Prepared and
	edited by the Model T Ford Club of America	12.00 each

TAAS The Antique Automobile Speedometer, by Russ Furstnow. This book covers the history of the major manufacturers and early inventors. It includes specific information about speedometer assembly and components by year and manufacturer. It is 180 pages long with many photos, diagrams and copies of original sales brochures.

29.95 each

TAAS-DVD The Antique Automobile Speedometer, by Russ Furstnow. In DVD form. 21.95 each
STEW1 Stewart Warner, The World's Standard Speedometer, installation and care, 8 page pamphlet,3-1/4 X 6-1/4. 2.95 each

WHEEL SPACERS and SCREW SETS

SP-WSE	Wheel spacer and screw set, 8 piece set. 1/2" long brass spacers 1909-10	9.10	set
SP-WSE1	Wheel spacer and screw set, 8 piece set. 3/4" long brass spacers 1911-12	9.10	set
SP-WS	Wheel spacer and screw set, 6 piece set. 3/4"long brass spacers 1913-25	9.10	set

STEWART GEARS and BRACKETS

SPG1E	Speedometer Gear for Stewart #1	Swivel, 16 tooth 8 pitch, se	olid brass. Uses	s cotter pin to
	hold it onto swivel. Used from	1909 thru March 1911	1909-11	87 50 each

SPG1E1911 Speedometer Gear for Stewart #1 Swivel. 1911 style that is counter-bored and uses special lock nut and washer that holds the gear to the swivel. 16 tooth 8 pitch, made of solid brass.

1911 89.95 each

SPG1 Speedometer gear, 16 tooth, 8 pitch, for Stewart Warner swivels (mates with 60T, 8P wheel gear).

SPG-22 Speedometer #22, Stewart wheel gear (road gear), stamped solid brass, 60 tooth,8 Pitch, (brass original for 1909-12, but this gear can be used on later T's).

1909-12 99.95 each

SP1913GS Gear set for the Stewart swivel with a 2-1/2 to 1 right hand gear ratio. This set contains two pieces: the input shaft with spiral gear and the intermediate gear. The output shaft with bevel gear is not included as it receives little wear. 294.95 each

SPG490S Stewart Model 490 drive unit, bracket, and wheel gears, for wire wheels only.

1926-27 295.95 each

SPG490C Stewart Model 490 speedometer cable, 60", 3/4" male and 7/8" female threads. 1926-27 112.95 each

FORD SPECIAL GEARS and BRACKETS

NOTE: Ford used these in 1914-15. They were also supplied as an aftermarket accessory up to 1918. The Ford Special speedometers are driven with a direct drive instead of a swivel and are unique in that they run 2000 RPM at 60 mph. These parts are suitable for any "Ford Special" speedometer, regardless whether it is a Jones, Stewart, Johns-Manville, Sear Cross, Corbin, Standard Thermometer Co.

1516S Stewart and Ford Special speedometer drive mounting set, mounts behind front axle, clamps on spindle arm. Uses shorter cable than part# 3986S 1915-25 159.95 set


6227X Ford special speedometer mounting bracket, (pinion support with nut) holds the Ford special straight drive. It mounts in the hole in the spindle arm. 64.95 each

Ford special speedometer straight drive, mounts on part #6227X and speedometer cable attaches to this.

99.95 each

SPG-FS Ford Special swivel gear, 12 tooth, 8 pitch. Made of black delrin for long lasting life, (mates with 35T, 8P wheel gear). 26.75 each

6225X Ford special road gear (pinion gear) laser cut, 35 tooth, 8 pitch. This is the gear that screws to the wheel. Runs well with a good fiber gear Part# SPG-FS. Used on Model T hubs with inside shoulder that were originally used on 1914-17 T's 64.95 each

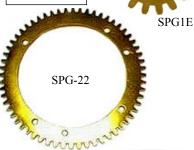














SP1913GS







AC SPEEDOMETER GEAR

17260AC AC Speedometer drive gear, cuped type 21 tooth, 8 pitch. 2-11/16" outside diameter. 34.95 each

SPEEDOMETER HEAD MOUNTING BRACKETS

SP-BRBK Brass bracket for mounting a brass original speedometer head to the firewall, solid brass. (Left brass in 1909-12 and painted black for 1913-1914) 1909-14 48.95 each



17260AC SP-BRBK

REPLACEMENT GLASS - SPEEDOMETER or CLOCK

SP-GL3B	Replacement glass, speedometer or clock, 3" beveled edge	23.95 each
SP-GL3F	Replacement glass, speedometer or clock, 3" flat edge	23.95 each
SP-GL4B	Replacement glass, speedometer or clock, 4" beveled edge	23.95 each



SP-GL3F

CABLE LUBE

SP-LUBE Cable lube, special graphite type, 1/2 ounce tube. 3.50 each



SPEEDOMETER CABLE KITS

Modern style replacement cable kits for original cable housings. Allows replacement of the problem-prone chain. Comes with plastic liner, cable with one end attached to cable and one end to be is crimped with electrical wire crimpers and instructions.

STEWART SPEEDOMETER CABLE KITS

CKIT4	Stewart 4 foot kit	52.50	CKIT6	Stewart 6 foot kit	59.25
CKIT5	Stewart 5 foot kit	56.95	CKIT7	Stewart 7 foot kit	62.50

JONES SPEEDOMETER CABLE KITS

CKITJ4	Jones 4 foot kit	52.50	CKITJ6	Jones 6 foot kit	59.25
CKITJ5	Jones 5 foot kit	56.95	CKITJ7	Jones 7 foot kit	62.50
SP-JT	Jones cable tip only	9.95			

FORD SPECIAL SPEEDOMETER CABLE KITS

CKITF4	Ford Special 4 foot kit	52.50	CKITF	Ford Special 6 foot kit	59.25
CKITF5	Ford Special 5 foot kit	56.95	CKITF	Ford Special 7 foot kit	62.50

FORD SPECIAL CABLE and HOUSING 1914-1917

6241X Speedometer cable housing and cable assembly, 54" long, just over 1/2" diameter, steel housing, brass ends, correct for all Ford Special speedometers 239.95 set

SPEEDOMETER CABLE SUPPORT STRAPS

SP-STRB	Cable support strap, blackened cotton web with steel hooks	on each end. C	ne end hooks
	to the speedometer cable and the other end hooks the front fender bracket. Ford Spe-		
	cial set-ups only	1914-15	35.95 each
SP-STR	Cable support strap, blackened leather, brass hardware	1909-16	11.95 each
SP-STRN	Cable support strap, natural color leather, brass hardware	1909-16	11.95 each

SPEEDOMETER CABLE HOUSING

CHS	Speedometer cable housing, with Stewart ends, brass, 5 feet long, inside diameter 3/4		
	20 tpi., fine thread. Does not include cable kit.	86.70	set
CHJ	Speedometer cable housing, with Jones ends, brass, 5 feet long, inside dia	meter 7/8	3" 18
	tpi., fine thread. Does not include cable kit.	86.70	set
CHF	Speedometer cable housing, with Ford Special ends, brass, 5 feet long,	inside di	ame-
	ter 7/8", 18 tpi., fine thread. Fits: John Mansfield, Sears Cross, Standa	rd Jones	, and
	Stewart. Does not include cable kit.	86.70	set
CH-FT	Speedometer cable housing ONLY, brass	15.65	foot



SP-STR

SP-STRN

SPEEDOMETER

CABLE

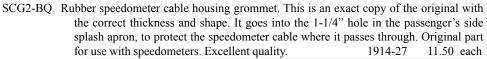
KITS





CABLE HOUSING GROMMETS

SCG1	Rubber speedometer cable housing grou	nmet, protects the brass housing wh	nere it passes
through the 1" hole in the passenger's side splash apron, first ac			1914, can be
	used on earlier cars.	1909-13	1.50 each



SCG2 Rubber speedometer cable housing grommet, goes into the 1-1/4" hole in the passenger's side splash apron, to protect the cable where it passes through. 1914-27 3.00 each

SCGJ-BQ Jones Speedometer Rubber Speedometer Grommet, brown, stamped JONES SPEED-OMETER N.Y. An exact copy of the original with the correct thickness and shape. It goes into the 1-1/4" hole in the passenger's side splash apron, to protect the speedometer cable where it passes through. Original for use with Jones speedometers. Excellent quality



CABLE HOUSING ENDS

SPST	Stewart drive cable end set. Cable ends for use with Stewart Speedometer drive, 2 piece		
	set. Can be used with original chain or modern cable.	44.00	set
17261S	Stewart, 3/4-20 fine thread cable nut, for speedometer head end of cable.	13.95	each
17261J	Jones, 7/8-28 fine thread, for speedometer head end of cable.	13.95	each
17261FS	Ford Special, 7/8-18 coarse thread,, for speedometer head end of cable.	13.95	each
17261DE	Drive end nut, attaches cable to the swivel mounted on the front end. 3/4-2	0 fine th	read,
	outside is hex shaped, fits all speedometer set ups	13.95	each



CC-SPEED Cotton Dust Cover for speedometer. Made of cotton backed flannel to help prevent tarnishing, scratching and protect your brass speedometer. 1909-27 10.25 each



17261FS

CC-SPEED

STEWART HEAD INSTALLATION KIT

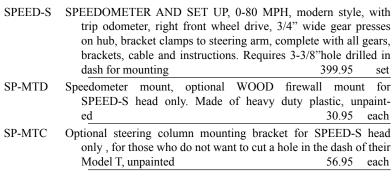
Modern Style Components, For Use With ORIGINAL Stewart Speedometer Heads.

SP-MOD-S Speedometer set-up. Modern non-original style speedometer set-up. Includes an adapter that allows you to use an original Stewart speedometer head, for use with most original Stewart heads. (Not original style cable but will work). The gear has 1,000 revolutions per mile. Installation instructions are included. NOTE: Does not include the speedometer head.

349.95 set



MODERN REPLACEMENT SPEEDOMETER





SP-MTC

Technical Support 978-939-5500



SP-MTD



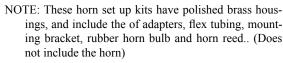
BRASS HORN

Brass Bulb Horn, Triple Twist, Driver's Side. This is an excellent reproduction of an original, All Brass Triple Twist bulb horn. Mounts on the Driver's side of the car. Has a 7 1/2 "x 5 1/2" bell mouth. 1909-12 599.95 each

BRASS HORN SET-UPS, Complete

HOW TO ASSEMBLE HORN KITS, Refer to pictures to identify part numbers.

- 1. Remove (unsolder) fitting on end of your
- 2. Solder #6432A1 to the end of your horn
- 3. Thread reed #6432R into small adapter #6432A1
- 4. Thread horn tubing over reed and onto #6432A1
- 5. At mounting bracket end of tubing thread #6432A2 onto bracket.
- 6. Slide horn bulb over #6432A2 adapter



6432HS2	Horn set up, 2 feet long	109.10	set
6432HS3	Horn set up, 3 feet long	114.25	set
6432HS4	Horn set up, 4 feet long	121.75	set
6432HS5	Horn set up, 5 feet long	128.65	set





BRASS HORN SET-UPS, EXACT REPRODUCTIONS

1913-1915 Complete Horn Set-Ups. Polished brass. These are Exact reproductions or the original parts. Includes 6410 or 6410B original style tubing, mounting bracket and adapters, 6420 original style reed and original style Rubes or Nonpareil horn bulb. The 1915 set also includes the original style right angle fitting (Does not include the horn.)

6432HSR	Complete Horn Set-Up polished brass. Exact reproductions of the 6432HR – RUBES horn bulb (Does not include the horn.)		rts. Includes 219.95 kit
6432HSN	Complete Horn Set-Up polished brass. Exact reproductions of the 6432HN – NONPAREIL horn bulb (Does not include the horn.)		rts. Includes 219.95 kit
6432HSBR	Complete Horn Set-Up polished brass. Exact reproductions of the 6432HN – RUBES horn bulb (Does not include the horn.)	original par 1915	rts. Includes 279.95 kit
6432HSBN	Complete Horn Set-Up polished brass. Exact reproductions of the 6432HN – NONPAREIL horn bulb (Does not include the horn.)	original par 1915	rts. Includes 279.95 kit



HORN RUBBER BULBS

6432HR Horn bulb, RUBES. SHOW QUALITY! This 3-1/2" diameter bulb is the exact size and shape as the originals that were supplied to Ford. Also has the correct stamping - "Rubes #11". Includes the brass ferrule and brass threaded sleeve. 78.95 each 6432HN Horn bulb, NONPAREIL. SHOW QUALITY! This 3-1/2" diameter bulb

is the exact size and shape as the originals that were supplied to Ford. Also has the correct stamping - "NONPAREIL". #11. Includes the brass ferrule and brass threaded sleeve. 78.95 each 6432RBL Horn bulb, black rubber with brass ferrule, 4 inch diameter 23.95 each 6432RBS Horn bulb, black rubber with brass ferrule, 3 inch diameter 17.50



each

HORN FLEX TUBBING

6432FT	Horn flex tubing only, brass, 1/2" inside diameter, per foot (r	io ends i	nclud-
	_ ed).	15.65	foot
6410	Horn Flex Tubing assembly. Original style horn tubing asser	mbly wit	h cor-
	rect bracket and threaded adapters installed 1913-14	69.95	each
6410B	Horn Flex Tubing assembly. Original style horn tubing asser	mbly wit	h cor-
	rect bracket and threaded adapters installed 1915	92.50	each
6420	Reed assembly, includes the reed and holder. Threads into t	he brack	et end
	of 6410 and 6410B original style tubing only. 1913-15	59.95	each









ADAPTERS and BRACKETS

6432RA

6432A1	Adapter 1, brass threaded adapter, holds reed and attaches	s flex tub	ing to
	horn	7.50	each
6432A2	Adapter 2, brass threaded adapter, mounts to the mounting		· .
	#6432MB, and the horn bulb slides over it	12.95	each
6432RA	Right Angle fitting for horn flex tubing. Required for brass mounted under the hood on the firewall. One side of the		
	attaches to the brass horn and other to brass adapter or	the end	of the
	flex tubing. Original size ang thread. 1915	49.95	each
6432MB	Horn mounting bracket, brass, attaches to flex tubing	16.75	each
6432R	Horn reed for bulb	14.95	each

HORN SCREENS

6432SCR	Brass screen only 6" X 12", for horn and carburetor screens		each
6432SCRS	Brass screen only 3" X 6", for horn and carburetor screens		each
6432SCREW	Horn screen rim mounting screws, Solid Brass. These screws have a 6/32'		
	thread which is slightly larger than the originals. To use, either tap		
	your original ferrules to 6/32" or install the supplied fer	rrules in	place
	of the originals.	7.25	pair

EXHAUST WHISTLES

AER-W	Exhaust Whistle, solid brass, This is a single pipe whistle with a beautiful clean tone,
	which is adjustable to suit the individuals' own taste. Threaded for 1 inch adapter
	Part# AER-RA. Length is 12". 199.95 each

AER-C Exhaust Whistle, unpolished copper, four individually tuned pipes give out the clear and distinguished sound of a BY-Gone train whistle. Excellent for tours and parades. Threaded for 1 inch adapter Part# AER-RA. 222.95 each

AER-V Exhaust whistle control valve, CUT-OUT. Splices to your exhaust pipe. The 1" threaded outlet, allows easy installation of an exhaust whistle, or it can be used by itself as a cut-out. Great for parades. Instructions included. Requires exhaust pipe to be cut to install. (Use with 1" adapter, Part# AER-RA) 79.95 each

AER-DBL Double control valve Aermore cut out, has threaded hole to attach exhaust whistle and a second hole to use as an exhaust cut-out for the loud, powerful sound of open exhaust.

105.95 each

AER-PED Locking foot pedal set for Exhaust Whistle or Cut-Out, Black, gives easy foot operation of exhaust control valve, part #AER-V. 29.95 each

AER-CABLE Cable kit for locking foot pedals. This cable extends from the foot pedal to any style exhaust horn or whistle. 6" long. 6.75 each

AER-RA Whistle right angle adapter, Needed to mount the exhaust whistle to the whistle valve, (Cut-Out) PART# AER-V, goes between the exhaust valve and the whistle so the whistle will point to the rear.

14.95 each

WOLF WHISTLE


A-WOLF Wolf whistle, imitates the "Sexy" whistle. Attaches to any vacuum source on any engine. All metal. Complete with mounting instructions and hardware. Nice nostalgia packaging. 1909-27 44.95 set













ELECTRIC HORNS, All New Construction

6432DN	Model T Battery Horn, All external metal parts are 100% interchangeable with origi-		
	nal. Every radius, bend, and metal gauge is exact pe	r factory specs.	Rugged black
	gloss powder coat finish. Uses a stainless steel di	aphragm to pro	event pin hole
	rusting. Electronic motor eliminates troublesome p	oint contacts v	while retaining
	authentic sound. Works excellently. For use on 6 v	olt negative gr	ound systems.
	Bracket included - Ready to bolt on.	1922-25	239.95 each
6432DN-12	Model T Battery Horn, 12 volt, Same as above horn.	1922-25	239.95 each
6432DXN	Model T Battery Horn, 6 volt, Same as above horns, w	ith a 1926-27 l	oracket. Ready
	to bolt on.	1926-27	239.95 each
6432DXN-12	Model T Battery Horn, 12 volt, Same as above horns, v	vith a 1926-27 l	bracket. Ready
	to bolt on.	1926-27	239.95 each

REBUILT ELECTRIC HORNS

6432EX	MAGNETO HORN, rebuilt motor, show quality, painted and ready to bolt onto For use on cars with no starter and generator (does not include bracket) MU				
	HAVE EXCHANGE FIRST TO REBUILD.	1917-27	155.95 each		
6432DX	BATTERY HORN, rebuilt motor, show quality, painted car. (Does not include bracket). MUST HAVE EXCH	HANGE FI	RST TO RE-		
	BUILD.	1923-27	239.95 each		
HORN-R	REBUILDING SERVICE is available for other magneto horn for price quote.	and battery	y horns. Send		

BATTERY HORN PARTS

6432COV	Horn motor cover, steel.	1919-25	38.50 each
6432COVB	Horn motor cover steel, gloss black powder coated	1926-27	19.95 each
6432DIA	Diaphragm for battery horn, steel. Often rusted out item	1919-27	17.95 each

HORN BRACKETS

6437E	Mag horn mounting bracket. Mounts to steering column bolt and fire-
	wall 1915-23 15.95 each
6437	Electric horn bracket, for magneto and battery horns. Attaches to head bolt and water
	inlet bolt on engine. 1919-25 15.95 each
6437BQ	Electric horn bracket. Best Quality. Made from the original specifications. Does not re-
	quire any adjustment to fit properly. Made of Heavy 1/8" formed steel. Mounts to the
	two water inlet bolts. 1926-27 28.40 each
6437B	Electric horn bracket, magneto and battery. May need to be adjusted to fit. Mounts to the
	two water inlet bolts. 1926-27 12.50 each

HORN WIRE and BUTTONS

5042H	Horn wire set, black wire for terminal block to horn button horn	, and from h 1915-27	orn button to 7.95 each
8651SW	Horn button and twist headlight switch, complete less housi	_	*
	NAL switches only. (You will have to use your own original	al metal hous	ing). Used on
	T's that have the horn button/light switch combination on the	ne steering co	olumn and use
	a magneto horn.	1918-22	99.95 each
8651	Horn & Light Switch Button only, Used on T's that had the	e horn button	n/light switch
	combination on the steering column	1918-22	29.95 each
8028X	Electric horn button with bracket, mounts on steering colu	mn. For use	with battery
	horns on cars with starters and generators.	1918-27	34.95 each
6983A	Black button only for horn button	1915-17	13.95 each
6983B	Black button only for horn button	1922-25	13.95 each
6983C	Black button only for horn button	1926-27	13.95 each
A-BUT	Horn button, mounts on any flat surface with 2 screws. Similar	r to style use	ed for horn on
170	1915-16 Model T's, but can be used on any year car.	1909-27	3.95 each
1/8			



6983A

A-BUT

Gift Certificate

Lang's Old Car Parts offers gift certificates to celebrate those special occasions in your Model T'ers lives. It's convenient, delivers the perfect gift and above all a useful gift to keep the Model T running.



- Available in any denomination
- Always a Perfect Gift whatever the occasion
- Never Expires, Never a Fee

Recipients can choose from thousands of great products

FREE delivery by Email or Mail (Expedited shipping is available for added fee.)

Gift Certificate Purchasing:

You can purchase any amount via phone, online, mail or fax. We always include a copy of our latest Model T catalog. Gift certificates ship via U.S. mail and can take up to 3 or 10 business days depending on the destination. Express shipping options are also available- just give us a call at 800-872-7871 or 978-939-5500 for assistance.



Gift Certificate Redeeming:

Here are the options for redeeming a gift certificate:

- Phone: Call and provide us with the number located on the top right of the gift certificate.
- Website: During checkout enter gift certificate number in the gift card ID box at www.modeltford.com
- Mail: Mail back the gift certificate with an order to Lang's at 74 Maple Street, Baldwinville, MA 01436
- In Person: Use the certificate at our store, a flea market or Model T

As always, we thank you for your business and interest in the Model T World!!



Mickey M



MIRRORS

SIDE MOUNT MIRRORS

7853BRDX Deluxe high quality outside mirror for open cars. Clamps onto the 1" round windshield frame tubing. Arm adjusts in and out from 7" to 9". Beveled mirror head is 5" X 7". Polished Brass 1909-27 172.50 each

7853NDX Deluxe high quality outside mirror for open cars, Clamps onto the 1" round windshield frame tubing. Arm adjusts in and out from 7" to 9". Beveled mirror head is 5" X 7". Nickel plated 1909-27 154.95 each

7853B Round rear view mirror, solid brass, for open cars, mounts on side of windshield post or frame, 5" diameter. 44.95 each

Round rear view mirror, chrome plated brass, for open cars, mounts on side of wind-7853C shield post or frame., 5" diameter. 39.95 each

Closed car hinge pin mirror, chrome plated arm and polished stainless steel head, 1-3/4 7854H inch hinge, fits right or left, 4" diameter mirror. Inside of mounting bracket must be ground to fit over hinge. 1922-27 45.50 each

Replacement mirror head for #7854H, polished stainless steel, 4" diame-7854HM 1922-27 21.50 each

7853TEL Telescoping rear view mirror, black, Clamps to the side of the windshield. 5" diameter mirror. Telescopes from 11" X 13' from base to end of mirror. 1909-27 65.50 each

Depot Hack black mirror, screws onto edge of wooden windshield. 5" diameter mir-7855DP 26.95 each







WINDWING MIRRORS

7700WWB	Windwing mirror, brass. 3-1/2" diameter.	31.95 each
7700WWC	Windwing mirror, polished stainless steel. 3-1/2" diameter.	24.95 each

WINDWING BRACKETS

7700ABRKT Wind Wing Brackets. These wind wing brackets are for open cars and trucks. They clamp to the sides of the windshield frame on 1909-1922 cars and can be modified to fit the 1923-1927 open cars by filing down the inside of the clamps so they will clamp onto to the windshield posts (stanchions). Brackets are unpolished cast brass, acorn nuts are brass, the "C" shaped part of the bracket is unpolished steel. Overall height of 13" NOTE: Does not include glass.

1909-27 340.00 pair

7700BBRKT Windwing brackets, Brass. These solid brass brackets attach to the side of the windshield on 1926-27 Touring cars, roadsters and roadster pickups. They are a duplicate of an original style of accessory made during the Model T era. Ready to be painted black just like the originals. Included are two pairs of brackets, a template for cutting the glass, and glass pads.

1926-27 399.95 set

7700WWB 7700WWC



7700ABRKT

WIND WINGS, LEATHERETTE

7831WW

Wind Wings, leatherette. Open car wind wings leatherette. These small leatherette triangles help block the wind coming in on the occupants of the car. They mount to side curtain fasteners on the windshield post and the top of door. They are easy to put on and take off.

1915-22
19.95 pair



7700BBRKT





INSIDE WINDSHIELD MIRRORS

7853X	Open car rear view mirror, powder coated black, bolts on inside shield, copy of original Ford accessory. You will need to demount this.		
7854B	Rear view mirror, solid brass, open cars, clamps on inside top o eled mirror, 2-7/8" X 6"	f windshield	d frame. Bev- 25.95 each
7854C	Rear view mirror, polished stainless steel, open cars, clamps on frame. Beveled mirror, 2-7/8" X 6"	inside top o	of windshield 27.95 each
7854BL	Rear view mirror, to be painted black, clamps on the inside shield, no need to drill holes. Model A style accessory T		
7855	Rear view mirror, steel, inside closed cars 2-3/4" X 5"	1915-27	20.25 each

REPLACEMENT MIRRORS

7856	Mirror only, approximately 2-7/8" X 6"	1909-27	8.70 each
7856B	Mirror only, approximately 2-1/2" X 4-1/2"	1909-27	6.95 each

MIRROR with CLOCK

7854CG Mirror with clock, glass Mirror is 2-1/2" x 6-1/2" and has beveled edges. Clock is battery operated quartz. Clock is guaranteed for 2 years. Does not include mounting bracket, but can be used with any of the inside windshield mirror brackets we sell or one that will accommodate this size mirror 1909-27 48.50 each





7854CG

180

Order Phone 9-5:30 EST 800-T-PARTS-1 (800-872-7871)



Order Online www.modeltford.com

SPEED EQUIPMENT

Speedster Brass Electric Headlight.

All new reproduction, polished brass speedster headlight. Sold each. Features include:

- Designed after the E&J lamp design
- Fitted with a high output halogen hi low beam light
- Lights are sold as polished brass -but may be clear coated for less frequent polishing, chromed or painted black (see photo)
- Handcrafted in the United States
- Mounting headlight fork shown is not included. It is part standard Model T mounting brackets # 3663-64 or 3663-64BR.
- Can be used on 12 volt or 6 volt systems by changing the bulb.

NOTE: These lights is made to order. Please call our Customer Service Line for the current lead time.

T-SPHL Speedster Polished Brass Electric Headlight, Sold each.

865.00 pair

SPEEDSTER GAS TANKS, STEEL

2900FSR Speedster gas tank, round, unpolished brass filler neck, cap, and threaded outlet shipped assembled, approximately 10 1/2 diameter, 10 gallon. 1909-27 229.95 each

Speedster gas tank, oval, unpolished solid brass filler neck, cap, and out-2900FSO Accessory, NOTE: shipped unassembled the individual storer can decide where best to place the filler neck and outlet. American made, All tanks are excellent quality reproductions. (For use with mounting blocks #NO813 and straps #NO827) 1909-27 440.00 each

NO.813 Gas tank mounting blocks, For use with #2900FSO 70.00 NO.827 Gas tank support straps, For use with #2900FSO 75.00 pair

2900ST19 Speedster Steel Gas Tank, 19 Gallon, All new reproduction, 20 gauge, galvanized steel gas tank with bead strengthening ribs. Chrome plated low fin gas cap. Length is 28", Diameter is 14". .125 steel mounting straps. Recessed filler neck fits Model T size hifin, low fin or accessory wing caps. Mounting bracket feet are 21-3/4" apart, centerto-center. Special order, call on lead time. 1909-27 599.00 each

> Speedster Steel Gas Tank, 9 Gallon. All new reproduction, 20 gauge, galvanized steel gas tank with bead strengthening ribs. Chrome plated low fin gas cap. Length is 28", Diameter is 9-3/4". .125 steel mounting straps. Recessed filler neck fits Model T size hi-fin, low fin or accessory wing caps. Mounting bracket feet are 21-3/4" apart, center-to-center. Special order, call on lead time. 1909-27 499.00 each

SPEEDSTER GAS TANKS, BRASS

2900BR19 Brass Speedster Gas Tank, 19 Gallon. All new reproduction, polished brass gas tank with bead strengthening ribs. Polished brass low fin gas cap. Length is 28", Diameter is 14". .125 Polished brass mounting straps. Recessed filler neck fits Model T size hi-fin, low fin or accessory wing caps. Mounting bracket feet are 21-3/4" apart, center-to-center. Special order, call on lead time.

Brass Speedster Gas Tank, 9 Gallon. All new reproduction, polished brass gas tank with 2900BR9 bead strengthening ribs. Polished brass low fin gas cap. Length is 28", Diameter is 9-3/4". .125 Polished brass mounting straps. Recessed filler neck fits Model T size hi-fin, low fin or accessory wing caps. Mounting bracket feet are 21-3/4" apart, center-to-center. Special order, call on lead time. 1909-27 call on price

SPEEDSTER WINDSHIELDS

Brass monocle windshield, 15", with mounting brackets, mounts onto steering column, polished brass, no 1909-27 299.95 each glass.


Aluminum monocle windshield, 15", with mounting brackets, mounts onto steering column, polished brass, no 1909-27

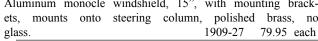
Speedster bronze windshield frame, 3 piece, unpolished bronze. 33-1/2" wide x 17" high. Bottom is curved to fit a cowl. This is a rough castings. 475.00 each



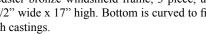


2900ST9





WS-SPBR



SPRING, REVERSE EYE

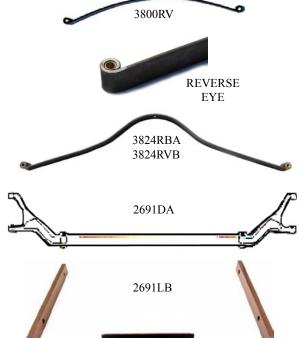
3800RV Reverse eye front main leaf spring for a speedster. Original accessory, designed to lower the front end on a speedster. 1909-27 126.25

3824RVA Reverse eye rear main leaf, this is the bottom leaf only that is designed to lower the rear end on a speedster. Original accessory, Replaces just the bottom leaf of a stock spring.

1909-25 129.95

3824RVB Reverse eye rear main leaf, this is the bottom leaf only that is designed to lower the rear end on a speedster. Original accessory, Replaces just the bottom leaf of a stock spring.

1926-27 129.95



T-SPST

DROPPED FRONT AXLE

Dropped front axle. Standard Ford axle that has been modified from the ends to the perch holes. Improves the look of speedsters by lowering the front end 2-1/2". A rebuildable exchange core required or a \$85.00 refundable core charge will be added. Core must have very good holes and surface where spindle attaches. Core charge will be refunded for cores received within 90 days. (We will pay 10.00 for extra good cores.) 1911-27 285.00

2691LB Front End Lowering Bracket. Lowers the front end by 4 inches with this simple to install bracket like they did back in the day of the T. Bolts onto to frame. 1909-25 260.00

STEP for SPEEDSTER

T-SPST Step for speedster body. Copy of original accessory from the Faultless Body Corp. For use with cycle fenders and any vehicle with no running boards. 58.95 each

HOOD COVER - SPEEDSTER STYLE

Gives a sporty look to some speedsters. Use with the Hold Down Straps listed in Hood section.

N141-17-23 Hood, 1 piece top panel only, for speedsters. Made of steel. 1917-23 219.95 each N141-23-25 Hood, 1 piece top panel only, for speedsters. Made of steel. 1923-25 219.95 each

N141-26-27 Hood, 1 piece top panel only, for speedsters. Made of steel. 1926-27 219.95 each

LEATHER HOOD COVER STRAPS for SPEEDSTERS

These Leather Hood Straps are reproductions of the accessory style speedster hood straps that wrap over the top of the hood. All sets include stainless steel scissor springs that clip to the hood shelf. These allow you to use your hood with or without the hood side panels. The straps are available in Black or Natural Tan colors. The hardware is available in either in brass or nickel.

4052STRB Leather Hood straps, black leather with brass hardware. 1909-27 139.95 set

4052STRN Leather Hood straps, natural color leather with brass hardware. 1909-27 139.95 set

4052STBN Leather Hood straps, black leather with nickel hardware. 1909-27 139.95 set

4052STNN Leather Hood straps, natural color leather with nickel hardware. 1909-27 139.95 set

4052SSPR Stainless steel scissor springs clip only for hood strap, For use with accessory style speedster hood straps that wrap over the top of the hood.

1909-27 28.50 each



4052SSPR



4052STRB 4052STBN

4052STRN 4052STNN

N141-23-25

N141-26-27

Order Phone 9-5:30 EST 800-T-PARTS-1 (800-872-7871)



Order Online www.modeltford.com

182

ENGINE COMPONENTS

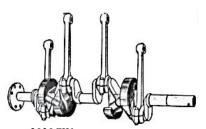
3047BB

3001HCH

3030CW Crankshaft Counter Weights, bolts on to stock diamond web shaft only. Mount between number 1 and 2 rod and between number 3 and 4 rods. Used to help engine run smoother. Crank and counter weights then must be balanced for proper use. This is a copy of an original accessory that was very popular in it's day. 1909-27 149.50

Model A Crank adapter, mounts on rear of block when an "A" crank is used. Has surface VWL-1 for hogshead. Adaptor has flange for mounting 40 HP VW oil pump which is driven from rear of cam. Extensive modifications to engine and oil pan are required to install a Model A crankshaft to the T block. 1909-27 28.50 each

> Large timing spiral gear for camshaft, Bronze which runs quieter than the aluminum gear, excellent for all engines, a must for engines with overhead valves. 1909-27 149.95 each





3001W

HIGH COMPRESSION HEADS

NOTE: The following heads all use standard head gaskets

3001HP-14 High Compression Aluminum Head, 8-1. Modeled after the proven old Sherman Head style combustion chamber which had a compression ratio of 8 to 1. This is a "High" style head for use with 1918-1927 T's. U.S.A.

- Increases your horsepower, more power to go up hills.
- Casting is made from 356 Aluminum and specially heat-treated.
- Holds approximately one quart of extra water for cooling.
- Requires no modifications to your engine, just remove your old head and bolt this on. Uses standard head gasket.
- This head is built to be used with standard pistons, The high dome pistons cannot be used.
- Uses 14mm Spark plugs for a better heat range for the higher compression.
- Outside is similar to the original Model T heads, Has no Ford Script like 1926-1927 heads. Only weights 12-1/2 pounds

3001HP-14 High Compression Head 8-1 1918-27 400.00 each

High Compression Aluminum Head, High Style. Head has complete original appearance when installed. "Z" style combustion chamber. 6 to 1 compression ratio, extra water capacity, adds approximately 7 HP, use only with stock pistons and stock T spark plugs. This head cannot be used with high compression pistons. No modifications to your engine are required. Uses standard Model T head gasket. 1918-27 375.95 each

3001H-14 Aluminum high compression head, same as above high style head, but for use with 14mm modern style spark plugs. 1918-27 375.95

Bolt & washer set: for installation of any high style aluminum head. Part# 3001MBH 3001HCH and 3001H-14. 1909-27 17.50


Bolt & washer set: for installation of any LOW style aluminum head, The 3001MBL low style head is no longer available. 1909-27 15.95

3001W Special washers only for use with original head bolts on above high com-1909-27 pression heads. 5.60

Aluminum Head Saver. This is recommended to be installed in cool-3001AHS ant system, this sacrificial anode will dissolve instead of your aluminum head. 1909-27 8.50 each

3001HP-14

3047BB





3002OH8C

OVERHEAD ENGINE GASKETS

165.00 each 3001AHS 3002OH4 Overhead head gasket, fits Rajo 4 valve head. 3002OH8C Overhead head gasket, fits Rajo, Frontenac, and any 8 valve overhead setup, copper clad. 59.95

Used and NOS Parts Call for Availability



Technical Support 978-939-5500

183



ENGINE PISTONS for use with a Model A Crank

STANDARD TOP Aluminum Pistons, for use with Model A rods

Pistons, for use with Model A rods, Special pistons manufactured to accept a Model A connecting rod. It is used when installing a Model A crank in a Model T block. Can be used with any year engine.

3021SPA.STD	Pistons for use with Model A rods. Standard.	246.00	set
3021SPA.020	Pistons for use with Model A rods .020 oversize.	246.00	set
3021SPA.030	Pistons for use with Model A rods .030 oversize.	246.00	set
3021SPA.040	Pistons for use with Model A rods .040 oversize.	246.00	set
3021SPA.060	Pistons for use with Model A rods .060 oversize.	246.00	set
3021SPA.080	Pistons for use with Model A rods .080 oversize.	246.00	set

HIGH COMPRESSION Domed Top Aluminum Pistons, for use with Model A rods

High compression aluminum pistons for Model A connecting rods, complete with wrist pins. These pistons will increase the power and pickup of any Model T engine. The lighter weight not only increases power, it will also save wear and tear on your engine. Available in standard, .020, .030, .040, .060, and .080 oversize. These pistons can not be used with accessory high compression aluminum heads

3021SPAHC.STD	High compression Pistons for Model A rods. Standard.	279.95	set
3021SPAHC.020	High compression Pistons for Model A rods .020 oversize	279.95	set
3021SPAHC.030	High compression Pistons for Model A rods .030 oversize	279.95	set
3021SPAHC.040	High compression Pistons for Model A rods .040 oversize.	279.95	set
3021SPAHC.060	High compression Pistons for Model A rods .060 oversize.	279.95	set
3021SPAHC.080	High compression Pistons for Model A rods .080 oversize.	279.95	set

Piston Rings, for use only with the above 2 styles of pistons for Model A Rods

3023SPA.STD	Rings for 3023SPA.STD pistons, Standard.	99.95	set
3023SPA.020	Rings for 3023SPA.020 pistons, .020 oversize.	99.95	set
3023SPA.030	Rings for 3023SPA.030 pistons, .030 oversize.	99.95	set
3023SPA.040	Rings for 3023SPA.040 pistons, .040 oversize.	99.95	set
3023SPA.060	Rings for 3023SPA.060 pistons, .060 oversize.	99.95	set
3023SPA.080	Rings for 3023SPA.080 pistons, .080 oversize.	99.95	set

GENERATOR and STARTER BLOCK OFF PLATES

TG1	Generator block off plate, finned, unpolished aluminum, b	olocks off gener	ator op	ening
	on 1919-27 engines.	1919-27	14.95	each
TSM1	Starter block off plates, finned, unpolished aluminum, plate	s block off both	starter	holes
	when one is not used.	1919-27	21.75	set
3382	Starter cover block off plate. This flat, steel, plate is used with	hen the running	a car wi	thout
	the starter. It replaces the starter drive cover.	1919-27	3.15	each
3383U	Front block off plate for starter opening. This flat, steel, pla	te is used when	the runr	ning a
	car without the starter. It replaces the starter motor.	1919-27	11.00	each

OIL PUMP and GENERATOR ADAPTERS

VWS1 VW oil pump adapter, Mounts on the back end of the Model T cam shaft. Magneto coil assembly and magnets have to be removed, unpolished aluminum, Use with stock "T" crank or Shortened "A" crank. This will allow you to use a VW oil pump being driven off the end of the cam shaft. 1909-27 24.50 each V8G1 Generator bearing plate, front plate for adapting 1954-62 Ford 6 or 12 volt generator to

OUTSIDE OIL LINE FITTINGS

184

Model T, unmachined, aluminum.

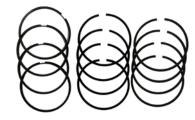
Outside oil line fittings, one fitting for the transmission cover and one for the side of the oil pan. Holes have to be drilled in the cover and pan. Tapped for use with 3/8" or 1/2"tubing, (not included), aluminum. 1909-27 26.95 set



STANDARD TOP PISTON

HIGH COMPRESSION DOMED TOP PISTON





PISTON RINGS









3383U









_

1919-27

26.70 each

FORGED CONNECTING ROD, MODERN STYLE

New Forged rods with superior strength and durability. All new construction. No shims required. Forged from high strength steel alloy 4140. Rods include a new insert style bearings which replaces the original babbitt. They allows better lubrication and can easily be taken out and replaced.

No core required. Can be used on 1909-1927 engines. Includes 4 rods, insert bearings and connecting rod bolts. (Uses standard wrist pin bolts, part# 3029 which are not included.) Available in Standard, .010, .020, .030, .040 oversize.

PLEASE NOTE: These insert bearing connecting rods are designed to be used in cars with machined crankshaft and an oil pump for full oil pressure and a filter to remove impurities in the oil.

3024FSTD	Forged connecting rod set, standard	445.95	set
3024F.010	Forged connecting rod set, .010 o.s.	445.95	set
3024F.020	Forged connecting rod set, .020 o.s.	445.95	set
3024F.030	Forged connecting rod set, .030 o.s.	445.95	set
3024F.040	Forged connecting rod set, .040 o.s.	445.95	set

Replacement Forged Rod Bearings Inserts, set of 4

3024XSTD	Insert bearing set, standard size	165.95	set
3024X.010	Insert bearing set .010 oversize.	165.95	set
3024X.020	Insert bearing set. 020 oversize.	165.95	set
3024X.030	Insert bearing .030 oversize	165.95	set
3024X.040	Insert bearing .040 oversize.	165.95	set





3024X ORGED ROD BEARING INSERTS



PU1

TBC1

Replacement Connecting rod cap bolts

3025F Connecting rod cap bolt, For Forged rods only. Once these are torqued in place they stretch and should not be reused. (These are included with the Forged connecting rod sets.)

1909-27 3.00 each



TBC1 Finned transmission band cover, unpolished aluminum, this cover replaces the steel transmission cover door. 1911-27 24.95 each

LOWER WATER TUBE and PULLEY

WT1	Finned lower water tube, deeply finned, unpolished aluminum tube that repla	ces
	the metal water outlet tube, part #3939 12" long. 1909-27 53.95 ea	ach
WT-1A	Lower water tube, replaces metal tube, Frontenac script on one side, Rajo script on other side, 12" long. 1909-27 48.95 ea	ript ach
PU-1	Lower crankshaft pulley, aluminum, can be machined to fit any st	tyle
	belt. 1917-27 21.75 ea	ach

STEERING LOWERING WEDGES

SW1	Steering wedge, Lowers the steering column lower bracket only, alumi-
	num. 1909-27 9.25 each
SW2	Steering lowering wedges, one for the lower steering bracket and one
	for where you attach the steering column to the firewall, alumi-
	num 1909-27 23.50 pair
SW3	Speedster steering lowering wedge). High quality professional look-
	ing. Mounts between steering column and firewall (for use with part
	#SW1). 1909-27 54.95 each

SPEEDSTER RADIATORS

See, "RACING SPEEDSTER RADIATORS - 1909-1927" on page 95

3977ST Street rod radiator apron, has no hole for crank handle 1923-25 34.95 each 3977EST Street rod radiator apron, has no hole for crank handle 1926-27 34.95 each





WT-1A FRONTENAC SIDE



WT-1A RAJO SIDE





3977ST



185













RA-2-RAJO



RA-3-RAJO





FR-2





FR-4



FRT1



VC-RF



TS1





TP1

FRONTENAC HEAD COVER (Imitation head cover)

Frontenac script cover for stock "T" head, aluminum cover that goes over a stock FR-1L Model T head and gives the appearance of an overhead set-up, can be used without cutting firewall. Mounting bracket not supplied. Holes must be drilled for plug 59.95 each

OVERHEAD VALVE COVER LUBRICATION PAD

VC-LUBPAD Lubrication Pad for Rajo, Frontenac and Roof overhead valve engines. This lubrication pad is a reproduction of an important part that is often overlooked. The valve cover was originally fitted with this felt pad for rocker arm lubrication, which also aids in silencing the action of the valves. This thick pad is soaked in oil and lays on top of the rocker assembly to keep the rockers lubricated.

RAJO VALVE COVER

VC-RJ Rajo valve cover, unpolished aluminum, fits Model B, C, and 35 82.50 each R-2-Rajo Rajo script valve chamber cover, reproduced from original pyramid Rajo cover, aluminum, unpolished. Can be used on single or double valve chamber mo-45.00 each RA-3-Rajo Rajo script left side cover and mounting bolt, unpolished aluminum 45.00 each

FRONTENAC VALVE COVER

VC-F Frontenac valve cover, unpolished aluminum. 79.00 each FR-2 Frontenac script valve chamber cover, unpolished aluminum. Replaces the old valve cover. Can be used on single or double valve chamber motors. 45.50 each FR-3 Frontenac script left side cylinder cover, aluminum, unpolished. Comes with mounting bolt. Dresses up the drivers side of block. 46.75 each Frontenac script port cover, aluminum, unpolished. Covers the intake and exhaust ports FR-4 on side of block when overhead is being used. 45.50 each FRT1 Model T. Frontenac brochure reprint. 8.50 each

ROOF VALVE COVER

VC-RF Roof valve cover, unpolished aluminum 169.00 each

VALVE COVERS, FINNED, for STANDARD MODEL T ENGINE

TS1 Finned aluminum valve cover, unpolished aluminum. 29.75 each TS3 Finned valve cover, this plate attaches to the drivers side cylinder block, dresses up the drivers side of block, complete with attaching eye bolt, unpolished aluminum Can be used on single or double valve chamber motors 29.75 each TP1 Finned valve port cover, covers valve ports when overhead valves are used, unpolished 1909-27 26.95 each aluminum

> **Order Phone 9-5:30 EST** 800-T-PARTS-1 (800-872-7871)



Order Online www.modeltford.com

186

MANIFOLDS and ADAPTERS

INTAKE1 Aluminum intake manifold, unpolished. Use with most up draft carburetor and many down draft carburetors including V8 Ford. Not drilled for carburetor mounting. Machined for use with stock exhaust manifold using shortened clamps.

1909-27 64.95 each

TRL1 Throttle linkage bell crank for part number INTAKE1 manifold, makes the job of setting up the carburetor linkage much easier. 1909-27 25.25 each

INTAKE2 Manifold down pipe, unpolished aluminum, for 1-1/4" carburetors. Use with #INTAKE1. S-Shaped, moves carburetor away from the generator. 1909-27 29.95 each

INTAKE3 V8 carburetor adapter, aluminum, used to mount V8 Ford carburetor to the aluminum intake manifold, Part Number #INTAKE1. 1909-27 29.95 each

INTAKE6 V-8 Carburetor Adapter for Model T. This aluminum downpipe connects a V-8 Stromberg or Holley carburetor to the elbow style intake manifolds, Part# INTAKE1. 1909-27 33.60 each

INTAKE7 VW Bug Solex Carburetor adapter for Model T. This aluminum downpipe connects a Volkswagon Bug Solex, 30PICT-2, carburetor to the elbow style intake manifolds. Part# INTAKE1. 1909-27 31.50 each

3062HV High volume intake manifold. This new manifold allows for an increase of over 50% in the air flow intake. It works well with any style Model T carburetor to increase your engine's power. (This is the same style manifold that was originally used on 1911-1913 Model T's).

1909-27 99.00 each

WM-1 Winfield aluminum intake manifold, accessory for use with updraft carburetor (FOR MODEL M201A). An authentic copy of the original. This is excellent reproduction. It mounts just like the original and has a high quality finish.
 1909-27 126.95 each

3060DE Dual exhaust manifold, copy of original accessory high volume cast iron exhaust manifold. Replace your old cast iron manifold for a significant increase in horsepower and performance. 100% increase in volume. Special flange on the back for two exhaust pipes. Requires custom exhaust system to be made 1909-27 328.95 each

3060DEG Dual Exhaust Manifold to Exhaust Pipe flange gasket 1909-27 4.25 each



Model A Manifold Adapter Kit. This kit includes everything needed to mount Model A intake and exhaust manifolds on a Model T engine. Model A manifolds allow more air to be delivered to the combustion chamber and less back pressure in the exhaust which gives you more power. It includes the Model A intake and exhaust manifolds, a manifold adapter plate and all the required bolts and gaskets. Note: It does not include the exhaust pipe, carburetor or fuel lines.

1909-27 316.95 kit

MAN-A This is the steel adapter plate only. Used to adapt your engine for use with Model A intake and exhaust manifolds to increase airflow to the combustion chambers. Fits over the manifold studs.

1909-27 79.50 each







MAN-A

OIL PAN SPACER

3102SP

3102SP



Oil pan spacer for 4 dip oil pans. For use with a Scat Stroker or Model A crankshaft. Bolts between oil pan inspection cover the oil pan. Provides added clearance so the crank won't hit the inspection cover. Made of 5/8" thick, cast aluminum. Heat treated. NOTE: Only with the later engines with a 4 dip pan. 1924-27 82.95 each

OIL PAN for use with MODEL A CRANK

T4DPL-A Extended 4 dip oil pan, used when a full length Model A is installed with uncut flywheel flange, NOT drilled. Has extended gasket surface. 1924-27 94.95 each

ALUMINUM OIL PANS

T3DP	3 dip oil pan, unpolished aluminum with 1 inch cooling fins.	1911-23	59.95 each
T4DP	4 dip oil pan, unpolished aluminum with 1 inch cooling fins.	1924-27	59.95 each
T4DP-2	4 dip deep sump oil pan, extra oil capacity, aluminum.	1924-27	94.95 each







Top View

Bottom View →

T4DP-2



187

SPARE TIRE BRACKET, Accessory Wire Wheels

This spare tire carrier is can be modified to be used with any style accessory wire wheel. It mounts to the rear spring U-bolts. (It does not include the hub for mounting to your specific brand wire wheel.

NOTE: It is NOT for use with Ford original 21" wire wheels or reproduction wire wheels part# 280WW and 280WWB.)

2840T Spare accessory wire wheel bracket for all touring cars and sedans. Does not include hub for mounting your specific brand of wire wheel. (Not for use with reproduction wire wheels. or Ford original 21" wire wheels.) 1909-27

Spare tire brackets for all roadsters, coupes and sedans. Does not include hub for mount-2840R ing your specific brand of wire wheel. (Not for use with reproduction wire wheels. or Ford original 21" wire wheels.) 1909-27 254.95 each

2881WM Spare tire carrier wheel adapter (dummy hub) for mounting Dayton wire wheels to bracket. The same wheel adapter is used for both style brackets, 2881DTR and 2881DST). 112.00 each









2881LB





DAYTON SPARE TIRE BRACKET and CAP BADGE

This spare tire carrier is for accessory Dayton Wire Wheels Only. It mounts to the rear spring U-bolts. The wheel adapter for attaching the Dayton wire wheels is sold separately.

2881DTR Dayton Spare Tire Bracket, All Touring cars and Sedans 324.95 each 324.95 each 2881DST Dayton Spare Tire Bracket. All Roadsters, Speedsters, Coupes 1909-27 2881WM Spare tire carrier wheel adapter (dummy hub) for mounting Dayton wire wheels to bracket. The same wheel adapter is used for both style brackets, 2881DTR and 1909-27 2881DST). 112.00 each

Excellent quality badges for the Dayton wheel caps. Two styles are available, one very early and the more common later style. The image is "dye immersed" on a metal disc. they are not acid etched. Look identical to original badges. They will require drilling for mounting pins to match original cap mounting holes, these holes varied originally.

2881EB Badge for Dayton wheel cap, very early style, brass 14.95 each 2881LB Badge for Dayton wheel cap, more common style, brass 14.95 each

BRASS TRIM for WOODEN BODIES

These solid brass trim pieces can be used to dress up your speedster, depot hack, wooden pickup or other wooden body. They can be left as is, painted or because they are solid brass they can be plated with chrome, zinc, cadmium or nickel.

The following solid brass trim is bent lengthwise to a 90 degree angle. (This brass trims 3634AA and 3634BB are also used for Model A running boards)

3634AA	Solid brass trim Sides measure 3/4" and 15/16". Sold in 80" lengths. 49.95 each
3634BB	Brass trim, Sides measure 3/8" and 15/16". Sold in 80" lengths. 49.95 each
3634CC	Brass trim, Sides measure 3/4" and 1/4" lip. Plain flat surface. Sold in 80"
	lengths. 39.95 each

The following solid brass trim is for covering the end of 3/4" wood. (It is most commonly used as firewall molding)


	5,	
3634EBRM	Brass firewall molding, 3/4" half oval surface, no lips. Solo	d in 6 foot
	lengths.	136.95 each
3634ABRM	Brass firewall molding, 3/4" half oval surface, with 1/8" lips.	Sold in 80"
	lengths	62.95 each
3634BRM	Brass firewall molding, 3/4", flat surface with 1/8" lips, 80" lengths	66.95 each
BWS-S1	Brass oval head wood screw, #5 x 3/4". 25 per package	2.40 pkg
BWS-S2	Brass oval head wood screw, #7 x 3/4". 25 per package	2.95 pkg
BWS-S3	Brass flat head wood screw, #5 x 5/8". 25 per package	1.75 pkg



NO.835 Aluminum trim molding for seats, floor or body. Includes two 6' long strip. 3/4" wide straight aluminum trim strips, flat on the bottom with a half oval top and have no lips on the sides. Pre-drilled with countersunk holes. 1909-27 59.95 pair





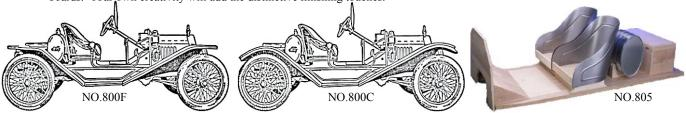


NO.835



MODEL T SPEEDSTER KIT, A Speedster of classic design and elegance

This T speedster kit is easy to assemble, even for a beginner. It is designed to fit perfectly on any 09-25 chassis. For a low racy look, use the dropped axle, lowered rear cross member, and choose either the curved top or flat top special speedster fenders with free floating splash apron. The flat top fenders sweep straight back from the top of the fender for a more sporty look. The Curved top fenders follow the contour of the wheel for a more classic look. The torpedo style hood gives a longer look and provides more ventilation. Use a monocle windshield or order a straight top firewall to use with a stock windshield. Or, if you prefer a standard type speedster, use a stock axle and cross member with this kit. Add your choice of early T stock fenders, aprons and boards. Your own creativity will add the distinctive finishing touches.



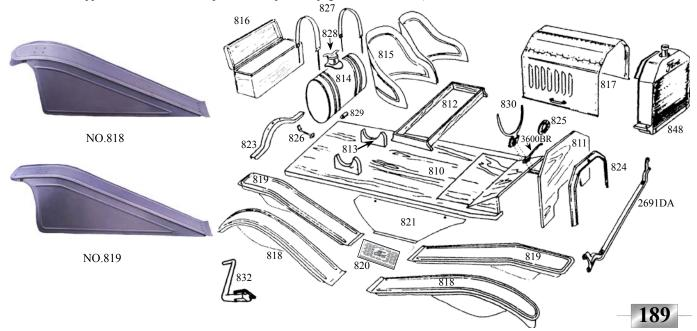
COMPLETE SPEEDSTER KIT

NO.800C	Complete Speedster Kit (Includes No's 810 through 835) and NO,818 curved top fenders	5265.00	kit
NO.800F	Complete Speedster Kit (Includes No's 810 through 835) and NO,819 flat top fenders	5265.00	kit
NO.805	Body kit only (Includes No's 810 through 816)	1710.00	kit

INDIVIDUAL KIT PIECES

NO.810	Deck, Floorboards and risers	650.00	NO.823	Rear cross member, 2" drop	65.00
NO.811	Firewall	90.00	NO.824	Hood former	189.95
NO.812	Seat riser	155.00	NO.825	Steering column wedge	23.95
NO.813	Tank blocks, pair	70.00	NO.826	Tail light bracket	31.75
NO.814	Gas Tank, oval	225.00	NO.827	Gas tank straps, pair	75.00
NO.815	Seat skins with wooden base, pai	r 260.00	NO.828	Brass filler neck and cap	200.00
NO.816	Tool box (no hardware)	260.00	NO.829	Brass lower gas outlet	19.95
NO.817	Hood	345.00	NO.830	Brass monocle windshield	299.95
NO.818	Curved fenders, set of 4	1400.00	3500BR	Steering column bracket, brass	88.50
NO.819	Straight fenders, set of 4	1400.00	NO.832	Rear fender brackets, pair	40.00
NO.820	Running boards	135.00	NO.833	Wooden hood shelves, pair	70.00
NO.821	Splash aprons, pair	150.00	NO.834	Brass molding for dash	62.95
NO.822	Brass floorboard molding	85.00	NO.835	Aluminum molding for seats	59.95
NO.848	Radiators, See "RADIATORS	" on page 92	5000H	Wooden coil box	195.95

NO.811FT Firewall, wooden firewall with a straight top. Can be used with any 1909-14 windshield. 1909-27 90.00 each 2691DA Dropped front axle, 2-1/2" drop. Full description on page 182, CORE REQUIRED 1911-27 285.00 each



FENDER BRACKETS and BOLTS

4800	Fender bracket, front or rear, with/pad and rivets	1909-14	12.95	each	
4800A	Fender bracket, 3 hole, as above	1915-16	12.95	each	_
4800RIV	Fender bracket rivet set	1917-25	2.25	set	4
4804T	Rear fender irons, touring, for left or right sides	1913-21	56.25	each	1
4804BS	Rear fender bracket to frame bolt set	1909-25	8.40	set	
4805	Rear fender brace, roadster or coupe	1926-27	63.75	each	
4805BS	Rear fender brace bolt set, holds part #4805 to the fender, re	eplaces origin	al rive	ts but	
	have correct looking head.	1926-27	3.20	set	
4806E	Early fender eye bolt, This eye bolt has a rounder style open	ing compared	d to the	later	
	oval eyes.	1909-13	14.95	each	
4806	Fender eye bolt and nut, attaches fender to fender brace.	1914-25	9.00	each	
4808CE	Front fender to frame bolt and nut set. Special small head carr	iage bolts and	d nuts.,	Bolts	
ŽNE	fender apron to the top of frame, covered by hood blocks.		8.80	set	
4850BS	Front fender bracket to frame bolt set	1909-25	12.95	set	
4855	Rear fender to splash apron bracket	1915-25	20.75	each	
4858	Front fender brace	1926-27	36.95	each	
4865BS	Fender to splash apron bolt set, 54 piece	1926-27	5.75	set	

STEP PLATES and PROTECTORS

4812BR	Step plates, solid brass, Ford script.	69.95	each
4812SB	Brass step plate bolt set, for 1 plate	1.75	set
4812AL	Step plates, polished aluminum, Ford script	18.65	each
4812S	Aluminum step plate bolt set, for 2 plates	1.95	set



4812PRO

4812PRO Running board protectors, small cocoa mat with spring loaded clip that attaches to the running board to protect the paint. No drilling required, easily removable. This is a neat copy of an original accessory from the Model T era, 15"X 9" 69.95 each

RUNNING BOARD BOLTS and RODS

These bolt sets for the running boards from 1909-16 that have the original shaped head on the bolts for 1909-25. The length just needs to be shortened on some of the bolts. In 1909-16 the ends of the bolts were peened to hold the nut on, the later years used lock washers. The difference between these sets is the original boards used 1/4" holes for the running board brackets and fenders. The reproduction boards use the same size throughout, 5/16".

		•	
4818-19E Original Running board mounting bolt set.	1909-20	36.95	set
4818-19B Original Running board mounting bolt set.	1920-27	36.95	set
4818-19ER Reproduction Running board mounting bolt set.	1909-20	31.95	set
4818-19BR Reproduction Running board mounting bolt set.	1920-27	32.50	set
	11 1 1		



4818-19B Original Head



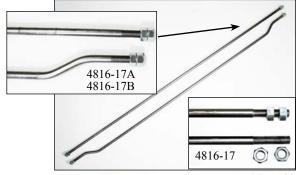
Standard Carriage Bolt

These are a standard head	carriage bolt. All sets	s include bolts, nuts.	and lock washers

4813E	Running board bolt set, 64 piece set.	1909-16	6.40	set
4813	Running board bolt set, 64 piece set.	1917-25	4.95	set
4813B	Running board bolt set, 32 piece set.	1926-27	2.95	set

TRUSS RODS support the running boards. They run under the frame, stretching from side to side and attach to the lower eye of the running board brackets with the hex nuts that are included in this set. These truss rods are exact duplicates of the originals and are made of heavy rolled steel.

4816-17	Running board truss rods.	1909	69.95	pair
4816-17A	Running board truss rods.	1910-15	74.95	pair
4816-17B	Running board truss rods.	1916-21	74.95	pair



4816FLT "Fat Lady" running board truss, accessory brace that goes the two running boards for added support. (NOTE: The running board bracket is not included.) 1921-27 52.95 each

			_	
4818RIVE	Running board bracket rivets, for forged brackets	1909-20	4.25	set
4818RIV	Running board bracket rivets, for stamped brackets	1919-25	4.95	set
4821	Running board/Splash apron reinforcing plate	1919-25	5.75	each

4816FLT







4800

4804T

4806E

4806

4858

4805

RUNNING BLOCK SETS and MOLDING

4822E	Running board and fender mounting block set, 8 piece block set 19) 09-16	24.95	set
4822	Running board block set, 4 piece set	917-25	14.75	set
4822B	Running board block set, 4 piece set	926-27	15.00	set
4812TR	Running board molding (trim set), brass, 4 piece set for early 19	09 T's tha	at used 1	ino-



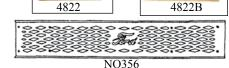
1909 1's that used lino-1909 154.95 set

RUNNING BOARDS

Duplicates of originals, made from Ford blueprint dies. Same gauge metal as originals. Show car quality. All running boards can be shipped by UPS.

leum covered running boards.






SOLD IN PAIRS.

NO352	Running boards.	1909	160.00
NO354	Running boards.	1910	160.00
NO350	Torpedo boards.	1910-11	135.00
NO356	Running boards.	1911-12	160.00
NO358	Running boards.	1913-25	160.00
NO360	Running boards.	1926-27	160.00









NO360

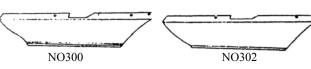
SPLASH APRONS

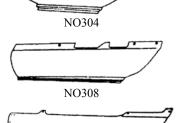
Good quality, correct gauge metal, contours and holes on all models. May require hand fitting. All aprons can be shipped by UPS over size shipping charges apply.

SOLD IN PAIRS.

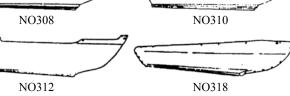
Splash Aprons	Early 1909	130.00
Splash Aprons	1909-10	130.00
Splash Aprons, torpedo	1910-11	130.00
Splash Aprons, with bulge	1911	365.00
Splash Aprons	1912-14	165.00
Splash Aprons	1915-16	165.00
Splash Aprons	1917-23	185.00
Splash Aprons, depot hack	1917-25	200.00
Splash Aprons, touring, roadster, cour	e 1917-25	200.00
Splash Aprons, sedan, late 1925 style	with 26-27 c	ross sec-
tion	Late 1925	185.00
Splash Aprons	1926-27	200.00
	Splash Aprons Splash Aprons, torpedo Splash Aprons, with bulge Splash Aprons Splash Aprons Splash Aprons Splash Aprons Splash Aprons, depot hack Splash Aprons, touring, roadster, cour Splash Aprons, sedan, late 1925 style tion	Splash Aprons 1909-10 Splash Aprons, torpedo 1910-11 Splash Aprons, with bulge 1911 Splash Aprons 1912-14 Splash Aprons 1915-16 Splash Aprons 1917-23 Splash Aprons 1917-25 Splash Aprons, depot hack 1917-25 Splash Aprons, touring, roadster, coupe 1917-25 Splash Aprons, sedan, late 1925 style with 26-27 c tion Late 1925









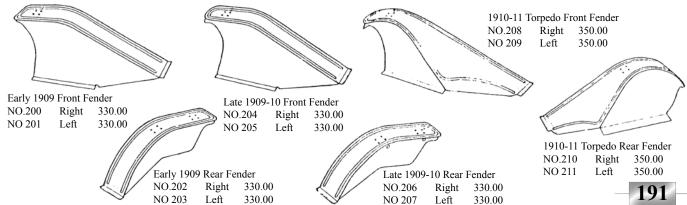


FENDERS

- These fenders are good quality, duplicates of originals.

Early 1909-16 fenders have correct brackets riveted in place. 1917-25 fenders DO NOT include brackets.

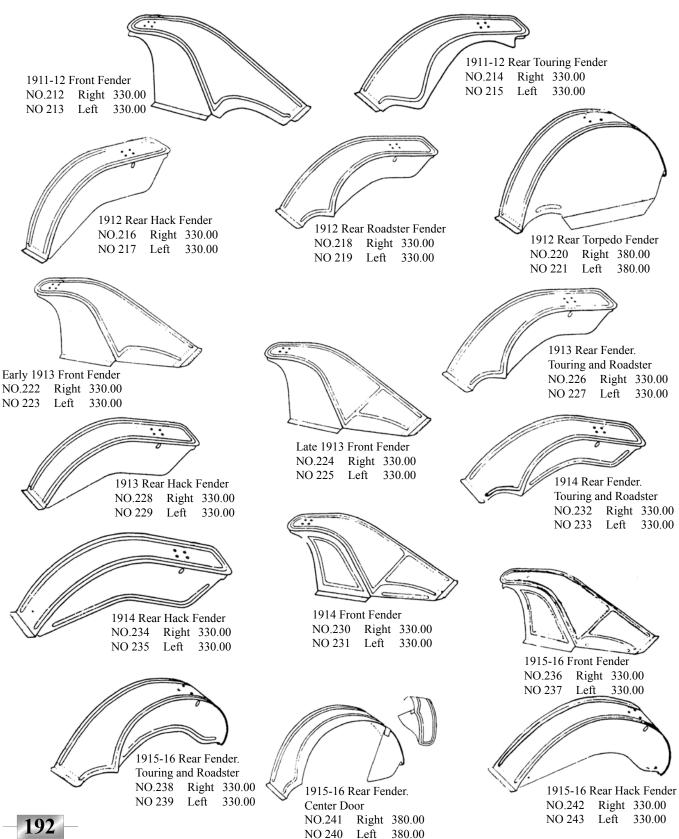
PLEASE NOTE: All fenders shipped by UPS over size 2 shipping charges apply. May require hand fitting. Altered, painted or treated merchandise is not returnable. All returns require a Return Authorization Number and should be returned **ONLY** to Lang's.



THE FOLLOWING NOTE APPLIES TO ALL SHEETMETAL.



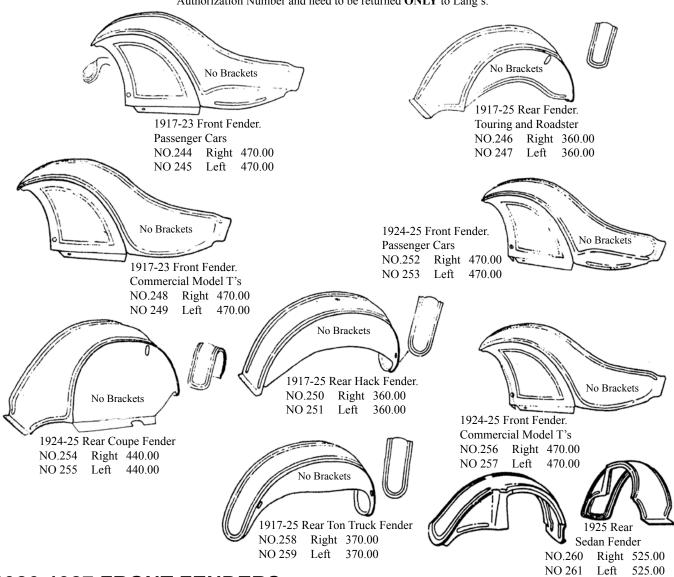
NOTE: Please be sure to check that the piece fits correctly on your car before doing anything to it. Altered, painted or treated merchandise is not returnable. ALL returns require a Return Authorization Number and need to be returned ONLY to Lang's.



THE FOLLOWING NOTE APPLIES TO ALL SHEETMETAL.

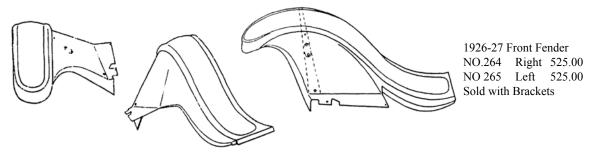
Before ordering, always verify your body year. The engine year is not 100% reliable as a means for identifying the body year, since many cars have had their engines changed or updated. Some years are transition years. Refer to "IDENTIFICATION CHART" on page 157

IMPORTANT: Please be sure to check that the piece fits correctly on your car before doing anything to it. All body parts for vehicles this old require some attention before being ready to paint. Altered, painted or treated merchandise is not returnable. ALL returns require a Return Authorization Number and need to be returned ONLY to Lang's.



1926-1927 FRONT FENDERS

Plan ahead! These fenders are popular and may take a few months for delivery. Use on original body styles (except Trucks which used NO.256 and NO.257.) These are all Steel Front fenders. Exact duplicates of the originals. The mounting holes are not punched to enable you to align the fender with the holes on your frame, aprons and running boards. The headlight mounting holes are punched and the offset area is die-stamped into the fender skirt. If your fenders do not have an offset area for the head lights, please advise us and we will make your fenders without the offset.



HOODS and FIREWALLS

American made hoods, duplicates of originals, Leather pads included on hoods from 1909-16. May require hand fitting. Fit first, painted or altered items are NOT returnable.

1	6. May require hand fitting. Fit first, painted or altered items are N	OT returnable	e.	€	Bu Miller
NO102	Steel, cast handles, no louvers	Early 1909	386.95	18/1-4 18/1-19/1-19/1-19/1-19/1-19/1-19/1-19/1-	
NO103	Steel hood, brass handles, (non-original), no louvers	Early 1909	385.00	- Û.	9.16
NO104	Aluminum hood, cast aluminum handles, no louvers	1909-12	355.00	Mr.	0,
NO106	Torpedo Aluminum hood, two inches longer than standard hoods ers	Cast handles	s, no lov- 395.00		™ NO102 NO103
NO108	Aluminum hood, stamped steel handles, no louvers	1913-14	355.00	0	↓ 2 NO104
NO110	Aluminum hood, stamped steel handles, six louver/side	1915-16	355.00	12"	NO108
NO111	Steel hood, stamped steel handles, six louvers per side	1915-16	355.00	9,11	The .
NO112	Low steel hood, the side panel is 12" high at front, bottom edge ro steel handles, six louvers per side. Fits 24-1/2" firewalls.	lled for latch, 1917-23		18 1 1 1 1 1 1 1 1 1 1 1 1 1 1 1 1 1 1	
NO114	High steel hood, also fits 1924-27 TT truck. Side panel is 1 has latch dimples, stamped steel handles, and six louvers wall.			4	0,18
NO116	Steel hood, latch dimples, stamped steel handles.	1926-27	355.00	1	1.8/
N141-17-2	3 Hood, 1 piece top panel only, for speedsters. Made of steel.	1917-23	219.95		NO106
N141-23-2	5 Hood, 1 piece top panel only, for speedsters. Made of steel.	1923-25	219.95	2"	↓ 2 TORPEDO
N141-26-2	7 Hood, 1 piece top panel only, for speedsters. Made of steel.	1926-27	219.95	9-1/2"	The same of the sa
13-1/8"	NO112 NO114 NO114	14-1/4"	NO116	14-7/8"	NO111 NO110 NO110
20-1/4 Wi	- 32-1/2 ————————————————————————————————————		4B	NO141-17-2: NO141-23-2: NO141-26-2'	5
3634A	Firewall with riser, 2 piece, mahogany plywood.	1909-10	140.00	<u> </u>	3634C
3634BT	Firewall with riser, 2 Piece, cherry plywood. For torpedo	and open			3634C 1912
3634B	only. Firewall with riser, 2 Piece, cherry plywood.	1910-11 1911-12	130.00	الرا ♥	<u></u>
		1911-12	140.00	A =====	-32-1/4 →
3634C	Firewall, 1 piece cherry plywood.		120.00		. • • . • • .
3634D	Firewall, 1 piece cherry plywood.	1913-14	120.00	72	0000
3634E	Firewall, 1 piece, birch plywood.	1915-16	90.00		.0.
3634G	Firewall, 1 piece, for cars without starter, birch plywood.	1917-21	90.00	· · /	3634D
3634H	Firewall, one piece, for cars with starter, birch plywood.	1919-22	90.00] .	1913-14
3634DH	Firewall for Wooden Bodies. This wood-			→ '	
— 194	en firewall is designed to bolt directly to the stock steel firewall that holds your hood. It allows you to mount a steel 1917-22 windshield (Part# 78204) to the firewall. Unfinished. For use with low firewall and low radiators. 1917-23 150.00		3634G 1917-21 for cars w NO starte	ith .	3634H 1919-22 for use WITH a starter

FIREWALL BRACKETS

	MALL DIVACILLIO				n
3634DB	Dash brackets, brass, for 2 piece dash.	1909-11	25.95	set	
3634DBMI	B Dash bracket mounting screw and nut set, (round head),	brass, use	for mou	ınting	4
	3634DB, 13 piece.	1909-11	5.00	set	ľ
3634DW	Dash to windshield brackets, brass. Holds windshield to firewa	11.1909-11	18.50	set	
3635DWB				to the	
	firewall.	1912-14	18.50	set	
3635MBR	Dash bracket mounting screw and nut set, (round head),			_	
	3634DW and 3635DWBR, 8 piece.	1909-14	4.00	set	
3635NOR	Dash bracket mounting nut set, Original style. These washer				
	brass windshield brackets to the firewall. They are a special	1913-14			
26250000	4. Used with part# 3634DW and 3635DWBR.		27.95	set	
	Dash to windshield brackets, steel.	1912-14	32.75	set	
3635MS	Dash bracket mounting screw and nut set, (round head), 3635DWS, 8 piece.	1912-14	2.50	inting set	
3640-41T	Torpedo firewall to frame bracket, pair	1911	169.95	pair	
3640-41B	Firewall to frame bracket, pair. Fits all body styles				
50.0 .12	sters.	1911-16	79.95	pair	-
3640-41BE	BR Firewall to frame brackets, polished solid Brass	1911-16	149.95	pair	
3639MB	Firewall bracket bolt set. Brass. Mounts bracket to firewall	1909-10	4.10	each	
3640MB	Firewall Bracket to Frame Bolt set. These are the bolts that mo	unt the fire	wall brac	ket to	
	the frame.	1909-16	9.00	set	
3640MB2	Firewall Bracket to Frame Bolt set. These are the bolts that mo			ket to	L
	the frame.	1917-27	9.00	set	Ī
3640C	Firewall (dash) brackets for wood firewall.	1917-23	13.50	pair	
3640D	Firewall (dash) brackets, for T's with steel firewalls. (26-27 sty	le)1923-27	13.50	pair	
3645	Bolt set, mounts firewall to 3640-41 brackets.	1911-16	3.95	set	
3651	Firewall to floorboard riser bracket (butterfly).	1911-16	20.75	each	
3652	Bolt set, for mounting firewall to butterfly brackets.	1911-16	2.95	set	

























FIREWALL MOLDING

3634EBRM	Brass firewall molding, 3/4" half oval surface, no lip.	1909-10	136.95 each
3634TRE	Firewall trim mounting screw set, Brass.	1909-10	2.25 set
3634ABRM	Brass firewall molding, 3/4" half oval surface, with lip.	1911-12	62.95 each
3634TRA	Firewall trim mounting screw set, Brass.	1911-12	1.50 set
3634BRM	Brass firewall molding, 3/4", flat surface with lip.	1912-14	66.95 each
3634TRB	Firewall trim mounting screw set, Brass.	1912-14	1.50 set


DASH SHIELDS

NOTE: The following dash shields are black gloss powder coated and include the correct mounting screws. They are made from original specifications.

3638E1	Dash shield and guide, includes hardware.	early 1909	54.95	set	4
3638E2	Dash shield and guide, includes hardware.	1909-10	54.95	set	
3638E3	Dash shield and guide, includes hardware.	1911	45.95	set	,
3638E4	Dash shield and guide, includes hardware.	1912	39.95	set	4
3638E5	Dash shield, includes hardware.	1913-14	24.95	set	
3638E6	Dash shield, includes hardware.	early 1915	24.95	set	,
3638E7	Dash shield, includes hardware.	1915-17	24.95	set	1
3638E8	Dash shield, includes hardware.	1917-18	24.95	set	
3638E9	Dash shield, includes hardware.	1918-19	24.95	set	-
3638E10	Dash shield, powder coated with certificate of authenticity (pie pan style),	for W	OOD	<
	firewall.	1919-22	34.95	set	

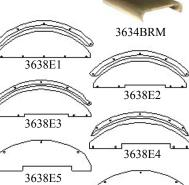
NOTE: 3638E9 is recommended when using a high head on early cars to avoid having to trim the dash shield.

Firewall to body gasket, correct shape and hole placements 1918-25 4.95 each











3638E6



DASH PANEL

NOTE: Does not include steering column brace, this is the part that the ignition switch mounts on.

TM-201	Dash panel, open car, original style, steel.	1919-22	129.95 each
S170	Dash panel, open car, original style, steel.	1923-25	84.95 each
S170SRSS	Dash panel, street rod, stainless steel, with no holes	1923-25	89.95 each



DASH LIGHT

A-DL	Dash light, chrome plated, oval flange, does not come with a	bulb, choose	e 6 of 12 volt
	dash light bulb.	1919-27	34.95 each
A-DLB-6	Light bulb, 6 volt double contact single filament 3cp.		.50 each
A-DLB-12	Light bulb, 12 volt double contact single filament, 3cp.		1.50 each
A-DLJC	Jeweled dash light cover. This nickel plated, period accessory r	eplaces the o	original cover



over your dash light, The colors include red, blue, purple, orange and green. It attaches with a clamping screw and is made for dash lamps with approximately 1" diameter covers, Will fit our A-DL lamps.

4051HA


4051HB

HOOD HANDLES

4051HA	Hood handle, cast aluminum	1909-12	25.25 pair
4051HB	Hood handle, pressed steel	1913-16	24.95 pair
4051HC	Hood handle, pressed steel	1917-27	24.95 pair

LEATHER HOOD WRAP STRAPS for SPEEDSTERS

These Leather Hood Straps are reproductions of the accessory style speedster hood straps that wrap over the top of the hood. All sets include stainless steel scissor springs that clip to the hood shelf. These allow you to use your hood with or without the hood side panels. The straps are available in Black or Natural Tan colors. The hardware is available in either in brass or nickel.

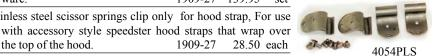




4052SSPR

4051HC

4052STRB 4052STRN 4052STBN 4052STNN





HOLD DOWN CLIPS and PADS

the top of the hood.

_				
4052BRS	Hood clip with spring, polished brass, single ear, accessory	1909-27	16.70	each
4052BRD	Hood clip with spring, polished brass, double ear, accessory	1909-27	10.25	each
4052E	Hood clip {hook} with one ear. Exact duplicate of original. Con	rect style, sh	ape and	d cast
	iron material.	1909-11	15.10	each
4052	Hood clip with spring, to be painted black.	1912-16	3.95	each
4052B	Hood clip with spring, to be painted black.	1917-27	4.95	each
4053	Hood clip spring only. (For early and brass hood clips)	1909-16	.60	each
4053SS	Hood clip spring only, stainless steel.	1909-16	2.35	each
4053B	Hood clip spring only.	1917-27	.45	each
4053BSS	Hood clip spring only, stainless steel.	1917-27	2.35	each
4054PLS	Hood clip plate, steel, metal pad that rivets to the hood.	Hood clips	hook	onto
	these	1915-16	20.00	set
4054	Leather hood corner pads with rivets.	1909-27	3.75	pair
4054B	Rubber hood corner pads with rivets.	1909-27	2.95	pair

1909-27


28.50 each











4056-7B

HOOD SHELVES

Note: Wooden hood shelves used from 1909-1916 were originally painted black.

4056-7 Hood shelf, made from hardwood. (Not for 11-12 torpedo road.) 1909-16 41.95 pair

NOTE: 1917-27 are duplicates of the original steel shelves. Pre-drilled with mounting, hood clip and wire holes. Check the pictures to make sure you are ordering the correct year.

4056-7B	Steel Hood shelf.	1917-22	44.95	pair
4056-7C	Steel hood shelf. (Also for 1926-27 Ton Trucks)	1923-25	45.95	pair
4056-7D	Steel hood shelf.	1926-27	48.95	pair
4073	Hood shelf support blocks, hardwood, 4 piece set.	1917-22	14.95	set
4073B	Hood shelf support blocks, hardwood, 4 piece set.	1923-25	18.50	set
4073C	Hood shelf support blocks, hardwood, 4 piece set.	1926-27	19.95	set
3088BS	Hood shelf and engine pan bolt set, 12 piece.	1917-25	1.50	set
3088CS	Hood shelf and engine pan bolt set, 24 piece.	1926-27	1.65	set
	· · · · · · · · · · · · · · · · · · ·			

HOOD FORMERS

4060E	Hood former, notched, Made of steel as original.	1909-10	345.85	each
4060EBS	Hood former mounting screw set	1909-12	1.25	set
4060	Hood former	1911-14	189.95	each
4060BS	Hood former mounting screw set	1911-14	1.25	set

HOOD LACING and RIVETS

4060-1	Leather hood pads.	1909-16	13.95	set
4060-2	Wood fire wall lacing. Nails to wood firewall	1917-22	10.50	each
4060-3	Steel firewall lacing with rivets. Flat, rivets to cowl	1923-25	7.95	set
4060-4	Double bead cowl lacing with rivets. Rivets onto cowl.	1926-27	7.95	set
4060-5	Shell lacing, Threads through the holes in the radiator shell ar	nd protects	hood from	n be-
	ing scratched.	1917-27	3.95	each
4060RST	Rivet setting pliers for installing the split rivets that hold the F		-	
	wall. Splits the rivet end and bends it back over into the ho		aterial. 8	-1/2"
	long. (NOTE: Does not work for 1926-1927 firewall lacing)	1917-25	27.95	each
4060B	Brass split rivets.	1909-27	1.50	set
4060BL	Black split rivets	1923-27	2.10	set
4060N	Nickel split rivets.	1917-27	4.25	set



HOOD HINGE RODS

4051RA	Hood hinge rod, cold finish steel, set of 3.	1909-16	6.75	set
4051RB	Hood hinge rod, cold finish steel, set of 3.	1917-25	6.75	set
4051RC	Hood hinge rod, cold finish steel, set of 3.	1926-27	6.75	set
4051SSA	Hood hinge rod, stainless steel, set of 3.	1909-16	10.30	set
4051SSB	Hood hinge rod, stainless steel, set of 3.	1917-25	10.30	set
4051SSC	Hood hinge rod, stainless steel, set of 3.	1926-27	10.30	set

HOOD RODS CLASPS

4002	Clasp on top of radiator for hood rod. The hood center	hinge rod	rests in this
	clip.	1916-27	4.50 each
4061C	Clasp on wood dash for hood rod.	1916-27	4.90 each

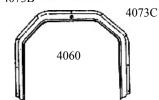




3088CS





















TURTLE DECK and TRUNK KEYS, LATCHES and HINGES

	, = :: = : = = = = : : : = = = = = = = =		
9485AH	Turtle deck lid hinges, pair	1913-14	51.50
9485ALA	Turtle deck lid latches, pair with rivets	1913	239.95
9485ALB	Turtle deck lid latches, pair with rivets	1914	239.95
9484XE	Turtle deck key, coupe	1909-12	29.95
9484A	Turtle deck key, nickel plated. High quality reproduction made	from origi	nal spec-
	ifications. First time ever reproduced.	1916-25	19.95
9484X	Turtle deck key.	1926-27	7.25
9485L	Turtle deck lid latch, complete.	1916-27	20.95
9485H	Turtle deck lid hinge, roadster, pair.	1926-27	24.95
48134X	Guide for Deck Lid, Coupe and Roadster. This pair of o		
ZWV	keeps the trunk lid in place when closed. One guide mo		
SVEA	lower inside corners just above the rain gutter. Measures		
TIM	pa <u>ır.</u>	1926-27	19.95
9486SBR	Turtle deck lid support arm, goes between the turtle deck and		
	the open position to keep the lid up. Fits roadster only.	1926-27	49.75
9486SBC	Turtle deck lid support arm, fits coupe only, holds lid up.	1926-27	49.75
9487	Turtle deck mounting washers. This set of 4 leather pads, go u		
	when mounting it to the body. Helps stop squeaks.	1913-22	5.25
9488X	Turtle deck lid support bracket, fits coupe only, holds lid up	1915-25	49.75
57136-7X	Trunk hinges, coupe. This is the part that bolts into the body or	n which the	trunk lid
	pivots. Set for one car.	1926-27	76.95
57115X	Trunk bracket for suppot arm, for coupes Rivets to the body.		
	that the trunk support slides on. One per car.	1926-27	25.95
57116X	Trunk bracket for suppot arm. Rivets to the turtle deck. The tru		
	this bracket. One per car.	1926-27	25.95
57038X	Shield trunk hinge right, coupe, sheet metal part that keeps w	_	-
	body. One per car.	1926-27	29.95
57039X	Shield trunk hinge left, coupe, as above. One per car.	1926-27	29.95

BUMPER and WEATHER STRIP

9486B	Turtle deck lid bumper. (Sold each, 2 required per car)	1926-27	2.75
57511X	Weather strip for top of trunk lid, coupe	1926-27	49.50

BODY PANELS - SHEET METAL

Completely formed with all beads and bends. Small amount of fitting may be required because early bodies were made by different body manufacturers. All large panels below are subject to extra shipping charges.

BODY PATCH MATERIAL

S309C Body patch Material, 4' X 6" piece, can be used on all year cars 1909-27 37.95 each

1913-14 TOURING and ROADSTER

S101	Touring, Back of Front Seat. This is the panel to which tens	the backre 1913-14	st spring fas- 169.95 each
S104	Roadster, Back of Front Seat. This is the panel to which	the backre	est spring fas-
	tens	1913-14	186.95 each
S107A	Touring, with bead on bottom edge. Center Rear Body Panel.	1913	90.95 each
S107	Touring. Center Rear Body Panel.	1913-21	90.95 each
S113	Touring and Roadster Front seat heel panel. Panel that is direct	ly behind y	our heel if you
	are sitting in the front seat.	1913-14	60.95 each
S113-18	Top seat angle strip, holds the seat spring from sliding forward	rd. It is nail	ed to the front
100	of the wooden seat frame. For front or rear seat frames	1913-14	14.95 each
-198			









NOTE: Please be sure to check that the piece fits correctly on your car before doing anything to it. Altered, painted or treated merchandise is not returnable. ALL returns require a Return Authorization Number and need to be returned ONLY to Lang's.







1913-14	TOURING	and ROADSTER,	Continued
1313-14	DUINIUG	allu NOADS I LN.	Continued

1313-	IT ICOMING and NOAD	JILIX,	Continu
S118	Touring rear seat heel panel. Panel that is directly sitting in the rear seat.	behind you 1913-14	r heel if you are 60.95 each
S118A	Touring pan under rear seat frame	1914	72.50 each
S132	Touring, rear set toe panel. Your toe rests on this touring.	part when sit	tting in rear of a 72.50 each
S148	Touring, panels under rear door. There part.	is no sil	ll above this 84.50 pair
S149AL	Roadster quarter from back of door forward (left). ward.	Panel from 1913	rear of door for- 135.95 each
S149AR	Roadster quarter from back of door forward (right forward.	ht). Panel fro 1913	om rear of door 120.00 each
S149BL	Roadster quarter from back of door forward (left). ward.	Panel from 1914	rear of door for- 192.00 each
S149BR	Roadster quarter from back of door forward (left). ward.	Panel from 1914	rear of door for- 210.00 each
S150AL	Driver's side panel with fake door. Full panel from rear door.	om firewall 1913	to beginning of 285.00 each
S150AR	Passenger's side panel, includes sill (Door not include wall to beginning of rear door.	luded). Full 1913	panel from fire- 342.00 each
S150BL	Driver's side panel with fake door. Full panel from rear door.	om firewall 1914	to beginning of 285.00 each
S150BR	Passenger's side panel, includes sill (Door not include wall to beginning of rear door.	luded). Full 1914	panel from fire- 342.00 each
S150B-DR	Touring, driver's side body patch panel. This is the panels, which is where they usually rust. Externation of the rear door.		
S150B-P	Touring, passenger's side body patch panel. This body panels, which is where they usually rust. the front of the rear door.		
S150D	Touring front door OUTER skin.	1913	59.95 each
S150ER	Touring right rear door OUTER skin.	1913	72.00 each
S150EL	Touring left rear door OUTER skin.	1913	72.00 each
S151R	Door and body garnish molding, set of 6 sheetm top of the doors and on the top of the panels be Roadster		
S151T	Door and body garnish molding, same a ing	as above 1	but for Tour- 79.95 set
S152	Touring, Rear quarter complete panels	1913	192.95 pair
S152B	Touring, Rear quarter complete panels	1914	192.95 pair
S153	Touring, rear corner patch panels, lower 3 inches.	1913-22	45.95 pair
S176A	Touring and Roadster. Front Floorboard Supports between firewall and wood sills		
S400T	Touring, Cross sills, This is the part that the floor brace between the two sides of the front to bar rear center body panel.		





S148





S149BL

S150AR



S150AL



S150BR

S150BL





S152B

S151R S151T



S153









S119

S104A S

1915-1922 TOURING and ROADSTER BODY

S102	Touring, Back of Front Seat. This is the panel to which the backrest spring fastens 1915-21 186.95 each
S104A	Roadster, Back of Front Seat. This is the panel to which the backrest spring fastens 1915-22 186.95 each
S107	Touring, Center Rear Body Panel. 1913-21 90.95 each
S114	Touring and Roadster Front seat heel panel. Panel that is directly behind your
	heel if you are sitting in the front seat. 1915-21 72.50 each
S119	Touring rear seat heel panel. Panel that is directly behind your heel if you are sitting in the rear seat. 1915-21 78.50 each
S122	Roadster front seat frame. This is the complete assembly that supports the
	front seat spring cushion. 1915-21 150.50 each
S125	Touring front seat frame. This is the complete assembly that supports the
	front seat spring cushion. Includes the front heel panel and rear seat toe
G1054	panel. 1915-21 168.50 each
S125A	Front seat frame stiffener for S102. Touring 1915-21 66.50 each
S128	Touring rear seat frame. Complete assembly that supports the rear seat spring
C120 A	cushion. It includes the heel panel. 1915-21 299.95 each
S128A	Touring pan under rear seat frame 1915-21 66.50 each
S133	Touring, rear set toe panel. Your toe rests on this part when sitting in rear of a touring. 1915-21 78.50 each
S136	Touring and Roadster, front seat frame lid, hinges not includ-
5150	ed. 1915-20 90.50 each
S137	Touring and Roadster, rear seat frame lid, hinges not included 1915-20 90.50 each
S148	Touring, panels under rear door. There is no sill above this part. 1914-25 84.50 pair
S149CL	Roadster front quarter panel, Driver's side. From back of door forward to fire-
	wall. 1915-22 192.00 each
S149CR	Roadster front quarter panel, Passenger's side. From back of door forward to
	firewall. 1915-22 210.00 each
S150A-DR	Touring, driver's side body patch panel. This is the lower 5-6" inches of body
	panels, which is where they usually rust. 1915-25 49.95 each
S150A-P	Touring, passenger's side body patch panel. This is the lower 5-6" inches of body panels, which is where they usually rust. 1915-25 49.95 each
S150CL	Driver's side panel with fake door. Full panel from firewall to beginning of
BIJUEL	rear door. 1915-22 285.00 each
S150CR	Passenger's side panel, includes sill (Door not included). Full panel from fire-
	wall to beginning of rear door. 1915-22 342.00 each
S152A	Touring, rear quarter patch panels, 5 inches high 1915-22 21.95 pair
S152C	Touring, rear quarter complete panels 1915-22 192.95 pair
S153	Touring, rear corner patch panels, lower 3 inches. 1913-22 45.95 pair















S149CL S149CR





S150A-DR S150A-P


S150CL

S150CR

S152C



NOTE: Please be sure to check that the piece fits correctly on your car before doing anything to it. Altered, painted or treated merchandise is not returnable. ALL returns require a Return Authorization Number and need to be returned ONLY to Lang's.





TM-201

1915-1922 TOURING and ROADSTER, Continued

S165A	Sill dec	sheet	metal,	roadster,	Covers	wood	sills	below 54.50	turtle set
S165B	Sill	sheet	metal,	roadster,	Covers	wood	sills	below 78.50	turtle set
9490	pat	ch replate the lid	ices ruste	atch, for ed ed areas al 2-1/4" wie	ong the e	dge of g	your tu	ırtle deck	body
TM-201		column	_	original st his part is		that the			
S177	Touri	U	covers	s (step]	plates),		it jus 19-25	t inside 37.95	rear pair
S400T	is	U ,	,	This is the		es of th			
1923-	192	25 TO	DURI	NG ar	nd RC	ADS	STE	R BC	DY











S108


















S103	Touring, Back of Front Seat. This is the panel to fastens	which the 1922-25	backrest 186.95	spring each
S105	Roadster, Back of Front Seat. This is the panel to fastens	which the 1923-25	backrest 186.95	spring each
S105A	Roadster, 90 degree top edge. Back of Front Seat. the backrest spring fastens	This is the 1925	panel to 198.95	which each
S108	Touring . Center Rear Body Panel	1922-24	174.95	each
S108A	Touring, 90° top edge. Center Rear Body Panel.	1925	175.95	each
S115	Touring and Roadster Front seat heel panel. Panel heel if you are sitting in the front seat.	that is directly 1922-25	etly behind 78.50	d your each
S120	Touring rear seat heel panel. Panel that is directly sitting in the rear seat.	behind you 1922-25	r heel if y 78.95	ou are
S123	Roadster front seat frame. This is the complete front seat spring cushion.	assembly th 1922-25	nat suppoi 144.50	rts the each
S126	Touring front seat frame. This is the complete a front seat spring cushion. Includes the front he panel.	-		
S129	Touring rear seat frame. Complete assembly that s cushion. It includes the heel panel.	supports the 1922-25	rear seat 299.95	spring each
S129A	Touring pan under rear seat frame	1923-25	66.50	each
S134	Touring, rear set toe panel. Your toe rests on this p touring.	eart when si 1922-25	tting in rea 78.50	ar of a each
S148	Touring, rear door rocker, pair. There is no sill abo of the car you step on when the door is open.	ve this part 1915-25	. This is th 84.50	ne part pair





S129A



NOTE: Please be sure to check that the piece fits correctly on your car before doing anything to it. Altered, painted or treated merchandise is not returnable. ALL returns require a Return Authorization Number and need to be returned ONLY to Lang's.









S99

S111



S150A-DR S150-P

9490

1923-1925 TOURING and ROADSTER, Continued

	•
S149DL	Roadster quarter from back of door forward (left) high cowl. Panel from rear
	of door forward. 1922-25 192.00 each
S149DR	Roadster quarter from back of door forward (right) high cowl. Panel from rear
	of door forward. 1922-25 210.00 each
S150A-DR	Touring, driver's side body patch panel. This is the lower 5-6" inches of body
	panels, which is where they usually rust. 1915-25 49.95 each
S150A-P	Touring, passenger's side body patch panel. This is the lower 5-6" inches of
	body panels, which is where they usually rust. 1915-25 49.95 each
S150DL	Driver's side panel with fake door. Full panel from firewall to beginning of
	rear door. 1923-25 342.00 each
S150DR	Passenger's side panel, includes sill (Door not included). Full panel from fire-
	wall to beginning of rear door. 1923-25 279.95 each
S165	Sill sheet metal, roadster, Covers wood sills below turtle deck. 3 piece
	set. 1923-25 72.50 set
9490	Turtle deck beaded patch, for edge under lid. This patch replaces rusted areas
	along the edge of your turtle deck body that the lid rests on. 2-1/4" wide x
	4" long. 1915-25 14.95 each
S170	Dash panel, open car, original style, steel. NOTE: Does not include steer-
	ing column brace, this part is the panel that the ignition switch mounts
	onto. 1923-25 84.95 each
S170SRSS	Dash panel, street rod, stainless steel, with no holes. NOTE: Does not include
	steering column brace, this part is the panel that the ignition switch mounts
0176	onto. 1923-25 89.95 each
S176	Touring and Roadster. Front Floorboard Supports, Support upper floorboards
~	between firewall and wood sills 1922-25 42.95 pair
S177	Touring sill covers (step plates), These fit just inside rear
S177 S178	Touring sill covers (step plates), These fit just inside rear doors 1919-25 37.95 pair Roadster Tool Tray, Located under front seat, behind the gas



1926-1927 ROADSTER

tank.

and ROADSTER PICKUP BODY

1925

66.95

each

	and NOADOTENT IONOL DOD!	
S99	Roadster pickup, no embossing. This is the panel to which the backrest spring	g
	fastens 1926 192.95 each	1
S100	Roadster, Back of Front Seat. This is the panel to which the backrest spring	g
	fastens 1926-27 209.95 each	1
S111	Roadster, Rear Center Panel Below Deck Lid 1926-27 60.95 each	1
S111A	Roadster Panel Above Deck Lid on Turtle Deck, 1926-27 198.95 each	1
S116	Roadster and Touring Front seat heel panel. Panel that is directly behind you heel if you are sitting in the front seat. 1926-27 60.95 each	
S127	Roadster front seat frame, front seat panel with riser. This is the	e
	complete assembly that supports the front seat spring cush	! -
	ion. 1926-27 168.50 each	1
S127R	Roadster rear riser only. Holds the back seat spring 1926-27 60.50 each	1





S100

S111A



S140	Touring and Roadster, pan under front seat frame. X'ed reinforcement bead,
S141	see photo 1926 54.95 each Touring and Roadster, pan under front seat frame. Has offset stepped
5141	edge. 1927 60.50 each
S145	Roadster trunk floor panel, has battery accessory cut-out, center hump panel sold separate. (panel inside deck area), 1926-27 294.00 each
S145H	Roadster and Roadster Pickup, center hump only for rear spring. S141
S145WH	Roadster trunk, complete with hump for rear spring. 1926-27 342.00 each
S146A	Front Door Rocker panels for Touring and Roadster. This rocker panel goes under the T5682F sill plate. 1926 54.50 pair
S154-DR	Roadster rear quarter panel, driver's side, This is the lower 5-6" inches of body panels, which is where they usually rust. 1926-27 53.95 each
S154-P	Roadster rear quarter panel, passenger's side, This is the lower 5-6" inches of body panels, which is where they usually rust. 1926-27 53.95 each
S155-DR	Roadster Pickup rear quarter panel, driver's side, This is the lower 5-6" inches
S155-P	of body panels, which is where they usually rust 1926-27 53.95 each Roadster Pickup rear quarter panel, passenger's side, This is the
5155-1	lower 5-6" inches of body panels, which is where they usually
	rust. 1926-27 54.95 each
S156-DR	Touring and Roadster Cowl patch panel, drivers side, bottom 6" of cowl between hood and door. 1926-27 27.95 each
S156-P	Touring and Roadster Cowl patch panel, passengers side, bottom 6" of cowl between hood and door. 1926-27 27.95 each
S158R	Roadster, Rear inner fender patch panel. Part under rear fender on body. This is the lawyer 5 (circles of hoch panels pakish is subsert that panels). S154-DR
	This is the lower 5-6 inches of body panels, which is where they usually rust. 1926-27 61.95 pair S134-DK S154-P S146A
S159	Turtle Deck Lid Rain Gutter Roadster (Fits Under Top of Deck
	Lid) 1926-27 30.50 each
S160R	Turtle deck lid, Roadster outer skin only. 1926-27 224.50 each
S160P	Deck trunk lid keyhole and diamond patch. Roadster and Coupe 1926-27 14.95 each
S161	Turtle deck lid, Roadster, Complete, no hardware. 1926-27 529.95 each S155-DR
S161P	Roadster inner deck lid panel only. 1926-27 299.95 each S155-P
S180	Roadster pickup bed filler, part that goes between the pickup bed and back
	of roadster body to fill in the space left when you remove your turtle
S307RL	deck 1926-27 59.95 pair Roadster, Touring Front and Roadster Pickup outer Door Skin, Driver's
5507KL	side 1926-27 178.95 each
S307RR	Roadster, Touring Front and Roadster Pickup outer Door Skin, Passenger's
G200DD	S158R
S309DR S309RFC	Roadster Rear Turtle Deck corner patches, pair 1926-27 66.95 pair Roadster Front Turtle Deck corner patches, pair 1926-27 54.95 pair
S309RFC S400	Roadster Front Turtle Deck corner patches, pair 1926-27 54.95 pair Cross sills, roadster and roadster pickup, touring. This is the part that the floor
5400	pan mounts to. It is a cross brace between the two sides of the front to back subframe. 1926-27 77.95 pair
S401R	Roadster trunk rain gutters. This sheet metal parts goes under the trunk lid on edge of the body of the trunk opening 1926-27 175.95 pair S307RL S307RR
-	eage of the body of the damk opening
S309DR	S400 S401R
	S180

S161 Deck Lid, Complete

S161P Inner Panel

S309RFC

S160R Deck Outer Skin



NOTE: Please be sure to check that the piece fits correctly on your car before doing anything to it. Altered, painted or treated merchandise is not returnable. ALL returns require a Return Authorization Number and need to be returned ONLY to Lang's.

1926-1927 ROADSTER and TOURING SILL PLATES

T5682F	Touring and	Roadster	front,	Ford	script	aluminur	n sill	plates.	Over-
	all length	is 20". E	nds ben	d upwa	ard ab	out 1"	for sc	rew. For	early
	1926.					192	6	109.95	pair

T5682FS Touring and Roadster front, Ford script, steel sill plates. Unique in that these sill plates wrapped down around the outer edge of the sub rail. The ends at the front and rear edge of the door opening are bent upward with a screw hole. Overall length is 18-1/2" 1926-27 104.95 pair

T5682R Touring rear door sills, Ford script, aluminum, pair. Replaces zinc sill plates.

Overall length is 21-1/2". This is the part of the car you step on when the door is open.

1926 109.95 pair

S146SPR Touring, rear door sill plates. Steel, No Ford script. Some of the 26-7's used this steel sill plate. It is a little wider than the T-5682-R. Length is 21-1/2". 1926-27 66.50 pair

T5682F



T5682R	(3 0 0

1926-1927 TOURING BODY METAL

45079AX Touring, Roadster and Coupe. Panel that protects the pan under the front seat, hard cardboard (used on part numbers S140 and S142). Stops tools and side curtain rods from rattling under the front seat. Reproduction of original cardboard material panel.

1926
18.25 each

45079BX Touring, Roadster and Coupe. Panel that protects the pan under the front seat, hard cardboard (used on part numbers S141 and S143). Stops tools and side curtain rods from rattling under the front seat. Reproduction of original cardboard material panel.

1927
18.25 each

S106 Touring. Center Rear Body Panel. 1926-27 174.95 each
S109 Touring, Back of Front Seat. This is the panel to which the backrest spring fastens 1926-27 294.95 each

Touring and Roadster Front seat heel panel. Panel that is directly behind your heel if you are sitting in the front seat.

1926-27 60.95 each

S121 Touring rear seat heel panel. Panel that is directly behind your heel if you are sitting in the rear seat.

S127A Touring front seat frame. This is the complete assembly that supports the front

seat spring cushion. 1926-27 120.95 each
S130 Rear seat frame, Touring, Complete assembly that supports the rear seat

spring. It includes the heel panel. no hump. 1926-27 299.95 each S130A Rear seat frame, Touring, curved style rear. No Hump. Complete as-

sembly that supports the rear seat spring. It includes the heel panel. 1926-27 299.95 each

Touring, rear set toe panel. Your toe rests on this part when sitting in rear of a

touring. 1926-27 96.50 each
S146A Front Door Rocker panels for Touring and Roadster. This rocker panel goes under the T5682F sill plate. 1926 54.50 pair

S153A Touring and Fordor Sedan rear corners, pair, This is the lower 5-6" inches of body panels, which is where they usually rust. 1926-27 36.95 pair

S156-DR Touring and Roadster Cowl patch panel, drivers side, bottom 6" of cowl between hood and door. 1926-27 27.95 each

S156-P Touring and Roadster Cowl patch panel, passengers side, bottom 6" of cowl between hood and door. 1926-27 27.95 each

Touring Center body patch panels, panel between front and rear doors on both sides of car, pair. This is the lower 5-6 inches of body panels, which is where they usually rust.

1926-27 60.95 pair


















S157

S157

S307RL	Roadster, Touring Front and Roadster Pickup side	outer Door 1926-27	Skin, Di 178.95	river's each
S307RR	Roadster, Touring Front and Roadster Pickup o	uter Door Sl	kin, Passe	nger's
	side	1926-27	178.95	each
S307TL	Touring rear outer door skin, driver's side	1926-27	164.95	each
S307TR	Touring rear outer door skin, passenger's side	1926-27	164.95	each
S400	Cross sills, roadster and roadster pickup, touring.			
	pan mounts to. It is a cross brace between the t	wo sides of t	the front to	back
	subframe.	1926-27	77.95	pair
TM-875-T	"T" SHAPED STRIP, molding used on back	of sedan 1	bodies be	tween
	rear and quarter panels, arched like body,	53 1/2" ste	eel strip,	2 per
	car.	1926-27	59.90	each

1923-1925 COUPE and SEDANS

S112	Coupe. Rear Center Panel Below Deck Lid	1924-25	60.95	each
S145C	Coupe trunk floor panel with hump for rear spring	1923-25	354.00	each
17549-COV	Rear Cross Member Housing Anti-Rattler for Tudor Sedans	. This is a h	ard cardl	board
	panel that covers the metal floor under the rear seat. This	panel was o	original t	to the
	cars when new.	1924-25	12.50	each
T8302	Tudor sill plates, steel, Ford script, overall length of 28-1/4".	This is the	part of th	ne car
	you step on when the door is open.	1923-25	89.95	pair
T8305	Coupe sill plate, steel, With Ford script, overall length of 23-1	/2". This is	the part of	of the
	car y ou step on when the door is open.	1923-25	81.50	pair
S146BR	Coupe, front door rocker, pair. This rocker pair	nel goes	under	part
	#T8301.	1923-25	125.95	pair
S146BRS	Sedan rocker panels under sill plate. This is the part of the car	ou step on	when the	door
	is open.	1923-25	124.95	pair
T8304	Sedan sill plates, aluminum Ford script. This is the part of the	car you step	p on whe	n the
	door is open. Due to variations among cars some fitting ca	n be expect	ed with t	these.
	Overall length is 20"	1922-23	109.95	pair
S307C-DR	Coupe driver's door patch panel, lower 6 inches of outer skin	1923-25	33.75	each
S307C-P	Coupe passenger's door patch panel, lower	6 inches	of	outer
	skin	1923-25	33.75	each

1926-1927 FORDOR, COUPE and TUDOR SEDAN

S106A	Tudor sedan. Center Rear Body Panel.	1926-27	174.95 each
S106B	Fordor, Center Rear Body Panel.	1926-27	162.95 each
S110	Coupe. Rear Center Panel Below Deck Lid	1926-27	60.95 each
S121A	Tudor sedan rear seat heel panel. Panel that is directly behind y in the rear seat.	your heel if 1926-27	you are sitting 78.95 each
S127C	Coupe front seat frame. This is the complete assembly that sup	pports the fr	ont seat spring
S131	cushion. Tudor sedan rear seat frame. Complete assembly that supports	1926-27 s the rear sea	96.95 each at spring cush-
	ion. It includes the heel panel.	1926-27	269.95 each
S142	Coupe, pan under front seat frame. X'ed reinforcement bead	1926	56.25 each
S143	Coupe, pan under front seat frame. Has offset stepped edge.	1927	60.50 each
45079AX	Touring, Roadster and Coupe. Panel that protects the pan used cardboard (used on part numbers S140 and S142). Stops to from rattling under the front seat. Reproduction of original	ools and sic	de curtain rods I material pan-
	el	1926	18.25 each
45079BX	Touring, Roadster and Coupe. Panel that protects the pan u	ander the fr	ont seat, hard


el. 1927 18.25 each
S127C S142 S143

cardboard (used on part numbers S141 and S143). Stops tools and side curtain rods

from rattling under the front seat. Reproduction of original cardboard material pan-













S131 **205**



NOTE: Please be sure to check that the piece fits correctly on your car before doing anything to it. Altered, painted or treated merchandise is not returnable. ALL returns require a Return Authorization Number and need to be returned ONLY to Lang's.

1926-	1927 FORDOR, COUPE and TUDOR SI	EDAN, Continued
54404	Rear Cross Member Housing Anti-Rattler, Fordor Sedans. This is a hard card-	
	board panel that covers the metal floor under the rear seat. This panel was original to the cars when new. 1927 13.25 each	54404 S144H
S144WH	Coupe trunk floor panel, complete with hump for rear spring. 1926-27 174.50 each	
S144	Coupe trunk floor panel. Without hump for rear spring 1926-27 120.00 each	
S144H	Coupe, center hump only, for over rear spring. 1926-27 42.75 each	
S144A	Coupe, trunk floor panel opposite battery. 1926-27 29.95 each	S144WH
S144RS	Coupe, rear sub-frame, (supports the trunk floor). 1926-27 78.50 each	
S145S	Fordor Sedan pan under rear seat frame, with Hump for spring 1926-27 114.95 each	
S153A	Fordor Sedan and Touring rear corner. This is the lower 5-6" inches of the above body panels which usually rust. 1926-27 36.95 pair	CIAADC
S154B	Rear quarter patch panels, Tudor sedan only, pair. 1926-27 54.95 pair	S144RS S144
S154C	Coupe, Rear quarter patch panels. This is the lower 5-6" inches of the body panels which usually rust. 1926-27 54.95 pair	
S156C	Coupe, Quarter patch panel, the 6" tall patch panel for between the door and rear fender. Pair for both sides of cars. 1926-27 61.95 pair	GISTA
S158	Coupe, Inner fender patch panels. For under rear fender on body. 1926-27 61.95 pair	S144A S153A
S160C	Turtle deck lid, Coupe outer skin only. 1926-27 222.95 each	
S160CSR	Deck Lid Skin Coupe Street Rod No Key Hole 1926-27 209.95 each	
S160P	Deck trunk lid keyhole and diamond patch. Roadster and Coupe 1926-27 14.95 each	S154B
S307E-DR	Coupe and Tudor driver's side, door patch panel, lower 7 inches of outer skin 1926-27 43.95 each	S156C S154C
S307E-P	Coupe and Tudor door patch panel, passengers side, lower 7 inches outer skin 1926-27 43.95 each	
S307ESL	Coupe and Tudor door patch panel. Panel from bottom of door to belt line on door, right side. 1926-27 110.95 each	S180
S307ESR	Coupe and Tudor panel from bottom of door to belt line on door, right side. 1926-27 110.95 each	S158
S307F-DR	Coupe and Tudor driver's side, lower inner skin 1926-27 24.95 each	
S307F-P	1	
S309D	Coupe Rear Body Corners Patches, 6 inch high, under deck lid. 1926-27 66.95 pair	
S341	Coupe & Tudor Header panel, Panel above the windshield 1926-27 91.95 each	S160C S160CSR
S400C	Cross sills, Coupe and Tudor Sedan. 3 Sills. 1926-27 92.95 set	
S401C	Coupe Trunk Rain Gutters. This sheet metal parts goes under the trunk lid on edge of the body of the trunk opening 1926-27 175.95 pair	S307E-DR
T8301	Coupe and Tudor Sedan DOOR SILLS, steel, Ford script, overall length of 23-1/2". This is the part of the car you step on when the door is open.	S307E-P
	Measure your old ones and compare them to the illustration. We have seen some variations in sill plates. 1926-27 109.95 pair	-
T8303	Fordor, aluminum, Ford script, set of 4, Rear sill plates are 19-3/4" long, and	T0202
	fronts are 23-3/4" long. This is the part of the car you step on when the door is open. 1926-27 156.95 set	S307ESL T8303
206	T8301 S341	S307F-DR S307F-P S400C

WOODEN MODEL T BODIES

These solid red oak bodies are similar to Martin Perry bodies. They are made to fit any 1909-27 Model T chassis. Bodies are completely assembled with optional black vinyl seats and tops, you have your choice of either 1, 2 or 3 seats. The side panels are made of mahogany plywood. The body is delivered in one crate with the sidepost and roof lowered for shipment. The crating charges are: 150.00 for the depot hack and canopy express wagon, and 100.00 for the open express wagon. However, you can pickup your body uncrated at the plant. Bodies are shipped by Motor Freight. Bodies require a 20% deposit with order and the balance upon shipment.

Four optional hardware sets - Not sold separately

WBODY-HW1	Standard - Cast Black	122.00
WBODY-HW2	Deluxe Fancy (extra nice) Heavy Cast Black	169.00
WBODY-HW3	Standard - Cast Brass	154.00
WBODY-HW4	Deluxe Polished Brass (extra nice) Heavy Cast	188.95

AVAILABLE OAK BODY STYLES

Depot Hack Body

DHBODY	Depot Hack Body - Oak	2355.00
DHBODY-A	Windshield frame, oak	75.00
DHBODY-B.	Dashboard - firewall - plywood	60.00
DHBODY-C	Two Upholstered Seats and seats boxes	480.00
DHBODY-D	Varnished	300.00
DHBODY-E	Vinyl and trim for roof	120.00

Open Wagon Express Body

OPENEX	Open Wagon Express Body - Oak	1,890.00
OPENEX-A	Windshield frame, oak	82.00
OPENEX-B	Dashboard - firewall - plywood	67.50
OPENEX-C	One Upholstered Seat and seat box	251.00
OPENEX-D	Steel Windshield brace rods	79.00
OPENEX-E	Side irons	56.00
OPENEX-F	Tail gate irons	68.50
OPENEX-GF	Tail gate hardware, flat	90.00
OPENEX-GR	Tail gate hardware, round	98.00
OPENEX-H	Varnished	199.95

Canopy Express Wagon

Canopy Express Wagon - Oak	2355.00
Windshield frame, oak	75.00
Dashboard - firewall - plywood	60.00
One Upholstered Seats and seats boxes	240.00
Varnished	300.00
Vinyl and trim for roof	120.00
	Windshield frame, oak Dashboard - firewall - plywood One Upholstered Seats and seats boxes Varnished

ADDITIONAL ACCESSORIES - Not sold separately

		1
WBODY-ACCA	Jump seats, backs, seat boxes and irons	400.00
WBODY-ACCB	Fender brackets	99.00
WBODY-ACCC	Gauge bracket	40.00
WBODY-ACCD	Windshield brackets	35.00
WBODY-ACCE	Masonite hood former	55.00



DHBODY



OPENEX



TON TRUCK OWNER'S MANUAL & PARTS LISTS

Model T Ton Truck Chassis and Body Parts List, 14 pages, fully illustrated.

TT1-CD	Model T Ton Truck Chassis and Body Parts List, as above but on a CD-ROM. 17.95
FSLTT	Ford Truck. This small foldout brochure from Ford Motor Co. advertises the economy
	and efficiencies of Ton Trucks. 6.95
T19	Ford Manual "For Owner's & Operators Of Passenger, Pickup & Truck Model T's"
	Reprint of the book that came with 1920-1926 T's when new. Contains informa
	tion on operation and maintenance in question and answer form. Also has a list o
	the production numbers. 64 pages, many black and white illustrations. 7-1/2' 2
	5" 17.95

FSL25 The Universal Car in Business and Service, 1917 Pictures of the one-ton truck, plus commercial bodies. Illustrated, 56 pages

NOS, NEW OLD STOCK!

TT1

We have a limited supply of original Ford stock parts, never used. We have marked these items NOS.

TON TRUCK REAR AXLE GASKETS and NUT

100TT-GS	TT Rear axle gasket set	1918-27	15.95 set
1003	NOS TT Axle housing bolt, 13 per truck, Limited Stock	1918-27	3.00 each
1003B	TT Axle housing bolt castle nut, 13 per truck	1918-27	.70 each
1012	NOS TT Axle housing drain plug, Limited supply	1918-27	3.00 each
1015	TT axle shaft nut, castellated	1918-27	5.25 each

TT REAR AXLE BEARINGS and SLEEVE

1019	Axle shaft outer roller bearing, 2 per truck	1918-27	58.95 each
1020	Axle shaft outer roller bearing sleeve, right or left. This has no	o dimple and	needs to be
	drilled for grease cup,	1918-27	26.95 each

TT SLEEVE PULLER

2509SPTT Sleeve puller for TT, installs and removes sleeves 1918-27 22.75 each

TT AXLE HOUSING CAP SET and SEALS

1021-2-3	TT axle housing cap set, 2 caps, felts and washers.	1918-27	34.75	set
1021-39	Ton truck axle and drive shaft felt set, 3 pieces	1918-27	5.25	set
1023	TT housing cap retainer washer. Holds felt washer in place.	1918-27	5.95	each
1026N	Ton Truck rear axle inner oil seals. Steel cup and washer	with modern	style neo	prene
	seal. Goes inside the outer bearing.	1918-27	37.95	set

TT DRIVE SHAFT PARTS

1029	NOS TT differential gear case bolt, 8 per truck, Limited Stock	1918-27	3.00 each
1030	TT differential gear case bolt nut, 8 per truck	1918-27	.70 each
1031	Ton Truck differential gear lock rings for axle shaft. The	ese half circle	e lock rings
	hold the differential axle gear onto the axle shaft. 1	pair per axle,	2 pair per
	car.	1919-27	4.95 pair
1037	Ton truck drive shaft tube flange gasket	1918-27	5.50 each
1046	TT differential worm bearing	1918-27	62.50 each
1047	TT Worm roller bearing retainer	1918-27	5.95 each
1049	TT Worm roller bearing housing screw. NOS, Limited supply	1918-27	4.50 each
1053	TT Worm thrust bearing retainer. NOS, Limited supply	1918-27	5.00 each



















208

Order Phone 9-5:30 EST 800-T-PARTS-1 (800-872-7871)

1054	TT Worm thrust bearing retainer nut	1918-27	5.25 each
1055	NOS TT Worm thrust bearing pin, Limited supply	1918-27	1.50 each
1074	TT Rear radius rod bolt, front, one per truck.	NOS,	Limited sup-
	ply	1918-27	6.00 each
1075B	TT Rear radius rod bolt castle nut	1918-27	1.25 each
1076	TT Drive shaft housing front bushing, Brass	1918-27	89.95 each

1054 1075B 1076 1098

TT PERCH NUT

TT Spring perch castle nut 1918-27 5.25 each

TT EMERGENCY BRAKE

	1069			~
1057-8	Ton truck emergency brake lining set, with rivets	1918-27	59.95	set
1058	TT brake lining tubular rivet (40 per truck)	1918-27	.17	each
1058S	TT brake lining tubular rivet set (40 per truck), Set of 40	1918-27	5.95	set
1059	Ton Truck emergency brake shoe return spring, 2 per truck the spring only, the shoe is not being reproduced), 2 per truck the spring only, the shoe is not being reproduced.			his is each
1060B	TT Brake shoe bolt castle nut	1918-27	1.25	each
1061	NOS TT Emergency brake expander, bead blasted. 2 per ply	er truck. NOS, 1918-27	Limited 39.95	_
1062	NOS TT Emergency brake expander lever, bead blasted. 2 ply	per truck. NOS 1918-27	, Limited 19.95	_
1064	NOS TT Emergency brake expander adjusting collar, bea Limited supply	d blasted. 2 pe 1918-27	er truck. 16.95	
1066	Ton truck brake cam lever pin, set of 2. Must be shortened t	to fit 1918-27	.60	set
1067	NOS TT Brake expander link, links between brake expandshoe. 4 per car., limited supply.	der cam #1061 1918-27		brake each
1069	Ton truck emergency brake rod, exact reproduction, best quelevis end	uality, made in 1 1918-27	USA, sta 84.50	
2566RST	Rivet setting tool for Ton Truck brake band rivets. This p while you apply pressure to set the rivet into the lining a it allows you to hit the back side of the pliers with a h brake bands and other tubular rivets.)	and band. For a	dded lev	erage 7 cars





ROCKY MOUNTAIN BRAKES FOR TT

Set uses your original brake drums which are not included. Shipped assembled. This braking system is located on the rear hubs and is activated by only slight pressure on the brake pedal. The kit comes with an equalizer, which mounts on the emergency brake controller shaft and allows you to use these brakes by either pushing down on the brake pedal or pulling back on the emergency brake handle. Also included is an EZ Adjust slider, a sliding clevis with a spring that attaches to the brake pedal. It eliminates the fine line between neutral and braking. Also with this new slider the brake pedal will no longer move with use of parking brake. The long brake rods that connect the equalizer to the brakes are also included. Optional brake pedals are listed below.

RMB3 Rocky Mountain Brakes with equalizer fits all ton trucks. 794.95 set

RMB-PED3 Brake pedal and shaft, for rocky mountain brakes. Pedal has an extension on bottom to engage brakes. Pre-assembled with new shaft (part #3435) 1917-25 129.95 each

RMB-PED4 Brake pedal and shaft, for rocky mountain brakes. Brake pedal and shaft, with wide pedal 1926-27 129.95 each

P1067 TT truck, Ruckstell thrust washer, fibre 1918-27 9.40 each





Used and NOS Parts Call for Availability



Technical Support 978-939-5500

209

TON TRUCK HUB WHEEL PULLER

2800WPTT Ton Truck Rear wheel puller with center bolt. Reproduction of original Ford tool. Prevents damage to axle threads. Screws onto the hubcap threads, the center bolt then threads down against the axle shaft and keeps outward pressure on the hub while you turn the center bolt with a wrench.

1918-27

96.95

each

TT HUB CAP and RIM BOLTS

2819T	Ton truck rear hubcap, chrome plated. (Front hubcaps used	on TT trucks a	are the same as
	the wood wheel caps used on cars)	1918-27	14.95 each
1108B	TT truck rear rim bolt for 23" rims, coarse thread, grade 5	bolt (for use	with nut Part#
	1108D)	1918-27	4.20 each
1108C	TT truck rear rim bolt, 7/19 x 20 fine thread. Will only wor	k with origina	al wheel clamp
	with built in rim nut which is not being reproduced yet	1918-27	4.25 each
1108D	TT Demountable rim nut, coarse thread	1918-27	4.95 each
1114	Ton truck rear wheel hub bolt and nut, (6 per wheel).	1918-27	6.95 each
2848	Demountable rim bolt NUT, cadmium plated. 4 per wheel, 1	6 per car. The	ese special nuts
	have tapered shoulder where they press against the rim lu	g. 1919-27	1.85 each

TT RIM CLAMP

1107C TT Rim clamp, For use on the 20" rear wheels on Model TT ton trucks. This clamp holds the rim to the steel fellow of the wooden wheel. 6 per wheel.

NOTE: Does not fit Kelsey wheels 1924-27 17.95 each

TT AXLE HUB KEY

TT rear axle hub key, Tight fitting keys, will prevent damage to axle key way. (2 required per truck) NOS., Limited supply 1918-27 4.95 each

TT REAR TIRES and TUBES

2340-24	Tire iron, 24" long, for changing clincher tires.		36.50	each
TIRE5B	23 X 5.00 (32 X 4-1/2) Lucas tire, black	1918-24	234.00	each
TIRE5BG	23 X 5.00 (33 X 5) BF Goodrich Cord blackwall tire	1918-24	318.00	each
TIRE5	20 X 600 Lucas tire, black	1924-27	159.00	each
MT7	20×6.00 tube, metal stem, for wood wheel.		32.95	each
MT8	23 X 5.00 tube, metal stem, for wood wheel.		52.95	each

NOTE:	"HARDWARE for METAL STEM TUBES" on page 40
RF4	20" Rim flap for TT Ton Truck, 5" wide heavy rubber band greatly increases
	the life of the inner tube. (20" X 5" flap) 35.95 each
RF2	23 X 5.00 Rim flap (32 X 4-1/2) TT Ton Truck rim flap, 23" X 4 1/2" heavy
	rubber band greatly increases the life of the inner tube. 29.95 each
RSH4	20 X 6.00 tube, rubber stem, (30 X 5). For 20" split rim Ton Truck wooden
	wheels. Use with RF4 rim flap. 44.95 each
RSH5	23 X 5.00 (32 X 4-1/2) rubber stem tube, Use with RF2 rim
	flap. 36.95 each

TT FRONT SPRING, 1926-27

3800CL7	Front spring, seven leaf, high arch, "clip end" spring. 1918-25 209.95 each
3800CL9	Front spring, nine leaf, high arch, "clip end" spring, Ton truck
	only. 1925-27 209.95 each
1162	Front spring tie bolt nut, for on 9 leaf TT front spring 1926-27 .20 each
1166	Crankcase Front bearing and spring clip nut, for use with 9 leaf front TT
	spring. 2 per car 1926-27 1.25 each

TT REAR AXLE SPRING

3824TT	Rear clip nine leaf springs, clip end for Ton Truck.	1918-27	525.00	pair
3847BTT	TT front spring clamps, set of 2. Heavy duty.	1918-27	29.95	pair
1088	NOS TT Rear spring clip, U-bolt, 2 per truck, bolts	s through re	ear cross	mem-
	ber to mount rear spring. Limited supply	1918-27	25.00	each











E5 TIRE5B TIRE5E















FLOORBOARDS, TON TRUCK

Hardwood floorboards are exact copies of a set of originals. These boards use three metal brackets to fasten them together. Order part#3626BR if you need to replace yours.

Ton Truck Closed Cab Floorboards

3626CCA	Floor board set, plywood	1924-25	114.95
3626CCAH	Floorboard set, hardwood	1924-25	149.95
3626CCB	Floor board set, plywood	1926-27	114.95
3626CCBH	Floorboard set, hardwood	1926-27	149.95

Ton Truck Open C-Cab Floorboards

3626COA	Floor board set, plywood	1924-25	114.95
3626COAH	Floorboard set, hardwood	1924-25	149.95
3626COB	Floor board set, plywood	1926-27	114.95
3626COBH	Floorboard set, hardwood	1926-27	149.95

CLOSED CAB



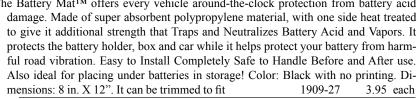




3626BR Floorboard joining bracket. This steel bracket is used to hold together the two floorboard pieces that form the angle by the bottom of the pedals. Used on closed cars and trucks. Steel. Three per car.

T BATTERY CARRIER

5047B-TT	TT battery to switch cable support with grommet	1918-27	9.45	set
5150TT	Battery carrier TT Ton truck, Steel. Three piece battery carrier.	1918-27	41.75	set
5152TT	Battery hold down brackets. These are excellent reproduct truck battery brackets. They mount on the running board be ning board and the frame and hold the battery down in the 5150TT). The battery hold clamps (Part# 5152 or 5152B) the ets.	rackets betw he battery c	veen the rearrier (P	run- art#
5152	Battery hold down clamps	1918-23	7.50	set
5152B	Battery hold down clamps	1923-27	7.50	set
BAT-MAT	The Battery Mat TM offers every vehicle around-the-clock pro	tection from	battery	acid



BAT-WASH Battery terminal washers. Chemically treated to prevent corrosion and help improve battery efficiency 1918-27 2.55 pair

TT TAILLIGHT LENS

6484DXR TT red taillight lens, for model "O" oil taillight,2-1/8" diameter 1924-7 7.95 each

TT DOOR

7023TT	Door handle, outside, TT closed cab, cast aluminum,	not polished	(Ford	part
	#TT12628X)	1925-27	22.50	each
7023TT1	Door handle, inside, closed cab, cast iron, not polished	1925-27	22.50	each
TT12583	TT closed cab door bumper set	1925-27	23.50	set
5679-80RK	Door latch repair kit, coupe, tudor, TT closed cab.	Includes all	the sp	rings
	and rivets needed to repair both the drivers and pas	ssengers side	door	atch-
	es	1926-27	17 95	each

TT CLOSED CAB DOOR LIFT STRAPS

10423-TT Window door lift strap, black leather straps with nickel eyelets. Used to lift and lower the glass in TT Closed Cab steel door windows. 42.95 pair



Technical Support 978-939-5500







5152TT

3626BR









10423-TT

Used and NOS Parts Call for Availability



TT WINDSHIELD

78207	Windshield frame, steel, TT Open C-Cab.	1924-27	255.00	set
7824TT	TT Closed Cab windshield frame screw and sleeve set.	4 used to	hold the	bot-
	tom of the lower frame to the cowl and 4 hold the upper	frame glass	clamps.	8 per
	truck	1924-27	2.25	each
78506	Windshield glass channel, brass, TT Open C-Cab.	1924-27	115.50	set
7803TT	TT Open C-cab windshield filler blocks, aluminum, not drilled	. 1924-27	21.75	set

78207 C-CAB 78207 24 188/69 01 38-1/2"

TT SIDE CURTAINS 1924-1927

TTSCROD C-Cab curtain support irons, These rods slide into the holes on the top edge of the front doors and form a frame for the side curtains. (This does not include curtains see part#

TTSCDR for drawing on to make your curtains.)

226.95 set

TTSCDR

C-Cab Side Curtain Drawings. Patterns to make your own side curtains.

10.95 each

TTSCSC

C-Cab Stowage Clip set. These are the clips that attach to the inside of the roof and hold the side curtain and rod assemblies when they are not being used.

78.95 each



TT TOP COVERING KIT and TOP WOOD

RCK1TT27 TT top covering kit, includes original style material, padding, all trim and fasteners needed for installation and instructions. USA top quality. 1918-27 97.95 **TWKTT** TT Open C-Cab top wood kit. Includes all the wood above the door openings. Hard-354.95 wood. No hardware or instructions included. 1924-26 CBR-TTF Front corner brackets. Used to bolt together the front corners of the wooden 1924-27 59.95 pair roof. CBR-TTR Rear corner brackets, as above. 1924-27 38.75 pair



TT OPEN C-CAB TRUCK UPHOLSTERY

UCC725	TT Open C-Cab, seat upholstery kit, Black vinyl	1924-25	245.95	kit
TS7062	TT Open C-Cab Front cushion seat spring, drivers	1924-27	65.25	each
TS7063	TT Open C-Cab Front cushion seat spring, passengers	1924-27	65.25	each
TS7064	TT Open C-Cab Front backrest seat spring	1924-27	130.50	each



TT CLOSED CAB UPHOLSTERY

UCC627	TT Truck, Closed cab, seat upholstery kit, black vinyl	1925-27	210.95	kit
TS7020	Closed Cab Ton Truck Front cushion spring, drivers side.	1925-27	111.00	each
TS7021	Closed Cab Ton Truck Front cushion spring, passenger's side.	1925-27	111.00	each
TS7022	Closed Cab Ton Truck Front backrest seat spring.	1925-27	102.00	each





TS7021 TS7022 TS7020

TT SEAT BACK RETAINER

TT Open C-Cab Seat back retainer for metal back. This metal strip keeps the backrest attached to the back panel.

1924-26 47.95 each
TT Open C-Cab Seat back retainer for wood back. This metal strip keeps the backrest attached to the back panel.

1924-26 55.50 each



STT200

TT TOP TRIM STRIPS

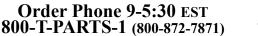
TT Open C-Cab top trim metal strips. 4 piece set. These strips trim the edges around the outside top cover material.

1924-26 77.95 set


TT C-CAB SEAT FRAME and TOOL TRAY

NOTE: Delivery time for these sheet metal parts vary. Please call customer service for more information.

STT200	TT Open C-Cab Seat riser frame, complete	1924-26	420.95 each
S200T	TT Open C-Cab Tool Tray for under the seat	1924-26	54.95 each







TT OPEN C-CAB SHEET METAL PARTS 1924-26

•				
S307T-DR	Door patch panel, driver's side, lower 6 inches, outer skin 1924-26	42.95 each		
STT201	TT Open C-Cab Window panel, center rear panel with oval window	194.95 each	1000	1000
STT202	TT Open C-Cab Lower center rear panel, below window panel (Additional surcharge) 1924-26	\$50 shipping 194.95 each		
STT203	TT Open C-Cab quarter side panel, Upper C shaped panel, driver's side	237.95 each	THE REAL PROPERTY.	
STT204	TT Open C-Cab quarter side panel, Upper C shaped panel, side 1924-26	passenger's 237.95 each	STT211L	STT211R
STT205	TT Open C-Cab Lower rear quarter panel, from door back, below c-cab side er's side 1924-26	de panel driv- 56.95 each		
STT206	TT Open C-Cab Lower rear quarter panel, from door back, below c-cab sie senger'side 1924-26	de panel pas- 46.95 each		
STT207	TT Open C-Cab Cowl quarter panel, from door forward to firew side 1924-26	vall, driver's 56.95 each	ST12	2056X
STT208	TT Open C-Cab Cowl quarter panel, from door forward to firewall, side 1924-26	passenger's 56.95 each		
STT209	TT Open C-Cab Floorboard supports, pair 1924-26	54.95 pair		
STT210	TT Open C-Cab Armrest sheet metal 1924-26	109.95 pair	PBED5TT	
STT211	TT Open C-cab door outer skin patch, lower 6", pair 1924-26	54.95 pair		CONTRACTOR OF THE PARTY OF THE
STT211L	TT Open C-Cab Door Skin, Drivers Side. This is the full skin panel for the door. 1924-26	outside of the 139.95 each	S307TA	S307T-DR
STT211R	TT Open C-Cab Door Skin, Passenger's Side. This is the full skin panel for of the door. 1924-26	or the outside 139.95 each		S307T-P

TON TRUCK PICKUP BED PARTS

Express Pickup Bed Front Panel, this panel is used on both ton truck open cab ST12056X and closed cab bodies. 1924-27 259.95 each PBED5TT Ton Truck pickup bed strips, steel, complete set of 5, Not drilled for bolts, 7'3" long.. For steel pickup bed with wooden floor. 1924-27 168.00

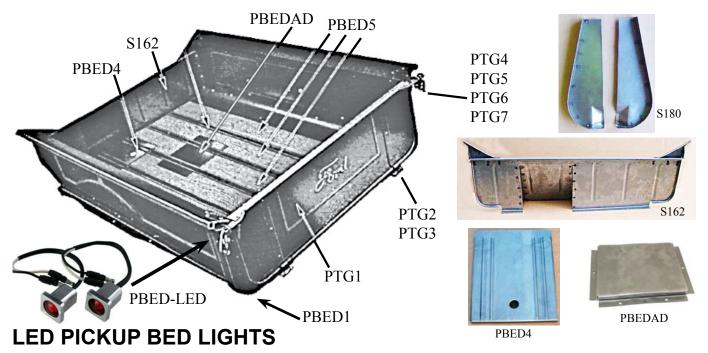




TT CLOSED CAB SHEET METAL PARTS 1924-27

S307T-DR	Door patch panel, driver's side, lower 6 inches, outer skin	42.95	each	
S307T-P	Door patch panel, passengers side, lower 6 inches, outer skin	42.95	each	
S307TA	Access panel for door, covers window regulator, TT, 1 per door	29.95	each	
S307TS	TT Closed Cab door skin, from bottom of door belt line molding.	97.95	each	
STT220	TT Closed Cab Rear lower cab panel	54.95	each	
STT225	TT Closed Cab Truck rear lower corner patch panels, 5"	54.95	pair	
STT230	TT Closed Cab center rear panel (below window).	169.95	each	
STT330F	TT Closed Cab Rear Window Frame only	54.95	each	
STT240	Tool Tray Under Seat, Closed Cap Truck.	67.95	each	
STT250	TT Closed Cab cowl patch panels, part between door and hood.	42.95	pair	
STT260	TT Closed Cab Seat frame sides	114.95	pair	
STT270	TT Closed Cab, Complete seat frame	365.95	each	





PBED-LED Tail lights for pickup bed, Bright LED light set. Can be used as either running lights, stop lights or directionals, but not for combined uses. Slide these lights into the square portion of the top outer edge on the side of you pickup bed and seal in place with gasket sealer any silicone sealer. The wires fish through the front square opening of the bed side. They can be used with either 6 or 12 volts systems. 1925-27 114.95

ROAI	DSTER PICKUP BED PARTS			
S162	Pickup box front panel. Original style with battery cut-out, die-stamped brackets, steel	1926-27	7 174.95 each	1
S180	Roadster pickup bed filler, part that goes between the pickup bed and back of roadster move your turtle deck	body to fill in the spac 1926-27	•	
PBEDR	Rear U-channel repair kit, includes only the center portion of the U-channel which can be For steel pickup bed with wooden floor.	be welded in place, also 1925-27		
PBED1	Rear U-shaped channel support and stake pocket assembly This is the piece that commonly rusts out first on pickup beds because it collects dirt and was ter. 1925-27 249.95 each	- /////		
PBED2	Cross support for rear floor board, Z-shaped pan. Supports floor between tail gate and wood. 1925-27 27.75 each			
PBED3	Pickup bed steel strips cross channels. These strips run crossways under a metal pickup bed. One pair per car. Have correct square hole pre-drilled. 1926-27 115.95 pair	- サマインティングライクング		
PBED4	Battery access door, (COVER PLATE) , covers the battery hole in floor of pickup bed. 1925-27 54.50 each	THE PERSON NAMED IN A PARTY OF THE PARTY OF		P
PBEDAD	Steel center bed plate. Mounts over the rear spring cross member to allow clear ance. 1926-27 46.95 each		PBED7	
PBED5	Pickup bed strips, steel, complete set of 4, have correct square bolt holes, two long ones and two short strip, These steel strips are used to hold down the wood			
	en boards in pickup bed. Two strips are 53" long and the other two are 44-1/8 long. 1926-27 74.95 se		PBED9	
PBED6	Bed floor and steel strip mounting bolt set 1925-27 12.95 each			
PBED7	Rivet set, complete set to assemble pickup bed 1925-27 10.95 se		n man	
PBED8	Stake pockets for steel pickup bed, die formed steel 1925-27 109.95 pair			
PBED9	Stake pocket cover for pickup beds, 4 per car 1925-27 7.75 each			
PBED10	Subframe, for steel pickup bed steel. These are the three pieces on the bottom of the bed that bolt it to the roadster turtle deck base 1925 325.00 se			
PBED11	Fender bracket reinforcing plates for 1925 Pickup bed rear fender bracket. These are the		PBED11	
	plates that mount inside the bed. 1925 59.95 pair			
PBEDFB	Pick-Up bed rear fender brackets. These brackets are for the original Model T stee			
214	pick-up beds. They screw into the castings that are riveted to the sides of the bed. 1925 79.95 pair		PBEDFB	

PICKUP BED TAILGATE and PARTS







PTG1	Tail gate, with hinge bracket, Ford script, steel	1925-27	299.95	each
PTG1NS	Tail gate, with hinge bracket, No Ford script, steel. This is roadster pickup bed.	correct for 1925	an early 299.95	
PTG2	Tail gate hinge brackets, mount to bed, 4 piece set	1925-27	19.95	set
PTG3	Tail gate hinge bolt and nut, special bolt used to mount the per car.)	tail gate, (2 1925-27		uired each
PTG4	Tail gate chain bracket, special bracket that attaches tail gate hook attach to this bracket to hold tail gat car.)		require	
PTG5	Tail gate chain. (2 required per car.)	1925-27	3.95	each
PTG6	Tail gate chain cover, black cobra grain material	1925-27	9.95	pair
PTG7	Tail gate top lock link, used to attach chain to bra closed, the link should be welded closed after insta car.)		require	gate d per each
PTG8	Tail gate chain hook. (2 required per car.)	1925-27	5.25	each
3660DP	Pickup drop tail lamp bracket	1925-27	64.50	each









PICKUP BED, WOODEN

PU-BED

Wooden pickup bed for Roadster, unfinished. Quality copy of original accessory bed that was used on roadsters. Just remove the turtle deck and bolt this in its place to make a sharp little truck. All mounting hardware and brackets are powder coated black and included in kit, complete instructions. Supplied in kit form for easy ship-1913-25 750.00 each ping.

PU-BED2627 Wooden pickup bed for Roadster, unfinished. Same as above except fits only 1926-27 1926-27 829.95 each

FB2 Roadster Pick-up Body Plans. Reprint of sales folder with plans to make a wooden pick-up bed for a Model T Road-1913-25 10.50 each ster.



PU-BED PU-BED2627



HARDWARE FOR WOODEN PICKUP BED

WBED1 Tail gate fastener, malleable iron, 4 pieces, for both sides of tail 1909-27 16.95 gate. 1909-27 WBED3 Spring latch for tailgate, spring steel with malleable iron end. 23.95 pair CLEVELAND-HW Cleveland Hardware Co. Truck Body Forgings Plans. This is a copy of the No. 15B Catalog of Truck Body Forgings. The neat part of this catalog is that it includes dimensional drawings of all the parts they sold for Model T wooden bodies for both car chassis and Ton Trucks. Fully illustrated. 78 pages. 9.95 each



Truck Body Forgings



CLEVELAND-HW

FIREWALL FOR WOODEN BODIES

Firewall for Wooden Bodies. This wooden firewall is designed to bolt directly to the stock steel firewall that holds your hood. It allows you to mount a steel 1917-22 windshield (Part# 78204) to the firewall. Unfinished. For use with low firewall and low radiators. 1917-23 150.00 each

Used and NOS Parts Call for Availability



Technical Support 978-939-5500

WOODEN BODY REAR SPRING

3824CL10 Rear clip ten leaf springs, clip end for depot hack or heavy wooden 1917-27 450.00

WOODEN WINDSHIELD

3636DP Depot hack wood firewall to windshield brackets, with oil side light mounts, for use with 1917-22 open car windshield, part# 78203 1917-27 142.95

7818-19W Windshield Hinges for Wooden Windshields. Used on depot hack and wooden truck bodies with wood framed windshield. Stamped steel, Powder Coated 1909-27 115.00 each

WOODEN BODY IGNITION SWITCH PANEL

INST-PAN Instrument panel for depot hack, truck, and wood bodies. Mounts on the dash, and hold the ignition switch, part# 5012. Powder coated black. 1919-25 48.95 each

Ignition switch assembly with 2 keys, black, (ammeter not included). Mounts on dash or 5012 in part# INST-PAN 1919-25 72.95

WOODEN BODY SIDE LIGHT BRACKETS

3655DE Side lamp brackets, wooden truck or depot hack, pair. 49.95 pair

SNOWMOBILE PARTS

SM-ST Snowmobile step, cast aluminum, block letters on top spell "SNOWMOBILE", Mounts to the side of the frame. Two steps per car 375.00 each

SM-BB Snowmobile battery holder bracket, cast aluminum, mounts to the side of the frame, set up to be used with battery box 175.00 each

FORDSON PARTS

F1884 Fordson air washer cap, also used on transmission oil filler and oil pan filler, 4 per trac-1919-38 37.50 each 3250FS Fordson magneto field coil, rebuilt, must have your coil first to rebuild 219.95 each Tail pipe bracket. 1917-38 26.95 each S666 S664 Clamp. 1917-38 25.75 each 1917-38 70.00 each S665 Exhaust pipe.

HASSLER SHOCK PARTS

HB-FT Hassler bolt, with grease cup, front. Measures 3" from under the head. 44.95

HB-RR Hassler bolt, with grease cup, rear. Measures 3-5/8" from under the head. NOTE: Some Hassler sets used this longer bolt in front and rear. 44.95 each

Hassler installation tool, compresses spring 49.95 HAS-T each 1865HAS Hassler shock absorber plate 6.95 each



1865HAS





1906-09

NRS-BOD 1906-07 ROADSTER BODY

Complete wood body, uses your hardware, Made to order

HB-FR call for price.

NRS BODY PLATES

1865-3-5 Body plate for 1903-05 Fords. Brass plate, reads Ford Motor Company, De-1909-05 6.00 each Patent Plate early ford, Used on Models N R S and early 1909 Model 1865-6-8

T. NRS HEX NUTS

Hex nut, special nut, 3/8" - 16tpi - 5/16" thick - 19/32" across flats. This same nut is used in several places on NRS fords. 45 per 1906-08 2.60 each car.



14.95 each











5012













1865-3-5



NRS BRAKES and WHEELS

2566AQ	Brake shoes set, cast iron shoes with heavy lining. NEW ing increases your braking power. This improved repro		
	ity.	1906-25	80.95 set
2570B	Brake shoe spring, 4 per car	1906-08	.95 each
2819	Brass hubcap, block script FORD	1906-08	15.25 each
2819S	Brass hubcap, block script FORD, set of 4	1906-08	59.95 set
2825E	Hub bolt, front or rear, 5/16" shaft, round head,	with no	square under
	head.	1906-10	5.95 each
2825EN	Hub bolt nut, 5/16", 6 per wheel.	1906-10	2.85 each
NOT	E: N. R. and S. Fords can use "TIMKEN ROLLER REARING	S SETS" or	n nage 33

NOTE: N, R and S Fords can use "TIMKEN ROLLER BEARINGS SETS use with the thinner spindle washer part# 2709E

2843-NRS 28 X 3 NON-DEMOUNTABLE clincher rim, Model N and R, for use with non-demountable wood felloe wheels, American made, Excellent Quality Reproduction -NO Sharp Edges to Cause Tire Bead Cut!!

Clincher Rim, 30X3 NON-DEMOUNTABLE, for use with non-demountable wood felloe wheels (also used on Model S and S-Roadster), American made., Excellent Quality Reproduction - NO Sharp Edges to Cause Tire Bead Cuts!! 1907-18

NRS TIRES and TUBES

NOTE: Tires and tubes for Models N, R and S are listed under "TIRES & Lang's Tech Tip" on page 38.

NRS GAS TANK PARTS

2902NRS	Sediment bowl (bulb) for gas tank, brass	1906-08	66.95 each
2907	Stopcock, fuel line shut off, brass, excellent quality	1906-08	58.95 each
2910	Gas feed pipe pack nut, brass, used with felt packing, car.	part# 2913 for 1906-08	seal, 2 per 1.75 each
2913	Gas feed pipe felt, used as packing to prevent leaks with	part# 2910 pac	k nut. 2 per
	car	1906-08	.65 each

NRS STEERING

2844

3511B	Steering wheel nut, brass, high crown	1906-08	8.50	each
3513MB	Bolt set for mounting steering column to firewall. Brass oval	head screws,	washer	s and
	nuts. 12 piece set.	1906-08	16.95	set
3517-19	Steering gear drive pinion and 3 pinion gears, 4 piece	1906-08	56.95	set
N839	NRS Steering gear bracket wood block.	1906-08	7.95	each
3544	Steering bracket felt washer	1906-08	.50	each

NRS FIREWALL

3634NR	Model N and Model R firewall (dash)	1906-07	99.95 each
3634SR	Firewall, 1908 Model S roadster	1908	99.95 each

NRS SPRING and CRANK

	or runto and ordant		
3800	Front spring, tapered leaf, with bushings and spring clamps	s, excellent re	eproduction of
	original spring	1906-08	225.00 each
N181	Front spring clip (U-bolt) threaded. (Please send inside leng	gth of U-bolt	legs when or-
	dering.)	1906-08	37.50 each
N191	Rear spring clip (U-bolt) threaded. (Please send inside length	of U-bolt leg	gs when order-
	ing.)	1906-08	45.70 each
3817	Brass shackle oiler, for early cars, 1/8" pipe thread	1906-08	7.50 each
N486	Starting crank ratchet.	1906-08	125.00 each

Used and NOS Parts Call for Availability



Technical Support 978-939-5500

3800

217



















N486

NRS 1906-09 BRASS RADIATORS

The Model N was introduced in 1906. Built to compete directly against the curved dash Oldsmobile, Ford produced some 7,000 in 1906 and ended the year as the nation's leading auto producer. As the Model N evolved into the Model R and Model S, the radiator evolved as well. Some Model N, R and S radiators used cores constructed of spiral fins on copper tubes, part# 3926NRS-SF, and some used the more conventional brass seamed tubes on 1" centers, part# 3926NRS. These radiators have the earlier Ford "winged" script on top tank, a three part brass top tank and have the water pump in the core. Includes 10% Ford licensing fee. Handcrafted in the USA.

Brass round tube radiator, 4 row, 1/4" round copper tubes 1906-08 3923NRS 3923NRS-SF Model R, and Model S brass radiator with core constructed of 3/8" Round copper 1906-08 tubes with spiral fins call on price

3926NRS Radiator cap for N, R, and S. Nice quality solid brass cap 1906-08. Requires some polishing for show. 1906-08 79.95 each

3926FN-NRS Model N, R, and S radiator solid brass filler neck for 1906-08 nice quality, ready to solder onto your original radiator. Requires some polishing for show. NOTE: Not all original caps fit this neck (as a result of wear) we suggest you also buy a new cap Part# 3926NRS. 1906-08 49.95 each

NRS HOOD

NRS-FEND Fenders, special order only, duplicates of original 1906-08 fenders

Call on price and availability.

NRS HOOD

Hood for N, R, and S - Special order only, there were originally several different lengths of these hoods depending on body style. Also the door location varies according to exact placement of carburetor and oiler. State year and style and indicate placement of doors and overall length of hood when ordering.

4060NRS-N	Hood with No doors, using your original doors.	1906-08	Call on price
4060NRS-2	Hood with two doors	1906-08	Call on price
4056-7NRS	NRS Hood shelves, wood, made to ford's original	specifications,	excellent qual-
	ity.	1906-08	89.95 pair
4053	Hood clip spring only.	1906-08	.60 each

NRS MOTOR PARTS

3023NRS	Piston ring set, for N, R, and S aluminum pistons	1906-08	84.95	set
N438-440	Timing gear set, bronze and steel.	1906-08	181.95	set
3066B-NR	S Manifold stud nut 19/32	1906-08	4.50	each
N468	Side water connection elbow (rear cylinder).	1906-08	99.95	each
3980	Steel plug, 2 used on transmission, 2 on front spring shackles a	nd 2 on rear	spring s	hack-
	les.	1906-08	.50	each

NRS TRANSMISSION BANDS

3416NRS Kevlar band lining set, with rivets 1906-08 113.50

NRS TRANSMISSION

N601	Transmission frame (356 T6 aluminum). Fully ma stall.		ready to 2,850.00	
N607	Transmission to frame wood block, pair.	1906-08	10.75	pair
N614	Transmission high speed cone.	1906-08	184.95	each
N663	Transmission reverse plate (no gear).	1906-08	625.00	each
N667	Transmission gear case drum (no gears)	1906-08	1250.00	each
N669	Transmission brake plate.	1906-08	1250.00	each
NTGS	Complete set of transmission gears. (6 pieces). Includes: Slow	speed gea	r, reverse	gear,
	drive pinion and triple gears.	1906-08	1185.00	set
N681	Transmission triple gear shafts (3 per set).	1906-08	125.00	set







CORE CORE



3926NRS







3416NRS



NRS TOP IRONS and BOWS

7940NRST Model N, R and S top iron sockets (no wood).	1906-08	549.95	set
7940NB Model N top wood bows, 3 piece set.	1906	259.95	set
7940NRSB Model N, R, and S top wood bows, 3 piece set.	1907-08	259.95	set

NRS COIL BOX

MIZO	COIL BOX
4600C	Coil box with lid, Heinze for use with original style Heinze coils only. Correctly finished. Does not include switch but comes complete with hardware and wiring. Built to order. Please allow an additional 4 weeks for delivery. 1908-13 999.95 each
4600H	Heinze switch, diamond shaped key. Switch face reads Bat1-Off-Bat2. Has 4 exposed mounting screws. Fits N, R, and S Fords and other early cars with battery ignitions. USA made. 1906-08 262.10 each
N1549/50	Porcelain insulator for Heinze coil box. Show Quality. White glazed porcelain and brass threaded fitting. This is the high tension terminal that mounts to the outside bottom of a N,R or S coil box. The spark plug wires attach to this. Can be used on any make of early coil box with bottom mounted porcelain insulators. Four per car. 1906-08 39.95 each
N979	Coil box "Hard Rubber" sleeve and fitting. Covers end of spark plug wire at the coil box. Complete with threaded fitting. The size and shape are duplicates of the original. Cast black plastic very closely resembles original black hard rubber. 1906-08 37.50 each
N972	Coil points, for Model N Fords. Used on Model N Heinze coils. Duplicate of original except tungsten contacts. 1907-08 63.50 each
N972R	Rebuilt Model N coil points. If you supply the original top knob, We can install a new contact and include new vibrator for your coil. NOTE: WE MUST HAVE YOUR KNOB FIRST TO REBUILD, Please allow approx. 4 weeks for rebuilding. 1906-08 46.95 each
4608	Heinze point set for Model S duplicate of original, show quality, Uses tungsten contacts. 1908 60.80 each
4606	Heinze coil point mounting kit for one coil, includes oval spacer, nuts, washers, and screws. Spacer sized for reproduction points, if originals are used, spacers must be filed shorter to fit. Used during 1908 and 1910-12. 1908 6.95 each
4608E	Heinze bridge nut. Exact duplicate of the original domed nut. Correct for all Heinze coils, 1906 through the brass T era. 1906-07 3.50 each
1541	Heinze coil unit, complete. All new construction. Exact reproduction. For original style wood coil box only. Show quality. Tested, calibrated and ready to install. 1907-08 277.50 each





4606



NRS HEINZE COIL BOX

1542	Heinze coil box, with lid. Wood box only	
	ished.	1907-08 649.95 each
15420	Heinze coil box with lid. Authentic stain and finish, r	eady to install. This box is
	wired. All the hardware and porcelains are included.	Does not include the switch
	part# 4600H.	1907-08 1175.95 each
1544	Heinze coil box lid only. Model S Ford. Unfinished.	1907-08 155.00 each
1542B	Heinze coil box mounting brackets for Model S Fords, Brass	. Complete with screws and
	nuts	1907-08 144.95 set
5000LS	Heinze and Jacobson-Brandow coil box latch set, duplicate	of original cam style latch.
	Brass hooks, complete set for one coil box.	1906-13 72.95 set
4602SC	Heinze Coil box lid latch screws only. These are the screw	ws that the cam style latch
	hooks onto. Slotted brass screws with the high rour	nd head as original, #10-
	3/8".	1907-13 12.50 pair
NRS-INS-S	SP NRS insulator for bottom of coil box, black, MARKED	SPLITDORF, includes one
	insulator and one top.	1906-08 40.40 each
NRS-INS	NRS insulator for bottom of coil box, black, includes one	insulator and one top, NO
	MARKINGS.	40.40 each

Please Note: These early coil boxes are built to order only, please allow 5 weeks for delivery.

MODEL K, 6 CYLINDER COIL POINTS

Heinze coil point set for Model K 6 cylinder Show Quality, exact duplicate of original with exception of the tungsten points. These points are for coils with rubber sleeves and a dogleg bronze upper bridge. NOTE: This is one point set for one coil.

1906-08 60.80 each

2-CYLINDER COIL BOX and COIL

2-Cylinder Splitdorf Coil Box, for Model F Fords and other 2-cycle automobiles. Complete-less switch and coils. Completely assembled and wired. Finish with hardware, porcelains and sleeves. Allow 1-2 months for delivery 1900-10 1175.00 each

1506-2C 2-Cylinder Splitdorf Coil Box, Box only, unfinished. 1900-06 487.50 each

5007SPL Splitdorf Coil Unit, for 2-cylinder boxes only. "large size". Show quality, complete, pretested 3-1/16"x2"x5-3/8". Binding post locations varied and must be specified by buyer. Special Order only, 1-2 months for delivery. 1905-10 519.95 each

SPLITDORF COIL BOX

Please Note: These early coil boxes are built to order only, please allow 5 weeks for delivery. (These boxes are NOT for use with the 1913-27 later style Ford or KW coils)

Splitdorf coil box with lid, Complete with parts except the switch and the coil units. Smaller size coil box for use with "Small Size" Splitdorf coils, part# 5007SPLS. Wooden box is completely assembled and fully wired. Authentic stain and finish. Includes the all the correct hardware, porcelains and sleeves. 1905-10 1175.00 each

Splitdorf coil box with lid, Complete with parts except the switch and the coil units.

Larger size coil box for use with "Large Size" Splitdorf coils, part# 5007SPL. Wooden box is completely assembled and fully wired. Authentic stain and finish. Includes the all the correct hardware, porcelains and sleeves.

1905-10 1175.00 each

1506UL Splitdorf coil box with lid. Larger size coil box for use with "Large Size" Splitdorf coils, part# 5007SPL. Wooden box is assembled and wired. Does not include hardware, porcelains or switch. Unfinished wood. 1905-10 635.00 each

1506US Splitdorf coil box with lid. Smaller size coil box for use with "Small Size" Splitdorf coils, part# 5007SPLS. Wooden box is assembled and wired. Does not include hardware, porcelains or switch. Unfinished wood. 1905-10 600.00 each

Splitdorf coil box lid only. Larger lid used with "Large Size" Splitdorf coils, part# 5007SPL. 11-5/8" x 4-1/4" x 1-5/16" high. Unfinished wood. 1905-10 160.00 each

1507SM Splitdorf coil box lid only. Smaller lid used with "Small Size" Splitdorf coils, part# 5007SPLS. 10" x 4-1/8" x 1-15/16" high. Unfinished wood. 1905-10 144.00 each

SPLITDORF NAME TAG

N-SDNP Splitdorf name plate, diamond shaped. For coil box. 1903-06 41.95 each

SPLITDORF COILS and SWITCHES

N-SDSW Splitdorf round switch fits 03-06 Fords and other cars 1903-06 299.95 each 5007SPLS Splitdorf Coil Unit, Authentic "Small Size". Show quality, complete and pretested, ready to put in your coil box. 3-1/8" x 2-5/8" x 5-5/8". Binding post locations on large size coils varied. Locations must be specified by buyer. Contact us for information, Special Order only, please allow 1-2 months for deliv-

5007SPL4 Splitdorf Coil Unit, for 4-cylinder boxes only. "large size". Show quality, complete, pretested 3-1/16"x2"x5-3/8". Binding post locations varied and must be specified by buyer. Special Order only, 1-2 months for delivery. 1905-10 519.95 each

1903-06 519.95 each

1504/4 Splitdorf coil points. Includes new lower carrier and new adjusting knob with contact. 1905-10 66.95 each

NRS CARBURETOR REBUILDING

1000NRS Carburetor rebuilding. The prices vary. They depend on the original condition of your carburetor core and replacement parts are not available. Your core must be received first for firm price quote.


NRS SIDELIGHT BRACKETS

NRS Sidelight Brackets, Rough Brass Casting. These need to be machined and polished

1906-08 159.95 pair




1523




SPLITDORF PARTS











RIVET TOOLS

DVD - INSTALLING FRAME RIVETS

Installing Frame Rivets. Shows the procedures for installing rivets using two different methods, the bucking bar Part# B-BAR and the pneumatic bucking bar Part# PN-BAR

DVD-FR Installing Frame Rivets. 25 min. DVD disc. 19.95 each



BUCKING BAR

Bucking Bar. This hand tool is used for holding the head of rivets. For setting solid rivets and giving them a rounded peen.

B-BAR

B-BAR-1	Bucking bar, used with hammer for forming the head of 3/16" diameter rivets. Model T's used this on the floor	r pan and	front
	fender corner bracket	23.95	each
B-BAR-2	Bucking bar, for 1/4" diameter rivets. Model T's used this size for most of the rivets on the chassis	23.95	each
B-BAR-3	Bucking bar, for 5/16" diameter rivets. Only on the front cross member	23.95	each

PNEUMATIC BUCKING BAR

Pneumatic bucking bar, for use with a standard air hammer, (air chisel). Used to set solid rivets giving them a correct rounded peen.

PN-BAR-1 Pneumatic bucking bar. For 3/16" diameter rivets. Used primarily on the floor pan and			
front fender corner bracket	33.95 each		
PN-BAR-2 Pneumatic bucking bar. For 1/4" diameter rivets. Most common size.	33.95 each		
PN-BAR-3 Pneumatic bucking bar. For 5/16" diameter rivets on cross members.	33.95 each		



4060RST

Rivet Jack. Use this tool to buck the head on rivets you can't access with a bucking bar. Adjustable to allow fitting in tight spots. Holds the head of the rivet tightly inside places like the frame so you can get can a tight fit with the rivet.

RIV-J14	Rivet Jack for 1/4" round head rivets.	1909-27	11.75 each
RIV-J516	Rivet Jack for 5/16" round head rivets.	1909-27	11.75 each

MODEL T RIVET TOOLS

2566RST
Tubular rivet setting tool for brake bands. This tool can be used on tubular style rivet. It is most often used for 1926-27 brake band linings and linings on accessory brake bands, such as Rocky Mountain brakes. This plier-like tool holds the rivet while you apply pressure to set the rivet into the lining and band. For added leverage it allows you to hit the back side of the pliers with a hammer.

27.95 each

2566RVTL Riveting tool for brake linings, removes old rivets, drills and countersinks lining and swedges new tubular style rivets. 1926-27 and TT truck. 1926-27. 24.95 each

Rivet Setting Pliers for installing transmission band split rivets. Splits the rivet end and bends it back over into the band material. This tool allows you to easily install the rivet tightly because it is clamps onto both sides of the rivet at once. 8-1/2" long. 1909-27 27.95 each

3422RT Transmission band/hood lacing rivet punch tool. Splits and curls rivets. You support the rivet head on a flat surface and use this punch with a hammer to split and curl the rivet.

1909-27 24.95 each

DR-RIV Drill tool, 3/16", Drill tool, for removing old rivets from floor pans and bodies. Finds center of old rivet and guides drill. Includes special long drill for hard to get at places. NOT for frame rivets.

22.95 each

DR-RIV1 Drill tool, 1/4", for removing old rivets from frame rivets and other larger size rivets.

Finds center of old rivet and guides drill. Includes special long drill for hard to get at places.

22.95 each

WAF-TL Waffle tool, for setting body rivets. This tool will reproduce the distinctive pattern found on original Ford body rivets on late T's. To be used with a .401 diameter shank air tool. Air tools are available from large hardware stores, including Sears. NOT FOR FRAME RIVETS.

28.75 each

Rivet setting pliers for installing the split rivets that hold the Hood Lacing onto the firewall. Splits the rivet end and bends it back over into the hood lacing material. 8-1/2" long. (NOTE: Does not work for 1926-1927 firewall lacing) 1917-25 27.95 each





RIVET SETS

NOTE: MANY MORE RIVET SETS ARE LISTED UNDER THE AREA IN WHICH THEY ARE USED.

2500RIV	Rear axle housing rivet set	1913-14	9.95	set
2560RIV	Backing plate rivet set, holds backing plate to rear axle housing	ng. 1926-27	.95	set
2566-RIV	Rivets for emergency brake band, sold each. 12 are used on ea	ach side.		
		1926-27	.20	each
2853RIVE	Front cross member rivet set, EARLY style with round head r			
	-	1909-27	8.75	set
2853RIVL	Front cross member rivet set, LATE style, with the flat head ri	vets	8.75	set
2854RIV	Rear cross member rivets, 22 piece set.	1909-27	8.75	set
2863RIV	Body bracket to frame rivets, 8 piece set	1909-27	3.00	set
3301RIV	Transmission reverse drum rivet, 8 per set	1909-27	1.00	each
3311RIV	Transmission brake drum rivet, 8 per drum	1909-27	1.95	each
3325RIV	Transmission driving plate rivet, 8 per car	1909-27	1.95	each
3422B	Band rivets, brass, package of 25, enough for all the bands	1909-27	1.50	set
3422OV	Band rivet, oversize, longer than standard rivet in band kits.	Package of 2	5, enoug	h for
	all the bands	1909-27	6.25	set
3448RIV	Brake quadrant rivets, mount brake quadrant to frame	1909-27	1.50	set
3507R	Steering gear case brass rivet, set of 6, case on top of column	1909-14	1.30	set
3509RBR	Steering Quadrant to column rivet, brass, .166 diameter X 2"			
	size required. Hold the steering quadrant to the steering c	, ,		
	sold each)	1909-15		each
3509RBO	Quadrant rivets, brass, oversize, .183 diameter X 1-1/2" long.		~ .	
	to the steering column. (2 required per car, sold each)	1909-15		each
3509RST	Quadrant to column rivet, steel, .155 diameter X 1-3/8" long.		<i>C</i> 1	
2071	to the steering column. (2 required per car, sold each)	1915-27		each
3961B	Fan blade rivet set	1909-20	1.50	set
6200RIV	Carburetor data plate rivets, brass. Fits most but not all carbu	iretors. These		
	ameter X 3/16" long and have an oval head		.30	pair























FP-RIV



BRASS SCREWS

4800RIV Fender bracket rivet set

OVAL HEAD BRASS WOOD SCREW

FENDER and RUNNING BOARD RIVETS

Running board bracket rivets, for stamped brackets

Floor pan rivet, late T's, 3/16 X 1/4"long, brazier head

Floor sills rivet, late T's, 3/16 X 3/8"long, brazier head

Floor sills rivet, late T's, 3/16 X 1/2"long, brazier head

4818RIVE Running board bracket rivets, for forged brackets

FLOOR PAN and SILLS RIVETS

BWS-11	5 X 3/4	Trim and general	.10	each
BWS-1	6 X 5/8	General purpose	.15	each
BWS-2	6 X 3/4	Trim and general	.20	each
BWS-13	7-3/4"	Trim and general	.15	each
BWS-3	8 X 5/8	General purpose	.15	each

BWS-4	8 X 3/4	General purpose	.25 each
BWS-5	8 X 1	General purpose	.15 each
BWS-6	10 X 5/8	General purpose	.25 each
BWS-7	10 X 3/4	Footman loops	.17 each
BWS-8	10 X 1	General purpose	.20 each

1917-25

1909-20

1919-27

2.25

4.25

4.95

set

set

set

.15 each

.15 each

.15 each





FS-RIV2

FLAT HEAD BRASS WOOD SCREW

BWS-9 8-3/4" Flat head brass wood screw, for brass trim and general use .15 each **BWS-12** 5-5/8" Flat head brass wood screw, for brass trim and general use .10 each





FS-RIV1



222

FP-RIV

FS-RIV1

Order Online www.modeltford.com

CASTLE NUTS

CASTE	1/4-28	castle nut	.50 each
CASTA	5/16-24	castle nut	.50 each
CAST1	3/8-24	castle nut	.95 each
CAST2	7/16-20	castle nut	.70 each

CAST3	1/2-20	castle nut	1.15	each
CAST4	9/16-18	castle nut	1.65	each
CAST5	5/8-18	castle nut	1.25	each
CAST6	3/4-18	castle nut	1.35	each



CASTLE NUT

COTTER PIN SET

Cotter pin set, for engine and chassis, 150 piece 1909-27 3.85 set

MECHANICS SAFETY WIRE

WIRESS Mechanics safety wire, stainless steel, .040 outside diameter (used on T's in areas such as flywheel bolts, rear axle ring gear bolts, front radiator rod mounting bolts and others) sold in 10 foot lengths 1909-27





DRILL GUIDE

DR-TOOL "HANDI-HOLER" multipurpose hardened drill guide, perfect for drilling holes in bolts and round stock for cotter pins.

THICK HEAD BOLTS

BOLT1	3/8 X 24 X 3/4	.80 each
BOLT2	3/8 X 24 X 1	.90 each
BOLT3	3/8 X 24 X 1-1/8	.95 each

BOLT4	3/8 X 24 X 1-1/4	.95 each
BOLT5	3/8 X 24 X 1-1/2	1.00 each

THICK HEAD BOLTS WITH DRILLED SHANK

BOLT6	3/8 X 24 X 3/4	1.20 each
BOLT7	3/8 X 24 X 7/8	1.30 each
BOLT8	3/8 X 24 X 1	1.30 each
BOLT9	3/8 X 24 X 1-1/8	1.35 each

BOLT10	3/8 X 24 X 1-1/4	1.45	each
BOLT11	3/8 X 24 X 1-1/2	1.15	each
BOLT12	3/8 X 24 X 2-1/4	1.30	each



THICK HEAD BOLTS WITH DRILLED HEAD

BOLT13 3/8 X 24 X 3/4 1.25 each BOLT14 3/8 X 24 X 7/8 1.30 each

STEP BOLTS

STEP BOLT with SQUARE NUT and LOCK WASHER

BNW-1	1/4 X 1	.65 each
BNW-2	1/4 X 1-1/4	.75 each
BNW-3	1/4 X 1-1/2	.80 each
BNW-3B	1/4-18 X 1-3/4	.90 each
BNW-4	1/4 X 2	.90 each

BNW-4B	5/16-18 X 1	1.00 each
BNW-4C	5/16 x 1-1/4	1.10 each
BNW-5	5/16 X 1-1/2	1.10 each
BNW-6	5/16 X 2	1.15 each
BNW-7	5/16 X 2-1/2	1.25 each

SPECIAL NUTS FOR FORDS

These nuts were different from the ones that are being made today. Excellent reproduction of originals. Used on firewall, emergency brake rods, and many other places.

B-NUT-1309	Square carriage nuts, 1/4" X 20. Exact duplicate. Pkg/12	1909-27	14.95	pkg
B-NUT-2908	Hex nuts 1/4 X 20, .100" thick, steel. Exact duplicate. Pkg/12 $$	1920-27	14.95	pkg
B-NUT-3657	Hex nuts 1/4 X 20, .250" thick, steel. Exact duplicate. Pkg/12	1909-20	14.95	pkg

TACK NAILS

B-NAIL1	Spiral tack nails for body molding, rain gutters, etc. Pkg of 100	1909-27	1.95	pkg
U-NAIL1	Upholstery and body nail kit, 1/2" long, 1/4 lb. box.	1909-27	2.25	box
U-TACK	Upholstery large head trim tack, 7/16" black flat head.	1909-27	4.50	box







DRILLED SHANK **BOLT**



DRILLED HEAD BOLT



STEP BOLT





B-NUT-2908 B-NUT-3657





TOOL BAGS

These bags are original style made exactly the same as originals.

B1ROLLE	Tool roll, black canvas.	1909-12	29.95	each
B1ROLL	Tool roll, black leatherette, copy of original too	ol holder sur	plied by	Ford

with Model T's when new. 1913-22 29.95 each

B1BAG Tool pouch (loads from end) black leatherette, copy of original 1923-25 23.25 each

Tool pouch, loads from top (uses snap fasteners), copy of original tool B2BAG holder supplied by Ford with Model T's. 1926-27 19.95 each



B1ROLL

FENDER COVER, Protects fender during repairs

Fender GRIPPER protective cover. Black PVC material with a white Original Early Ford Motor Company Logo or Ford blue oval logo on a black background. 22" x 34" These covers protect fenders from scratches, oil and other car fluids when car is being worked on. Will not slip off fender and provides a non-slip surface for tools. They are fully washable & impervious to motor oil, gasoline, carburetor cleaner & transmission, power steering & brake fluids.

FEND-COVFMC Fender protective cover with a white Original Early Ford Motor Company Logo on a black background. 22" x 34".

FEND-COV Fender protective cover with the Oval, blue and white, Ford Motor Company Logo on a black on a background. 22" x 34". 26.95 each



B1BAG



B2BAG

ENGINE STAND

6005-ADP

T-ESS-DLX Engine Storage stand, deluxe. Holds your Model T engine while it is out of your car. Has steel casters for maneuverability. Welded steel frame which can be folded for storage. Note: shipped assembled 1909-27 165.95 each

T-ESADPT Engine Adapter Plate. Allows you to mount your engine block to any modern engine work stand. The engine block can easily be rotated for ease of assembly or disassembly. 1909-27 56.95 each Mounting hardware included


> Engine stand adapter. Specifically made to work with modern engine stands. This adapter will work on model T's as well as model A's. The unique design allows you access to the center main bolts when rebuilding the engine. It attaches to the water inlet bolt holes on the side of the block and the bottom attaches to two of the oil pan bolt holes in the block. Has a round shank that is 2-3/8" diameter, that fits into your standard engine stand. Powder coated black. **USA** 1909-31 125.00 each



FEND-COVFMC



FEND-COV



ENGINE LIFT EYES

Threads into spark plug hole. Used to lift motor from car.

T-LFT-STD Engine hoist ring, Standard spark plug hole. 1909-27 8.95 each



AUTO DOLLY "SKATE" SET

The Auto Dolly Set allows you to move your vehicle in any direction with ease, EVEN SIDEWAYS! The tires fit into a V shaped base to hold them securely and keep your vehicle low to the ground, eliminating the chance of tipping the vehicle while moving it directly sideways. For use with any year Model T.

- ► 6,000lbs. Rating when all 4 are in use
- 1500 lbs. Rating (each dolly)
- Dimensions are 8" x 16"
- Powder Coat Finish
- Low Profile Design
- 4 Heavy Duty Casters per Dolly
- 360° Movement of all 4 Casters
- 1/4" Steel Plate Design
- ► Packaged in set of 4





6005-ADP

AUTODOLLY Auto Dolly "skate" Set, A must for restorers!

145.00 set

WORK BENCH HOLDER for REAR END

2505BMT Rear Axle Holder. Bench Mount. This is a duplicate of the KRW rear axle tool that is bolted to your work bench. Designed to hold axles and center differential parts when working them.

1909-27 195.00 each

REAR END TOOLS

2509SP	Rear	axle	sleeve	puller,	removes	and	installs	axle	sleeves	without	dam	aging
	the	em.							190	9-27	13.95	each
2531BT	Thrus	st plate	e pin rer	noval kit	I. If the 2	531B	pins hav	e beei	n sheared	l off in t	he rea	r axle

2531BT Thrust plate pin removal kit. If the 2531B pins have been sheared off in the rear axle housing, this is the tool you need to remove the old pins! Kit comes with drills, tap, screws and instructions.

1911-27 10.45 kit

2559DR Driver tool for hub brake cam bushing, use for installation and removal. For 1909-1925 bushing, will not work on larger 26-27 bushings. 1909-25 15.95 each

2566RST Tubular rivet setting tool for brake bands. This tool can be used on tubular style rivet. It is most often used for 1926-27 brake band linings and linings on accessory brake bands, such as Rocky Mountain brakes. This pliers-like tool holds the rivet while you apply pressure to set the rivet into the lining and band. For added leverage it allows you to hit the back side of the pliers with a hammer.

27.95 each

2566RVTL Riveting tool for brake linings, removes old rivets, drills and countersinks lining and swedges new tubular style rivets. 1926-27 and TT truck. 1926-27 24.95 each

DRIVE SHAFT TOOLS

2581DK	Drive Snai	Busnii	ig Driver,	, usea to	assist in	installing	tne bu	sning	in the	e arive	snart
	torque tu	be.						1909-2	27	12.95	each
2581TPL	Drive shat	t front	bushing	puller.	removes	bushing	#2581	from	the	drive	shaft

and an amine in investigate the breaking in the drive should

tube. 1909-27 26.25 each

2581TR Drive shaft front bushing facing reamer. 1909-27 77.95 each

3Z-627 Rear axle entering wrench, exact reproduction of an original Ford tool. Used to turn and line up the U-Joint when installing the rear end into the back of the motor.

1909-27 39.95 each

Drive shaft tube installation tool. A very handy tool! It stretches across the top of each side of the frame rail and has an adjustable "J" hook that holds the drive shaft in position as you install the engine. The "J" hook has a wing nut that allows easy adjustment to get the drive shaft at the right height for installation. 1909-27 25.50 each

352-TOOL Universal Joint installation tool. A neat copy of an original Frank Mossberg Co. tool that makes putting the U-joint (when installing the rear end) into the back of the motor a snap. An open end to allow it to be used from under or above the car.

1909-27 24.95 each

FRONT AXLE STRAIGHTENING TOOL

2691AW Front axle caster adjusting wrench, 48" long. Copy of an original Ford tool used to bend (tilt) the axle to get the correct caster angle. Two of the these tools can be used to repair a twisted axle.

1909-27 107.95 each

FRONT END AND SPINDLE TOOLS

2713RM Spindle bolt reamer, specially made reamer designed to ream both the top and bottom spindle bushings at the same time to insure proper alignment of the spindle bolt (part # 2713) (Note: For facing the bushings use facing cutter Part # 2713T)

1909-27 96.75 each

2713RMT Spindle bolt reamer alignment tool. This tool is used to align the reamer (2713RM) in the spindle body while reaming the spindle bushing. 1909-27 13.50 each

2713T Spindle body bushing facing reamer. Hardened cutter, adjustable end allows you to get accurate facing on bushing. A must for any restorer 1909-27 95.95 each

2713BBT Spindle body bushing installation tool. Use to drive the bushings (part# 2713) into the spindle. 2 piece tool. One piece inserts into the bottom bushing and the other inserts into the upper bushing to align and protect both when installing.

1909-27 27.95 each











225

2713SPL Split end spindle bushing remover. Fast and easy way to remove bushing. Split end of driver is designed to squeeze the end together and slide it through the first bushing. It will then open up to push the other bushing out when hit with a hammer. It then easily removes the second bushing. 22.75 each

Counteract Balancing IntelligenceTM beads are free floating inside the tube to provide continuous self-adjusting balance; they last the complete life of the tire and can even be

Will not absorb moisture, which can cause the clumping found with other style beads

Will not break down into a dust, causing mounting and demounting problems Will not damage inside liner of tire as this product is a non-abrasive micro-bead with

ounce bags, injector bottle with hose, valves caps and cores 1909-31

Counteract complete 6 ounce bead bag kit for wood wheels. Includes: four 6 ounce bags,

Tire pump check valve. Both original and reproduction tire pumps do not have a check

eliminating the back-pressure against the pump. It makes the pumps more function-

inder tube and base. For all T tire pumps with pressed steel or cast iron bases. Most

parts will also fit earlier pumps. Includes hardwood handle rod leather plunger, wash-

Tire pump hose clamp and end set, includes 2 clamps for hose and end that attaches tube

Tire pump rebuilding kit. 17 piece set. Exact reproduction of every part except the cyl-

reused in your next set of tires. Best of all, anyone can install them.

no edges, Will not react to any metal, alloy, rubber or other materials Trouble free and guaranteed. Environmentally friendly. Contains no lead CA-4KIT Counteract Bead Wire Wheel Kit. 4 ounce bead bags wire wheels. Includes: four 4

injector bottle with hose, valves caps and cores set

flow one direction making this pump functional.

COUNTERACT BALANCING BEADS

Increase tire life and improve fuel economy

Individual 4 ounce bag of beads.

Individual 6 ounce bag of beads.

into it making difficult to use.

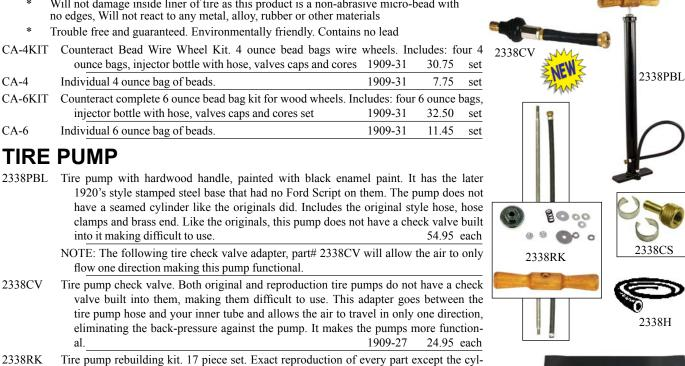
Tire pump hose only, black rubber

Spindle arm bushing remover and installation tool. This tool prevents damage to the spindle are when installing or removing the steel bushing (part# 2714) 1909-27 9.95 each









30.75

7.75

32.50

11.45

54.95 each

24.95 each

7.20 each

kit

25.95

set

set

set

1909-31

1909-31

1909-31

1909-27

1909-27

1909-27



2340-18

2340-24

49.95 each

valve stem, non functioning. 1909-27 9.50 TIRE IRONS and JACK HANDLE 2340 Tire iron, copy of tool originally supplied by Ford in the tool kit,10" 19.50 each 2340-18 Tire iron, 18" long, for changing clincher tires. 33.95 each 2340-24 Tire iron, 24" long, for changing clincher tires. 36.50 each 2344 Jack handle only for late style stamped steel jack. 19.95 each WHEEL TOOLS 2800WP Rear Wheel Puller, reproduction of original Ford tool #5Z-287. This tool screws onto the hubcap threads and a center bolt threads down against the axle shaft. This provides outward pressure on the hub while you tap the center bolt with a ham-

er spring hose air chuck threaded cap and nuts and washer.



2714DR

CA-4

CA-6

2338CV

2338RK

2338H

2338CS

CA-6KIT

TIRE PUMP

Counteract Balancing Beads:

Reduce vibration

2815T Thread repair tool, repairs damaged hubcap threads on hub. Designed to chase hubcap threads only. 1909-27 95.95 each

2800KO Knock off rear wheel puller, threads on end of axle shaft to protect threads as you tap the axle. Also used for perch knock off tool that protects threads when pressing or hammering out front perch.

1911-27 3.50 each

Hub and hubcap wrench, for hubcaps, outside front roller bearing, rear axle nut and housing oil plugs. Copy of tool supplied with car when new. 1909-27 6.50 each



WIRE WHEEL TOOLS

1349



2881TOOL Wire Wheel Spoke Straightening Tool. This is a copy of an original tool. It has a slide hammer that hooks onto the spoke to allow you to help get bent spokes back into position. (Similar to an old screw style dent removal tool.). Will work any wire wheel.

75.95 each

2883RT Removal tool for wire wheel studs. This carbide tipped drill tool slides over the threaded end of the wheel studs and then cuts the swedged shoulder off of the stud. This is necessary when changing brake drums. A damaged flange will prevent your wire wheel from mounting properly and will cause it to wobble. Use on both front and rear wire wheels.

1926-27 94.95 each

2883T Installation tool for wire wheel studs. Used with a hydraulic press to swedge the studs in place.

A-SB Spoke brush.

1926-27 7.95 each
4.75 each

SEDIMENT BOWL HANDLE REMOVER

2902HT Sediment bowl handle remover. 1912-25 4.95 each

SPARK PLUG and HEAD BOLT WRENCH

2335U Spark plug & head bolt wrench, USED. 1909-27 20.00 each

HEAD BOLT REMOVAL KIT

3003T Head Bolt Removal Kit. Reproduction of a Stevens tool. Use to drill out broken head bolts using special drill guide. (Includes drill and drill guide) 1909-27 24.95 kit

VACUUM DIAGNOSTIC GAUGE for MODEL T

Helps diagnose many of your Model T's performance issues without having to rely on trial and error guesswork! It will help you find the cause of such problems as why you car runs erratically, won't idle, low compression and more.


This tool allows you to diagnosis: worn intake valve guides, burned valves, sticking valve(s), clogged or restricted exhaust, intake manifold leak, late valve timing, worn, leaking or bad rings and several other engine related problems. The kit includes the gauge and everything needed for installation. It also includes a diagnostic chart.

It fits between the carburetor and intake manifold. Simply loosen the bolts without actually removing the carburetor and slide it in place. Nothing needs to be removed, replaced or modified. It can be used temporarily or left in place as a diagnostic tool. It allows you to perform maintenance and repairs based on what your car actually needs and not what you guess it needs.

T-VAC Vacuum Diagnostic Gauge for Model T. 1909-27 67.50 kit

MOTOR TOOLS

3021SKLED Ignition timing indicator with LED. Makes finding TDC (top dead center) simple when adjusting your timing and bending your rods. Calibrated scale in 360 degrees. LED indicates when the timer is firing. 1909-27 86.75 each 3021SK Piston Position Sensing Kit. A neat, inexpensive tool used to find top dead center for ignition timing and for bending timer rods. 1909-27 4.25 set 1909-27 15.75 each 3023X Ring compressor tool. 3030T Main bearing and connecting rod scraping tool, same tool as used in the 20's for fitting bearings to the crankshaft. Hollow ground with triangle blade. 1909-27 15.50 each 3050BT Socket for removing or installing gear lock nut, Part# tool camshaft 3050B. 1909-27 31.95 each





T-VAC

BABBITT, POURING BLOCKS and MOLDS

KRW-BBT Babbitt pouring blocks, set of 6. Place on engine block and use as a funnel when you are pouring babbitt. Reproduction of an original KRW tool. 1909-27 3031BT Main bearing babbitt mold allows you to pour your own babbitt. This part is custom built please allow up to 6 weeks for delivery. 1909-27 89.95 each 3024BT Rod bearing babbitt mold. Allows you to pour your own babbitt. This part is custom 89.95 each built please allow up to 6 weeks for delivery. 1909-27 3024BJ Rod boring jig. This part is custom built please allow up to 6 weeks for deliv-1909-27 124.95 each R-BAB Babbitt for Model T engines, "Power Nickel" babbitt, very close to Ford's original reci-



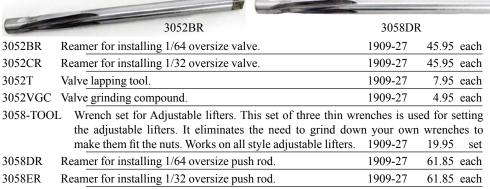
VALVE and PUSH ROD TOOLS

pe. 2 lb. ingot, 2 needed for one engine.

3052KRW Valve timing gauge, allows you to properly set the valves according to piston height so cylinder takes the same amount of gas and opens the exhaust valve at the correct time.

1909-27 16.50 each

1909-27



EXHAUST NUT WRENCH

Exhaust pack nut wrench, large cast wrench for installing or removing part# 3061. Duplicate of original.

1909-27 35.95 each

Exhaust pack nut lock clamp. Stops pack nut from loosening up. This accessional description of the stops of the s

sory clamps around the exhaust pipe and hold the pack nut in place, stainless steel. 1909-27 5.45 each

3061REPL Pack nut replacement kit. (Tail pipe to exhaust manifold mounting kit.) This accessory does away with brass exhaust nut part 3061. For use with manifolds that have bad threads. Easy to install instructions.

1909-27 66.95 kit

3066MTG Manifold installation tool kit, makes aligning the intake and exhaust manifolds for installation trouble free. Use this tool kit to hold the manifolds in place while attaching the manifold clamps and then remove the kit. (Not for use with dual manifolds)

1909-27 31.95 kit

GENERATOR TOOLS

5Z-806 Generator third brush holder wrench, one end for adjusting brush holder, the other end fits on the generator and starter outer terminal nuts. 1919-27 9.95 each

Generator Armature Support Tool, Allen A-11. This is an excellent quality reproduction of an original tool that was made by the Allen Electric Mfg/ Company in Detroit, Michigan during the Model T era. It has the name and original part number cast on the face. It properly supports the the armature shaft so you don't bend the shaft when driving out the pin. Strong cast iron as original, Length -8", Width - 4-1/2", Height -

driving out the pin. Strong cast iron as original, Length -8", Width - 4-1/2", Height - 3-1/4".

1919-27

89.95 each

OIL CAN BRACKET

2337OL Oil can Bracket, steel. This bracket mounts on the firewall. For use with 3" diameter oil can.

















BAND CHANGING TOOLS

1917U Band Adjusting Wrench. This is an original Ford Script wrench, numbered 1917. It is a double open-ended wrench that came in the tool set that was provided with the car when new. These wrenches are not being remanufactured. They are original parts in used condition. 1909-27 10.00 each

3416TNW Band nut and washer tool, new design tool that holds the band nut and washer so they can't fall into the transmission. 1909-27 19.95 each

Band changing tool, pulls the band around the drum. 1909-27 11.75 each 3416T

3416TCW Band clamp and wrench tool, clamp holds the bands in place while tightening nut with the wrench. 1909-27 13.50 each

3422RST Rivet Setting Pliers for installing transmission band split rivets. Splits the rivet end and bends it back over into the band material. This tool allows you to easily install the rivet tightly because it is clamps onto both sides of the rivet at once. 8-1/2" 1909-27 27.95 each long.

Transmission band/hood lacing rivet punch tool. Splits and curls rivets. You support the rivet head on a flat surface and use this punch with a hammer to split and curl the 1909-27 rivet. 24.95 each



3422RST

500STRO 500STRO-EU

MAGNETO OUTPUT TESTER

MAG-SLMT Magneto output tester. A reproduction of an original "St. Louis Electric Works" magneto tester. Allows you to test your magneto output while still in the car regardless of engine speed. High quality. Exact duplicate of original tool. Likely the best magneto tester ever designed. 1909-27 174.95 each

COIL TESTERS and TOOLS

500STRO Strobo-Spark, modern coil tester. The only tester that is actually superior to a hand cranked magneto tester because it operates the coil at a real world engine speed with appropriate voltage applied. It features direct meter reading of the coil internal capacitor and a reading of the coil current in Amps for precise adjustment. Strobe output indicates "double spark" or other erratic coil problems. 1913-27 355.25 each

500STRO-EU Strob-spark, modern coil tester. Same as 500STRO however MADE FOR CUS-TOMERS OUTSIDE THE UNITED STATES. This tester is 240V and AC/50. It must be special ordered with the correct power plug. Please contact us with a description of your outlet. Contact Us Before Ordering

500TEST Coil and Spark plug tester for Model T, Battery powered, excellent quality, USA made, easy to use, comes with instructions. 1913-27 135.00 each

Coil beeper to test windings. A neat little tool you can take to flea markets. It checks to 500CB 1909-27 see if the windings are good in a coil unit. 26.75 each

5008CST Coil point cushion adjusting tool. Special size tool, one end is for adjusting original coil points and the other is for the reproduction coil points. 1914-27 10.50 each

Model T coil adjusting hammer, brass head to lessen damage to points, 5008AH steel handle, beveled face to lessen crowning, beveled head to slip under points. 1909-27 37.50 each



500TEST

5008AH

MAG-SLMT



HAND CRANK COIL TESTER

Kit to make your own Ford service Hand Crank Coil Tester. Everything needed except for flywheel, magnets, and mag ring. Includes high quality castings, gauges, wiring and instructions. This machine is an excellent way to test Model T 230 1913-27 959.00



3422RT

IGNITION TESTER

5202TEST Ignition tester. Tests spark plugs, coils and spark plug wires without puncturing wires. Excellent tool. With the car running, just place the grooved end of the tool over the plug wire. The bulb will flash to indicate spark. 11.95 each

ALLEN ELECTRIC INSTRUCTION PLATE

MT-INPL Instruction plate for Allen Electric hand crank coil tester 14.95 each

SPRING TOOLS

38181	Perch removal tool, knock tool that protects threads	when pressing of	hammering out
	front perch.	1909-27	3.50 each
3820-44T	Shackle and spindle arm bushing driver.	1909-27	14.75 each

LIGHT BULB PLIERS

BULBTOOL Light bulb pliers. A convenient tool for removing broken, brittle or corroded bulbs from sockets. For various sizes of bulbs

HEADLIGHT RIM REMOVAL TOOL

1243 Headlight rim removal tool. This is a reproduction of a tool that was originally produced by Ford for mechanics. It slides over the rivets on the side of the headlight rim and allows you to securely turn the headlight rim to remove it. 1915-27 25.95 each

RESTORATION SUPPLIES

PAINT and METAL PREP

POR-15KIT POR-15 SUPER STARTER KIT. Created in response to requests from customers to try out the entire 3-step rust-stopping system. You'll get a 4 ounce can of POR-15® (enough to cover 6 square feet with 2 coats), a half-pint of METAL-READYTM, two wooden handle paint brushes, and a pair of our special high-dexterity surgical latex gloves, PLUS an 8-ounce bottle of our famous MARINE CLEAN™, the world's greatest WATER BASED degreaser. 21.00

POR-15 POR-15, Black gloss paint which can be used right over rust, seals rust, dries tough, no chipping, cracking or peeling. Must be covered with Blackcote or paint because it is sensitive to sun. 1 quart can

POR-15GAL POR-15, Black gloss paint which can be used right over rust, seals rust, dries tough, no chipping, cracking or peeling. Must be covered with Blackcote or paint because it is sensitive to sun. 1 gallon can 149.95 gal

Metal Ready. POR-MR POR Gently etches metal surfaces including steel, alupolished surfaces. minum shinv Provides the adhebest sion for paint and primer. Ideal surface for coatings such as POR-15® and other paints and primers. Neutralizes any rust. Not caustic, corrosive, toxic or flammable. 1 quart spray container 17.50 quart

POR-MRGAL Por Metal Ready. 1 gallon jug

Graphite Dry film lubricant/coating, brush-on between spring leafs to lubricate them. 3800P (Also called Slip-Paint) 1909-27 31.25 each

Blackcote, top coat that is specially designed for use over POR-15 black high gloss **BCQX** paint, flows out beautifully and when fully cured is rock hard and won't crack, chip or peel. It is an excellent top coat over POR-15 and other paints as well. Has excellent weather and corrosion resistance. 1 quart can

PAINT-CI "Cast Blast" cast iron paint. Makes your cast iron engine parts look like new. Stops rusting, durable quick drying paint. 12 ounce spray can. (Not original on Model T Fords) 9.95 each

PAINT-G Green engine paint. Engine enamel, quick drying, heat resistant. Spray 1926-27 6.25 can



















POR-15GAL



POR-MRGAL

30.50



PAINT-CI PAINT-G

CALYX MANIFOLD DRESSING

CALYX-MD Calyx Cast Iron Manifold Dressing. Your project vehicle's exhaust manifold will look like new after you rub it down with Calyx Manifold Dressing. It's easy to apply and long-lasting. Just remove loose rust and rub-in thoroughly with a rag or toothbrush for an instant cast-iron luster. Non-toxic and water-soluble. A little goes a long way: one container treats 8-10 typical V8 exhaust manifolds. Touch-ups are easy. Though it's not as durable as paint on coatings, it's convenient and easy to apply because there's no disassembly required. Excellent for exhaust and intake manifolds. Made in USA. 3 oz jar.

MAG COIL INSULATING VARNISH

3250VAR Insulating varnish for magneto coil. Resistant to oil and moisture, 16 ounce can. Also used on starter and generator armatures. 10.50 each

WOOD STRENGTHENER, KWIK-POLY

KWIK-POLY is an all new product. This 2 part product will repair and preserve things that were previously considered not repairable. It is the perfect product to repair or fill body wood, especially where screws from door hinges go into the door post and loose steering wheels. So versatile it can be used a as filler, coating, or bonding agent. It will accept any type of paint beautifully. It can be sanded, drilled, sawed, nailed and cut like hard wood. It can also be machined, tapped, turned, shaped, ground and polished like aluminum. KWIK-POLY is impervious to gasoline, oils, thinners and most acids. It can be used to repair seams, pinholes and minor damage to gas tanks or as a sloshing material. Sets up in minutes. Includes 1 quart can, gloves, measuring cups, brushes, thickening agent and instructions.

POR-PATCH The ultimate filler or seam sealer!

POR-PATCH is a highly concentrated paste form of POR-15 in a tube and like POR-15, it dries hard as a rock but remarkably remains flexible. Once dry, it is totally impervious to fuels and solvents and ready to paint. This 4 ounce tube with an applicator tube has a thick consistency, it's perfect for seams and holes. It's incredible formula allows you to bond steel to plastic, wood or concrete!

POR-PATCH-W	White POR-PATCH, 4 ounce tube.	19.00 each
POR-PATCH-B	Black POR-PATCH, 4 ounce tube.	19.00 each

LAPPING COMPOUND

TIMESAV-Y Lapping Compound, "Time Saver" Brand, Yellow #100 Veryfine FOR SOFT MET-ALS. Recommended for fitting babbitt bearings, brass shut off valves, and bronze bearings, powdered form to be mixed with oil. 3 ounce can 1906-27 10.50 each

TIMESAV-G Lapping Compound, "Time Saver" Brand, Green #333 Veryfine FOR HARD MET-ALS. Recommended for lapping in valves and seats and hard cast iron and steel parts, powdered form to be mixed with oil. 3 ounce can 1909-27 10.50 each

3052VGC Valve grinding compound, Permatex Brand, 1.5 ounce tube 1909-27 4.95 each

FLEXIGAGE and PRUSSIAN BLUE


R-PLG3 Flexigauge, range .001-.003, takes the guess work out of measuring rod and main bear-1909-27 ing clearance 3.50 each R-PLG6 1909-27 3.50 each Flexigauge, range .002-.006 1909-27 3.50 each R-PLG9 Flexigauge, range .004-.009 R-PTX Permatex Prussian blue, marking dye for detecting high spots when fitting babbitted 1909-27 5.85 each

GASKET SEALER

S-SEAL Silicone sealant, used on gaskets to end engine oil leaks 1909-27 7.75 each GASK-SEAL Gasket sealer, use to replace any gaskets including felt and other cut gaskets, forms

a leak proof seal. Resists oil, grease, water, antifreeze, and transmission fluid. More flexible than conventional gaskets, can be used to replace engine, water pump, transmission or any place a high performance gasket is needed. It is also a hi-temp sealant and can be used on manifolds, mufflers and exhaust pipes. 3 ounce tube.

1909-27
9.75 each







3250VAR





TIMESAV-Y

3052VGC









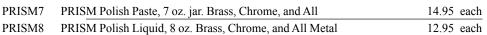
GASK-SEAL





PRISM POLISH and PROTECTIVE COATING

Prism Polish & Protective Coating. Formulated to clean, polish and protect all metals in one easy application. Offers the finest protection coating available for any brass, chrome or stainless surface, designed to last 3 to 6 months. Cleans and protects in one easy application. Restores tarnished and dull surfaces and protects against salt corrosion and rusting. Removes cloudiness from plexiglass, clear vinyl, eisenglass or lexan. Contains no harsh acids, caustics or abrasives. Safe to use on all metals, fiberglass, gel-coat, and painted surfaces. Use on bronze, brass, copper, stainless steel, aluminum, pewter, nickel, sterling silver, silver plate, etc. Does NOT dry out - lasts for many years on the shelf!



POLISH - CAPE COD POLISH

CAPE-CP

Cape Cod Metal Polishing Cloths are soft, reusable cotton cloths containing just the right amount of their amazing metal polish. Simply wipe away tarnish to reveal a mirror like shine. Never again will you need a separate silver polish, brass polish, copper polish, etc. Cape Cod Polishing Cloths work on all fine metals. Safe and easy to use, these metal polishing cloths have a pleasant vanilla fragrance and leave a revolutionary anti-tarnish finish.

CAPE-CT	Cape Cod metal polishing cloths ECONOMY TIN with twelve – 4"	X 6" cloths	s and
	reusable gloves.	19.95	each
CAPE-CBR	Cape Cod detail brush, 100% horsehair. Use to remove polish and	excess oxid	ation
	from intricate patterns	8.95	each

Cape Cod metal polishing cloths 4" X 6" cloth in a foil pouch.

POLISH - SIMICHROME POLISH

SEMI-CH SimiChrome Polish, excellent for brass, nickel and chrome. 1.76 ounce tube 9.50 each

POR GAS TANK PRODUCTS GAS TANK RESTORATION KIT

This kit gives you everything to clean, prep and seal an old gas tank. More thorough than just tank sealer, this kit gives you a specific cleaner to remove gummy sludge normally left over in a old gas tank, a cleaner to remove rust, the gas tank sealer and a fuel preservative. Contains:

- #POR-MC MARINE CLEANTM to remove gum, sludge, varnish
- #POR-MR METAL READYTM to remove rust & prepare tank for sealer
- #2901TS Gas Tank Sealer to permanently seal tank
- #FUEL-STABILE Preserves gas stabile so it will not go bad and fuel system clean
- DETAILED INSTRUCTIONS

GAS-TRK Gas tank restoration kit. 1909-27 75.95 1

METAL READY PREP

Gently etches metal surfaces including steel, aluminum and polished surfaces. Provides the best adhesion for paint and primer. Ideal surface for coatings such as POR-15® and other paints and primers. Neutralizes any rust. Not caustic, corrosive, toxic or flammable.

POR-MR	Metal Ready, 1 quart spray container	17.50 quart
POR-MRGA	AL Metal Ready, 1 gallon jug	30.50 gal

MARINE CLEAN, All surface degreaser and cleaner

MARINE CLEANTM removes grease, oil, mildew, algae, soap, wax, etc., without leaving residues. Clean canvas, vinyl, nylon, holding tanks, grease traps, auto parts and more. Water based, can be diluted with water while remaining more potent than other cleaners.

POR-MC MARINE CLEAN TM . 1 quart container	11.75 quart
POR-MCGAL MARINE CLEAN TM , 1 gallon container	22.50 gal

FUEL PRESERVATIVE and STABILIZER

FUEL-STABILE Fuel preservative and stabilizer. When gas/ethanol fuel sits for weeks or months at a time it breaks down chemically. Bad fuel will cause varnish and gum that can cause problems in your carburetor and fuel system. This product prevents that, keeping fuel fresh for up to 2 years. 8 ounce container does 20 gallons. 1909-27 12.50 8oz.







SIMI-CH

5.95 each





POR-MR POR-MRGAL



POR-MC



FUEL-STABILE

233

GAS TANK and VALVE SEALERS

2901TS Gas tank sealer, 1 quart can, compatible with modern gasoline that contains ethanol. NOTE: Hazardous material, can not be shipped via air. 39.00 each

CER-COAT Ceramic coat for cooling system. Seals & coats radiators and cooling systems. Forms a ceramic coat in entire cooling system. Reduces friction and increase engine power. Seals leaks and minor cracks in head and block. Recommended highly for hi-performance and heavy duty use. 16 ounce bottle.

2902LUB Fuel fitting lube and sealant, high quality aviation fuel valve lubricant. Perfect for gas line sediment bowls. Helps stop leaks at shut off valves, radiator & oil pan petcocks and gas line pack nuts. 5 ounce tube. 1909-27 22.50 each

Lapping Compound, "Time Saver" Brand, Yellow #100 Veryfine FOR SOFT MET-TIMESAV-Y ALS. Recommended for fitting babbitt bearings, brass shut off valves, and bronze bearings, powdered form to be mixed with oil. Guaranteed not to imbed, 3 ounce 1906-27



CER-COAT

FUEL-ADD





TIMESAV-Y



2902LUB

FUEL ADDITIVE - LEAD SUBSTITUTE

FUEL-ADD Lead Substitute for gas. This should be used on any engine made before mid-1970's. Prevents valve & seat damage in engines designed for leaded gasoline. Prolongs the life of engines without updated valve seats. Also cleans carburetor deposits. This 12 ounce bottle treats up to 120 gallons!.

IRONTITE ENGINE and RADIATOR Clean and Seal

Ceramic Motor Seal is a 3 part process to coat all areas of the inside of your engine cooling system. It's important to start with a clean and free of debris system. For this reason it is recommended that you use Irontite Thoro-Flush to fully clean your cooling system before treating with Ceramic Motor Seal, and once you have completed the application of Ceramic Motor Seal we recommend using Irontite All Weather Seal with your normal Anti-Freeze mixture. All Weather Seal will prevent any future leaks.

- Use ThoroFlush to thoroughly clean the cooling system removing rust, corrosion, and other debris along with "neutralizing" any left behind coolant solution or oil based products. This is the industries most powerful flush product. It can even be used in a removed fuel tank to prepare it for a welding repair. Neutralizing the residual fuel making it much safer for the patching process.
- Next, use Ceramic Motor Seal to fully coat the inside of the cooling system with a thin layer of ceramic. It will seal porous or blemished areas of the casting metal as well as any potential (weak) areas like where parts or surfaces mate with each other. Places like head gasket locations, head bolt studs, cylinder sleeve areas and others will all be sealed.
- And Finally, use All Weather Seal. While All Weather Seal can often be used alone to successfully seal existing leaks. It's ability to emulsify with any kind of engine coolant mixture and stay that way circulating in the system, makes it a great preventative for any potential future leaks as well as sealing existing leaks.

NOTE: Products can be used individually or for best results use as a set.

IRON-SET Complete set of IRONTITE Ceramic Motor Seal products. Includes on 16 ounce bottle of: IRON-TF ThoroFlush. IRON-CMS Ceramic Motor Seal, and IRON-AWS All Weather Seal 1909-27 65.95

IRON-TF IRONTITE ThoroFlush Radiator and Engine Cleaner. Removes rust, scale, grease, oil and sludge to make your engine cooling system perform better. Works in 15 minutes. Use at least twice a year to help extend the life of your vehicle, reduces the possibility of a clogged heater core, and helps keep the cooling system fluid flowing through out your vehicles engine and radiator. 16 ounce bottle. One bottle 1909-1927 23.50 each per use.

IRONTITE Ceramic Motor Seal. Permanently seals leaking head gaskets, small **IRON-CMS** cracks in Heads and Blocks. Seals Porous Castings in the Cooling System. Seals head bolts and water gaskets. Stops Coolants Leaks. Coats the Engine and Prevents Formation of Rust and Corrosion. Promotes Heat Dissipation for Added Power. 16 ounce bottle. One required. 1909-1927 21.95 each

IRON-AWS IRONTITE All Weather Seal. Stops head gasket, water outlet and water intake leaks. Seals small cracks in cylinder head and water jacket. Just add directly to the radiator. Can be mixed with your antifreeze and left in the vehicle. Ideal for all weather 1909-1927 22.95 each conditions. 16 ounce bottle. One bottle per car.



IRON-SET











IRON-CMS

IRON-AWS









RADIATOR CLEANER, COOLANT and SEALER

R-PTX-RC PERMATEX radiator cleaner, Heavy Duty, 1 Quart container. IMPORTANT NOTE: Do not use this with aluminum heads.

Evans NPG+C coolant, without water. NPG+C is a new coolant providing dra-**EVAN-NPG** matic improvements in heat transfer and viscosity. It reduces boil over. Waterless coolant allows engines to tolerate running hotter without boiling. NPG+C prevents corrosion and electrolysis. Increases heat conductivity by 32% and reduces viscosity by 65% 39.98 gal.

> WaterWetter® super coolant additive improves heat transfer, reduces cylinder head temperatures by as much as 30 degrees Fahrenheit, provides rust and corrosion protection in water. Compatible with all antifreezes. One bottle per required R-PTX-RC 1909-27



EVAN-NPG

KROIL PENETRATING OIL Loosens Frozen Metal Parts!

An industry proven penetrating oil that has no equal. Quickly loosens rusted nuts and bolts - frees frozen shafts, pulleys, etc. Penetrates to 1 millionth inch spaces, dissolves rust, lubricates, cleans and prevents rust. Displaces moisture. Nicknamed "The oil that creeps." Perfect for getting a stuck Model T engine free again.

KROIL-AERO	Kroil Penetrating Oil, 10 ounce aerosol can	17.75	each
KROIL-8OZ	Kroil Penetrating Oil, 8 ounce can	12.75	each
KROIL-GAL	Kroil Penetrating Oil, 1 gallon can	86.75	each



KROIL-AERO

KROIL-80Z

KROIL-GAL

ZPASTE CAM ASSEMBLY LUBE

ZPASTE ZPASTE Engine Cam Assembly Lube is a must for the special break-in requirements of flat-lifter engines such as the Model T. Use on cam lobes and lifters. This high performance cam assembly lube has been tested and formulated for maximum protection. ZPASTE is designed to be used along with ZZDPLUS for initial engine break-in. 5/8 Ounce packet. One recommended per engine. 10.95 each



3920WW

ZZDPLUS Oil additive, ZZD-PLUS, 4 ounce bottle. An must to use with modern oils. Reduces cam and lifter wear. Safe and proven additive that takes the worry out of using new oil formulas in your classic car engine. Use one 4 ounce bottle per oil change. 10.95 each

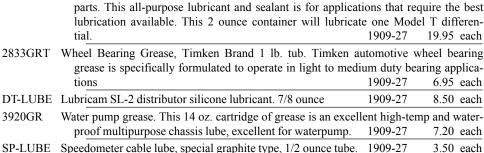


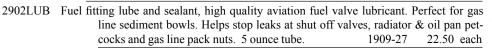


ZZDPLUS

GREASE and LUBRICANTS

600W	Rear axle "grease", 600W Oil. Heavy weight clinging type Model T rear end. 1 quart required per car	oil specifically 1909-27	y made for the 8.75 quart
140W	Lubraplate 140W gear lube for standard rear ends. A mode bricating qualities. It won't hurt brass thrust washers, 1 q		th superior lu- 26.50 each
90W	Lubraplate 90W gear lube for Ruckstell rear ends and aux lubricant with superior lubricating qualities that won't bushings, 1 quart container.	,	,
2500SG	Suction gun for removing and replacing rear axle oil.	1909-27	19.95 each
404G	Sealer Additive for Rear Axles. Add this to whichever re is made with LIQUILON®, which reduces friction by parts. This all-purpose lubricant and sealant is for appl lubrication available. This 2 ounce container will lubr tial.	y coating gear ications that re	s and internal equire the best
2833GRT	Wheel Bearing Grease, Timken Brand 1 lb. tub. Timken	n automotive	wheel bearing







600W OIL

600W



140W 90W







2902LUB



DT-LUBE

TURN SIGNAL/STOP LIGHT KITS

IMPORTANT NOTE:

These days directional signals are an important, long overdue safety accessory for T's. Most people are no longer taught hand signals in Driver Education classes, leaving a lot of people who have no clue why you are hanging your arm out and waving. Even if they do understand signals, it's difficult to make hand signals with Model T windows rolled up or side curtains on.

"Hidden" Turn Signal/Stop Light Switch Kit.

"Hidden" Turn Signal/Stop Light Switch Kit. Easy to install (can be hidden out of sight and is easily removed for Judging)! Uses the existing lights on your car or you can add lights. Switch mounts on any bolt or can be mounted on any surface, attaches with industrial Velcro and drilling is not required! Regulates turn signal with the brake light just like a modern car. A buzzer signal sounds when in use. This kit does not include the lights or wiring.

T-SIGN-H6	"Hidden" Turn Signal Switch Kit. For 6 volt systems.	1909-27	179.95	kit
T-SIGN-H12	"Hidden" Turn Signal Switch Kit. For 12 volt systems.	1909-27	179.95	kit

BRIGHT LED LIGHTS

T-LEDR6 Red, bright, LED Directional or Stop Light on a steel bracket that can easily mount to bumper bolts, frame, body or any flat surface on your car. 6 volt 28.95 each

T-LEDA6 Amber, bright, LED Directional or Stop Light on a steel bracket that can easily mount to bumper bolts, frame, body or any flat surface on your car. 6 volt 28.95 each

T-LEDR12 Red, bright, LED Directional or Stop Light on a steel bracket that can easily mount to bumper bolts, frame, body or any flat surface on your car. 12 volt 28.95 each

T-LEDA12 Amber, bright, LED Directional or Stop Light on a steel bracket that can easily mount to bumper bolts, frame, body or any flat surface on your car. 12 volt 28.95 each

Directional Turn Signal/Stop Light Switches, Column Mount

These days directional signals are an important safety accessory for T's. This kit includes Signal Stat-switch, top quality flasher, flasher socket and inline fuse plus instructions. It is the best on the market. USA made switch. Has built-in green indicator lamps for turn signals & red lamp to indicate when hazard flashers are on. Does not include the wiring.

T-SIGN-6KIT	Directional turn signal kit, with round lights, 6 volt	1909-27	109.50	kit
T-SIGN-12KIT	Directional turn signal kit, with round lights, 12 volt	1909-27	109.50	kit
T-SIGN-SW6	Directional turn signal kit, WITHOUT lights, 6 volt	1909-27	69.95	kit
T-SIGN-SW12	Directional turn signal kit, WITHOUT lights, 12 volt	1909-27	69.95	kit

T-SIGN-4 Turn signal assembly, 4 wire, 3" long, mounts on your spark control lever, (The thing you have been trying to use as a turn signal lever all along.) It is a safety feature that is long overdue for people who like to drive their T's. Most people are no longer taught hand signals in Driver Education classes, leaving a lot of people who have no clue why you are hanging your arm out and waving.

1919-27

93.25 each

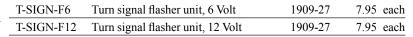
T-SIGN-CM Turn signal switch assembly, universal mount, clamps on steering column with no drilling or cutting, Chrome plated 1919-27 19.50 each

T-SIGNADP Turn Signal Adapter for steering column. Has a special notch for the wiring to pass through. This adapter allows you to securely mount a modern turn signal lever to a Model T steering column, non or which are round. 1909-27 7.50 each

TURN SIGNAL BEEPER

T-SIGN-BEEP Turn Signal Beeper. This small beeper can be wired to your turn signal lever to alert you when the lever is activated. Instructions and wire ties included. Works on 6 or 12-volt 1909-27 6.25 each

FLASHER FOR TURN SIGNALS











T-SIGN-4

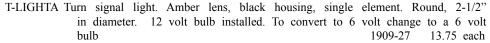


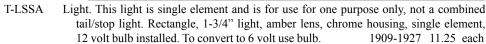




SINGLE LIGHTS

T-LIGHTR Turn signal light. Red lens, black housing, single element. Round, 2-1/2" in diameter. 12 volt bulb installed. To convert to 6 volt change to a 6 volt bulb 1909-27 13.75 each





T-LSSR Light. This light is single element and is for use for one purpose only, not a combined tail/stop light. Rectangle, 1-3/4" wide rectangle light, red lens, chrome housing, single element, 12 volt bulb installed.

1909-27 11.25 each

T-LDSR Light. The double contact light is for dual purpose use. For example tail/stoplight in one light. Rectangle, 2-1/2" light, red lens, chrome housing, double element, 12 volt bulb installed. To convert to 6 volt use 6 volt bulb.

1909-27 12.95 each

T-LDSA Light. The double contact light is for dual purpose use. For example tail/stoplight in one light. Rectangle, 2-1/2" light, amber lens, chrome housing, double element, 12 volt bulb installed. To convert to 6 volt use 6 volt bulb. 1909-27 12.95 each

STOPLIGHT SWITCH and WIRES

For a list of These items see, "STOPLIGHT SWITCH and WIRES" on page 144

OIL SIDE/TAIL LED LIGHT, No Wires!

6958LED This self contained light assembly can be mounted in any 1915-27 kerosene/oil tail or cowl side lamp. It has 5 bright white LED lights and a built in On/Off switch. To install simply slip the spring mounting clip over the lamp burner. Battery operated so NO WIRING OF MODIFICATIONS ARE NEEDED! Excellent safety item.

1915-27 46.95 each

OIL SIDE/TAIL LIGHT ELECTRICAL ADAPTER

6460SLE Side Light Electric Adapter, This electric converter is a simple device for changing the oil side light into a bright, electric light for modern driving. A stainless steel ring holds the device in place and allows it to be removed in a few minutes to convert light back to oil use. Single contact, for use with 6 or 12 volt systems.

36.95 each

6460TLE Tail Light/Stop light Electric Adapter, This electric converter is a simple and convenient device for changing the oil tail light into an electric light/stoplight for modern driving. The stainless steel ring holds the device in place and can be removed in a few minutes to convert light back to oil use. Double contact, for use with 6 or 12 volt systems.

41.95 each

12 VOLT CONVERSION KIT

T12CK

12 Volt Conversion Kit, includes a 12 volt voltage regulator which works with a stock Model T generator and any 12 volt auto type battery. NO MODIFICATIONS TO THE GENERATOR ARE NEEDED AND GENERATOR DOES NOT HAVE TO BE REMOVED FROM YOUR CAR! The regulator looks like an original cut-out. Kit also includes two 50cp 12 volt headlight bulbs and one 15cp tail light bulb and instructions.

1919-27

79.95 kit

SAFETY FUSE KIT

TFUSEKIT Model T Ford Fuse Kit. This is an in-line fuse that is spliced in place between the starter switch and the terminal block on the main feed wire from the battery. Comes with a waterproof protective cover. A neat kit to protect your wiring from being overloaded and catching fire.

1909-27 8.35 kit

MASTER DISCONNECT SWITCHES

5175MD Master Disconnect Switch, disconnects all electrical circuits with a flip of a lever eliminates battery drain, prevents fires, guards against theft, mounts anywhere, instructions included, UL approved for 6 or 12 volt batteries, heavy duty 1909-27 29.25 each
5175MBR Battery disconnect switch mounting bracket for 5175MD 1909-27 7.45 each



T-LIGHTR T-LIGHTA







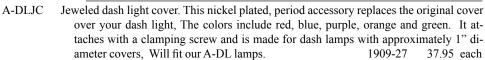






DASH LIGHT

A-DL	Dash light, chrome plated, oval flange, does not come with a bulb, chose	6 of 12	2 volt
	dash light bulb.	34.95	each
A-DLB-6	Dash light bulb, 6 volt double contact single filament, 3cp.	.50	each
A-DLB-12	Dash light bulb, 12 volt double contact single filament, 3cp.	1.50	each





A-DLJC

HOT SHOT BATTERY CHARGER

Hot Shot Charger kit, For Model T's only. This will keep you battery charged. Connects to a standard magneto post. Includes magneto powered charger kit. Hot-shot will power ignition only. It is for T's without a generator or starter and allows you to charge any 6 or 12 volt rechargeable battery from the T's magneto while driving.

HOT-SHOT-C Hot Shot Charger kit (does not include battery) 1909-22 28.95 each



New fully electronic, multi spark, ignition system. Replaces your 4 coils and timer roller. Slides into your original coil box and is hidden from view. Rotor and sensor module is hidden inside of original timer case. Unit has a simulated buzzing sound. Doesn't require any maintenance and has one moving component that triggers the main module. Easily installed in minutes, just remove your old coils and swap them with our single unit coil module. Remove your timer and roller then install our rotor and sensor module inside your timer housing. For 6 or 12 volts systems.

5007TF True Fire Ignition System, Designed to fit into steel coil box 1913-27 5007TFH True Fire Ignition System, Designed to fit into an original Heinze coil 1909-12 449.95 box kit





DISTRIBUTOR - CLIP ON - 6 or 12 volt

DT-CLB Clip on distributor, over the years, many different distributors have been built to replace the original coils and magneto in the Model T Ford. This distributor is superior to any other design providing top providing top performance and reliability.

This Distributor features:

- A single stainless steel control rod, for a smooth and firm spark control.
- Sealed control rod ends for reduced wear and smooth and firm spark control (instead of 2 rods and a bell crank).
- Stainless steel shaft, turning on maintenance-free sealed ball bearings.
- Smooth running helical-cut heat-treated gears.
- Mounts vertically, as to not interfere with the oil filler cap or the fan adjuster.
- Mounts easily and securely to the timing cover, without modification.
- Has strong mounting bracket to mount distributor

DT-CLB Clip on distributor, as described above "DISTRIBUTOR COILS and BRACKETS" on page 68

STARTER SOLENOID A-STSOL Starter Solenoid, (12 Volt), does away with the troublesome original foot operated, mechanical switch. Also relieves the possibility of stepping on the foot switch while the Model T is running, which has proven to be very hard on the starter ben-

A-STSOLK Ignition Key Switch, Accessory 4 position ignition switch for use with starter solenoid Part #A-STSOL. 1909-27 10.95 each





A-STSOL

Order Phone 9-5:30 EST 800-T-PARTS-1 (800-872-7871)



11.95 each

1909-27

Order Online www.modeltford.com

5000 DT-CLB







FLAG SETS

A-FH-BGD Red/White/Blue US Shield, Gold plated 5 flag set holder. This beautiful 5 flag holder clamps around the radiator neck. The front of the bracket has a red, white and blue American shield with the letters U S on each side. It is Gold plated to look good with brass or any radiator neck. Includes 5 American flags. The 1/2" band is adjustable to fit most any radiator neck. This design has the clamp screws on the side so it will not interfere with lifting the hood.

31.95 set

A-FH-BCH Red/White/Blue US Shield, Chrome plated 5 flag set holder. This beautiful 5 flag holder clamps around the radiator neck. The front of the bracket has a red, white and blue American shield with the letters U S on each side. It is Chrome plated to look good with chrome or nickel radiator necks. Includes 5 American flags. The 1/2" band is adjustable to fit most any radiator neck. This design has the clamp screws on the side so it will not interfere with lifting the hood.

31.95 set


A-FH-5 American flag set, mounts on any radiator Moto-Meter or you can modify it to mount elsewhere, excellent for parades, set of 5 flags.

19.50 set

A-FH-3 American flag set, flag holder bracket slips under the top hood panels. Sits between the hood panels and the radiator. Set of 3 flags. 7.50 set

A-FH-B Bumper outer bracket with flag holder. 39.95 pair

A-FH-SP5 Flag for bumper, spring loaded, includes one flag and 1 holder, spring hooks over the bumper so there's no need to remove backing plates 36.95 each





3920

WATER PUMP - Helps prevent overheating

3920 Water pump, American made, excellent quality 1909-27 197.00 each
3920LK Leakless Water pump with 180° thermostat. NO lubrication required. Has sealed ball bearings and stainless steel shaft and impeller. Comes with a hose and gaskets. USA made. 1909-27 245.95 each

NOTE: use following fan belt sizes with these water pumps as long as your Model T uses the original size fan pulley:

1909-16 cars use a 31" fan belt 1917-25 cars use a 32" fan belt 1926-27 cars use a 36" fan belt

 3920GR
 Water pump grease, 14 oz. cartridge
 1909-27
 7.20 each

 3921
 Water pump pulley, 1-3/4"
 1909-27
 11.95 each

 3921PK
 Water pump packing
 1909-27
 2.95 each

 3920-H
 Flex hose only for water pump
 1909-27
 17.95 each



3921





3920LK

A-TH60 A-TH80 A-THGASK

ACCESSORY THERMOSTAT

Mounts between the head and water outlet connection, no modifications required. Not visible after installation. Thermostats include gasket.

A-TH60	160° Thermostat, for cars without water pump.	1909-27	7.50 each
A-TH80	180° Thermostat, for cars with water pump.	1909-27	7.50 each
A-THGAS	K Gasket only for use with thermostat.	1909-27	1.95 each

Used and NOS Parts Call for Availability

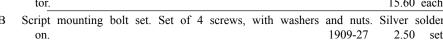


Technical Support 978-939-5500


239

FORD SCRIPTS for RADIATOR

3925B	Ford script for radiator, brass. 8" X 3-1/2" in size.	1909-16	12.70 each
3925C	Ford script for radiator, chrome. 8" X 3-1/2" in size.	1917-27	15.70 each
3925CSM	Ford Script Emblem. Beautiful smaller version of the	stamped Ford	d script. Die
	Cast Chrome - 3-1/4" Wide x 1" High. Mounting pir	ns are 2-1/8" ap	part, pins are
	long enough to mount on metal, includes push nuts. U	Jse wire to mo	unt on radia-
	tor.		15.60 each
3925MB	Script mounting bolt set. Set of 4 screws, with wash	ers and nuts.	Silver solder







BRASS 1909-16 YEAR SCRIPTS

Year of manufacture scripts for your radiator. Gold plated brass numbers, 2"high. No polishing needed, just fasten to radiator mounting bar with brass wire.

Part Number	Year	Price	Part Number	Year	Price
3925-00	1900	19.95	3925-09	1909	19.95
3925-01	1901	19.95	3925-10	1910	19.95
3925-02	1902	19.95	3925-11	1911	19.95
3925-03	1903	19.95	3925-12	1912	19.95
3925-04	1904	19.95	3925-13	1913	19.95
3925-05	1905	19.95	3925-14	1914	19.95
3925-06	1906	19.95	3925-15	1915	19.95
3925-07	1907	19.95	3925-16	1916	19.95
3925-08	1908	19.95			

CHROME 1909-16 YEAR SCRIPTS

Year of manufacture scripts for your radiator. Chrome plated brass numbers, 2"high. No polishing needed, just fasten to radiator mounting bar with brass wire.

Part Number	Year	Price	Part Number	Year	Price
3926C-16	1916	19.95	3925C-22	1922	19.95
3926C-17	1917	19.95	3925C-23	1923	19.95
3925C-18	1918	19.95	3925C-24	1924	19.95
3925C-19	1919	19.95	3925C-25	1925	19.95
3925C-20	1920	19.95	3925C-26	1926	19.95
3925C-21	1921	19.95	3925C-27	1927	19.95



RUNNING GEAR ACCESSORIES

269STAB Hydraulic stabilizer for front axle, stops car from shimmying ing. Complete, ready to install in minutes. Hidden out of view behind front 1909-27 88.45

4816FLT "Fat lady" running board truss, accessory brace that goes between the two running boards for added support. 1921-27 52.95 each

EXHAUST DEFLECTORS

4038DF Exhaust deflector, Brass, original accessory, mounts on muffler bolt nut, deflects exhaust away from spare tire and car 27.50 each

4038E Exhaust deflector, stainless steel for a cars with a round tailpipe after the muffler. Copy of an original accessory, Deflects exhaust heat and soot to the ground instead of the back of your car and spare tire. 29.95 each

4038ECL Exhaust deflector, stainless steel. Deflects exhaust heat and soot to the ground instead of the back of your car. Clamp onto the muffler for cars without tailpipe Part# 4025B, 4025BSS, and 4025C 1917-27 30.95 each

HANDBRAKE EXTENSION, ACCESSORY

A-HBEX Hand brake extension, Model T era accessory. Made of cast ductile iron and steel. Attaches easily and brings the lever back seven inches nearer the driver making much more comfortable to use. 1909-27 149.95 each







Order Online www.modeltford.com

Order Phone 9-5:30 EST 800-T-PARTS-1 (800-872-7871)



GAS FOOT PEDAL, PERRIN LEVER STYLE

Perrin Gas Foot Pedal, Lever Style. Nice reproduction of an original accessory foot throttle. Allows engine speed to be controlled both with the steering column hand throttle or the foot throttle. Instructions Included. This design also still allows use of the hand throttle for cruising but allows you to accelerate for passing and hills without changing your hand throttle position. With easy to follow instructions

Perrin Gas Foot Pedal, Lever Style. 1909-25 A-GPEDPNA 102.95 Perrin Gas Foot Pedal, Lever Style. (Not for cars that have a vaporizer carbure-A-GPEDPNB 1926-27 102.95

> Perrin Gas Foot Pedal, Lever Style. For use with cars that are equipped with a vaporizer carburetor 1926-27 112.95





PEDAL EXTENSION ACCESSORIES

3439-40B Pedal Extensions, widens pedals, cast iron. In 1926 Ford widened it's clutch and brake pedals to make them easier to use. These period accessories make the earlier pedals into the later style. Easy to install, slip over your existing pedals. Held in place with a set screw. Pedals had slight differences from 1909-25 so some filing may be neces-

3439EX Pedal Extension, for reverse pedal only, never get your boots caught between the pedals again! Patterned after original period accessory. High quality cast aluminum with set screw. Slides over pedal.



CARBURETOR FILTERS and SHUT OFFS

2902FiLT Fuel Filter Kit, in-line fuel filter kit a must for old or dirty gas tanks, stops rust and debris from going into the carburetor 1909-27

Air Filter Kit, comes complete with adapter, foam filter, spring, 7-1/2 ounce can of CARB-FiLT special filter oil and instructions. Internal spring exerts pressure in both directions so filter will not fall off! The filter can be cleaned and re-oiled as many as ten times before it should be replaced. Fits all T Carburetors except: 1909-11 Holley, Kingston 5

ball, 1915-16 Kingston L and vaporizer 1909-26 Replacement air filter 1909-27 11.50 each CARB-FRE Aerosol filter oil, 7-1/2 ounce 1909-27 CARB-FAO

Gas line shut off valve, brass. Excellent quality vintage looking accessory. Replaces the 6055 right angle inlet connection (elbow) going into the carburetor with a safety shut off valve. Requires no modifications! A must to prevent leaks when T's are in garag-38.95 each es.

> Gas shut off valve, brass. Modern looking accessory. Replaces the right angle inlet connection going into the carburetor. Excellent safety accessory to shut off fuel when storing your T. 1909-27 19.95 each

CARB-FILT

2902FILT


ELECTRONIC FUEL VALVE SHUT OFF

Electronic fuel valve shut off, modern style. Shuts of the fuel to the carburetor with the ignition switch, battery disconnect switch, or an under the dash toggle switch. No more forgetting to turn off the manual valve. Easy to install, includes everything needed for installation and instructions. Mounts under the hood. Splices into the 1/4" fuel line.

A-EFV-6 Electronic fuel valve shut off, modern style, 6 volt. 89.00 each A-EFV-12 Electronic fuel valve shut off, modern style, 12 volt. 69.95 each







FUEL PUMP

6055RE

A-GPEDPNC

A-PUMP-12V Electric fuel pump, 12 Volt. The poor fuel supply (low gravity level) found on the 1909-1925 Model T's reduces your engine's power, particularly when traveling uphill. That's why Henry finally mounted the fuel tank higher on the 1926 and later Models. This American made, special low pressure (2.5 to 4.5 psi), 12 volt fuel pump will give you much better performance on hills and on level ground. No modifications are required except to the fuel line. This allows the use of an in-line filter which helps keep your fuel clean and prevent vapor lock. 1919-25 69.95 each







OIL SLINGERS

Allows you to remove the heavy magnets from the flywheel and the magneto coil assembly while ensuring good oil flow to the front of the motor. This lightens up the flywheel for better acceleration. An important accessory for use with Distributors. Also great for all cars and trucks with generators. Sets of 4 slingers.

NOTE: Oil slingers are NOT for use with non-generator cars that need the magneto to power the coils.

Oil slingers. Mounts with 2 bolts. Includes mounting bolts 1909-27 3276SL 40.95 set

TRANSMISSION OIL SCREEN

NOTE: Highly recommended for all T's. This screen comes with a magnet that helps to filter out any small metal flakes in the oil. It fits under transmission cover door. Directs oil to bands and filters out dirt and lint. A necessary accessory for all Model T's.









911-27	27.95	each	_
911-27	29.95	set	

MAGNETO METER

Transmission oil screen 3378OSG Transmission oil screen, with 2 door gaskets

3378OS

A-MAGM Magneto Meter. Continuously monitors the magneto voltage of your Model T. This eliminates the guesswork when troubleshooting problems. It can be mounted into a 2" diameter hole or use the meter bracket (part# A-MAGMBR) to mount the meter 1909-27 under the dash or in any convenient location. 33.95 each

A-MAGMBR Bracket for use with the Magneto Meter (part# A-MAGM) This bracket can mount the meter under the dash or any convenient location. 1909-27 6.25 each

A-MAGMBR A-MAGM 7700WWB 7700WWC

WINDWING BRACKETS and MIRRORS

7700ABRKT Wind Wing Brackets. These wind wing brackets are for open cars and trucks. They clamp to the sides of the windshield frame on 1909-1922 cars and can be modified to fit the 1923-1927 open cars by filing down the inside of the clamps so they will clamp onto to the windshield posts (stanchions). Brackets are unpolished cast brass, acorn nuts are brass, the "C" shaped part of the bracket is unpolished steel. Overall height of 13" NOTE: Does not include glass but has a template for having your glass 1909-27 340.00 pair cut.

7700BBRKT Windwing brackets, Brass. These solid brass brackets attach to the side of the windshield on 1926-27 Touring cars, roadsters and roadster pickups. They are a duplicate of an original style of accessory made during the Model T era. Ready to be painted black just like the originals. Included are two pairs of brackets, a template for cutting the glass, and glass pads. 1926-27 399.95

7700WWB Windwing mirror, brass. 3-1/2" diameter. 31.95 each 7700WWC Windwing mirror, polished stainless steel. 3-1/2" diameter. 24.95 each

7831WW Wind Wings, leatherette. Open car wind wings leatherette. These small leatherette tri-

angles help block the wind coming in on the occupants of the car. They mount to side



7700BBRKT



curtain fasteners on the windshield post and the top of door. They are easy to put on and take off.

BUD VASE BRACKETS

WINDWINGS, LEATHERETTE

Holds bud vases in cars or can mount to wall for a beautiful Model T related decoration. The top of the opening Measures 1-1/2" at the widest

BUD-BRKTBR Bud Vase brackets, solid polished brass. 39.95 pair Bud Vase brackets, chrome plated brass. BUD-BRKTC 42.95 pair



19.50 pair

1915-22

BUD-BRKTBR **BUD-BRKTC**

TRAFFIC LIGHT FINDER

Traffic Light Finder, attaches to the windshield with a suction cup, allows you to see the light without putting your face in the windshield! 5.25 each

ANTI-THEFT PEDAL LOCK

PED-L Anti-Theft Pedal Lock. An ingenious idea! This is a copy of an original anti-theft device made during the era of the Model T. Back then everyone could drive a Model T. Today it can be used as an anti-theft device or a conversation piece. The loop bracket for the lock is mounted on the floorboards, behind the pedals. Then the steel plate is the wrapped around the pedals and the lock put in place. It is designed so the pedals can not be used. A block riveted to the back of the plate fits in a groove on the floorboards so they cannot be removed and the plate cannot be twisted of when locked.. Comes with a small brass lock and keys. (The loop is big enough to accept a stronger lock if you wish. The overall size is 6-7/8" x 5-1/4". The loop bracket measures approx. 1" x 1". Note: Will not fit on 1926-1927 pedals. 1909-1925 36.95









T-COOKBOOK

COOKER for MODEL T ENGINES

T-COOK-SS Cooker for engine, STAINLESS STEEL cooker for Model T engine, Slides onto manifold. Will cook anything that can be cooked in a dutch oven. (NOTE: This will not work on 1927 Vaporizer carburetors 1909-26

T-COOKBOOK Manifold Cooker - Recipe Book. By Jane Bowers, This book gives 39 recipes to be used in your Model T cooker ranging from breakfast to dessert including; Clutch-Free Coffee Cake, U-joint Almond Brie, Chug Chug Chili and Blow Out Brown-1909-27 19.95 each

EXTERNAL BAND ADJUSTERS

External Band Adjusters. Make reverse and brake band adjusting fast, easy, and clean without removing the floorboards. Includes "O" rings to insure no leaks. They install without removing the transmission cover. Instructions includ-69.95



BODY AND FENDER AREA ACCESSORIES

ST-BRC Brass spare tire carrier with 3 leather straps, mounts tire on running board, 3 piece bracket holds one tire, either 30 X 3 or 30 X 3-1/2. Holes for mounting and straps need to be drilled, does not include mounting hardware. 1909-27 167.95 set

Robe rail for back of front seat, Solid Brass with S-shaped ends, A-RR 31" overall length 1909-12 115.95 each



5007CLOCK

COIL UNIT with QUARTZ CLOCK

5007CLOCK This Clock is built into a Ford Coil unit wooden box. Ivory Face Arabic Dial, Quartz movement. Excellent gift for any Model T enthusiast. Wonderful qual-89.95 each ity.

CLUB and TOUR BANNERS

These hand made banners are used to display the club name and logo on your vehicles during car tours. They are then proudly displayed at home by the participants.

Made of cotton backed with soft flannel to prevent scratching your car while driving. Size is 14"x18". Has durable twill bound edges, and the 4 mounting straps are 72" long each. All the corners are reinforced to withstand the wind. Specify vertical or horizontal design when ordering and please allow 4 weeks for delivery.

TOURB BLANK banners. You can then have them printed or embroidered at a local shop 7.25 each

TOURBPR PRINTED banners. You can send us your art work and we will give you a price quote to have these banners printed before shipping to you. Free

TOURBS Sample of banner available upon request.









WALL POSTERS

A-LC

A-LC Lubrication chart for Model T, colored wall poster, suitable for framing. 8.50 A-POST "Genuine Ford Parts" poster, copy of original parts department wall poster, shows both passenger and TT parts and numbers., Suitable for framing, Great Gift Item.

Poster of "Location of Ford Model T Power Plant Troubles Made Easy" A-POST-PP An authoritative chart outlining the common problems that interfere with the proper running of your Model T.

Fabulous Fords Poster. Features a total of 69 Ford Model T's, A's and V8's including various years and body styles. Black and White, 37" tall and 25" wide, printed on heavy gloss paper. Fabulous Makes a great show piece for the shop or any restorers den. Part# A-POSTFAB-L is the same poster but has been laminated in plastic for protection

A-POST-FAB Fabulous Fords Poster. 8.50 Fabulous Fords Poster. Plastic laminated A-POST-FAB-L 22.95

A-POST-FAB Location of Ford Model T Power Plant Troubles Made Easy

A-POST-PP

WELCOME MAT and PARKING SIGN

W-MAT Welcome Mat, Black Rubber. This Ford Script mat is made of heavy duty black rubber. 19" x 29", 1/8" thick. It is used as a rear floor mat for 1915-25 open cars, but also makes s a great floormat for your home or garage.

"Model T Parking Only" Sign. Beautiful self standing "A" Frame Plastic sign. Black A-PARK Silhouette Roadster, great way to display your passion for Model Ts! Also makes a great gift! 26" high and 11"wide. 1909-27 36.95 each



Model T

Parking

Only

MODEL T FORD CLUB OF AMERICA

A-FCT Model T Ford Club of America tie tack A-FCP Model T Ford Club of America cloth patch 5.00 each Model T Ford Club of America round sticker for win-A-FCS 1.50 each dow. A-BUMPS Bumper Sticker, "My other car is a Model T Ford"

Model T Ford Club of America.





A-PARK



A-FCWST Model T Ford Club International window sticker 2" X 2-1/4" .55 each A-PTH-MTFCI Model T Ford Club International logo cloth patch. 5.75 each A-RADP-MTFCI Model T Ford Club International tie tack, lapel pin or hat pin, Brass radiator shaped pin that is the clubs logo. 4.50 each

Tie tack, lapel pin or hat pin, Silver 19-27 style ignition key. Can used as tie tack, lapel pin or hat pin. Silver 19-27 style ignition key. 4.50 each



A-PTH


A-BC

A-GH

HATS and PATCHES

A-PTH "Ford T" patch Oval, blue with white letters. 2.75 each A-GH Gatsby hat, white with oval "Ford T" patch. The patch is blue with white letters. Adjustable 16.75 each

A-BC Baseball cap hat with "Ford T" oval patch. Ford blue adjustable hat with an oval "Ford T" patch. The patch is blue with white letters. 8.75 each





BUMPERS SETS- 1926-27

NOTE: These bumper parts fit only 1926 and 1927 Model T's, All body styles. They are excellent reproductions of the original Ford accessories. All of the 1926-27 frames came from the factory already pre-drilled for these accessory bumpers. Fit brackets to car before painting.

FRONT Bumper Set. Complete with front full width face bars, mounting brackets, outer 2950FS and center clamps, backing plates and mounting bolt set 1926-27

2950RS REAR Bumper Set. Complete with rear bumpers full width face bars, mountbrackets, outer and center clamps, backing plates and mounting bolt 1926-27

SPLIT STYLE REAR bumper set. Includes highly polished stainless split style bars 2950RSSPL which are two pairs of short bars that mount on each side on the rear when you need to have space for a rear mounted spare tire. Set of 4 bars, fits all 1926-27 body styles. Comes complete with rear Split length face bars, steel mounting brackets, outer and center clamps, backing plates and mounting bolt set. 1926-27





BUMPER BRACKETS

NOTE: The following brackets are plain steel and will need to be painted. Some minor fitting of brackets may be necessary. Do a full "fitting" before painting the brackets.

	ting of ordeness may be necessary. Be a run inting be	rore pariting	B tille ortaeliets.
2950	Front bumper mounting brackets, 2 piece.	1926-27	125.95 pair
2950MB	Front bumper bracket bolt set and instructions	1926-27	3.85 set
2951	Rear bumper mounting brackets, for full width	bumper f	ace bars, 2
	piece	1926-27	210.00 pair
2951MB	Rear bumper bracket bolt set and instructions, for	full width	bumper face
	bars.	1926-27	4.50 set
2952SPL	Rear split style bar bumper mounting brackets. For	split face	bars only. 2
	piece.	1926-27	249.95 pair
2952MBSF	PL Rear split bar bumper bracket bolt set and instructions.	For split le	ngth face bars
	only.	1926-27	4.50 set











BUMPER BARS

2953 Bumper face bars, highly stainless steel. These are full width bumper face bars. One pair of bars is used on the front of car and one pair on the back so, 2 pairs are required per car. (This part number is for one pair only)

2953SPL Split style rear bumper face bars, highly polished stainless steel. Split length bars are two short sections that mount on each side on the rear when you need to have space for a rear mounted spare tire. Set of 4 bars. 1926-27 198.95



Outer bumper clamp, chrome plated, 4 per car	1926-27	14.95 each
Outer bumper clamp, original style gloss black finish, 4 per car	1926-27	13.25 each
Outer bumper clamp backing plate, 4 per car	1926-27	7.95 each
Center bumper clamp, Ford script, chrome plated, 2 per car	1926-27	10.75 each
Center bumper clamp backing plate, (2 per car)	1926-27	1.10 each
	Outer bumper clamp, original style gloss black finish, 4 per car Outer bumper clamp backing plate, 4 per car Center bumper clamp, Ford script, chrome plated, 2 per car	Outer bumper clamp, original style gloss black finish, 4 per car 1926-27 Outer bumper clamp backing plate, 4 per car 1926-27 Center bumper clamp, Ford script, chrome plated, 2 per car 1926-27

BUMPER MOUNT FLAG SETS

A-FH-SP5 Flag for bumper, spring loaded, includes one flag and 1 holder, spring hooks over the bumper so there's no need to remove backing plates 1926-27 36.95 each A-FH-B Bumper outer bracket with flag holder 2 brackets with flags 1926-27 39.95 pair



BRASS PROTECTIVE DUST COVERS

Made of cotton backed flannel to help prevent tarnishing, scratching and protect your brass speedometer.

CC-SET

Complete cloth cover set for brass, 13 pieces. Protective cloth covers for brass on Model T's. Made of cotton backed with flannel to prevent tarnishing, scratching and protect your brass parts. Includes radiator cover, speedometer cover, horn cover, carbide generator cover, 4 hubcap covers, 2 headlight covers, 2 sidelight covers and tail light 1909-16 109.50

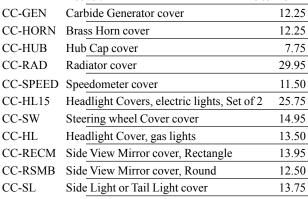






CC-HL

CC-HL15







CC-SL

CC-SP





A-GOW

GAS, WATER & OIL CAN SET

A-GOW

Gas, Water & Oil Can Set for running board. This accessory can set mounts to your running board and is ready to paint and display. (NOTE: if you are going to fill these cans be sure they are soldered or sealed with a gas tank sealer first to prevent leaks.) 235.00 set

REGISTRATION HOLDER and LICENSE FRAME

Leather registration holder, reproduction of a 1920's accessory. Holds your registration A-LRH in protective pouch on the steering column. Tan Leather with leather straps, nickel buckle and rivets.

License plate frame, This frame has a chrome finish with a black background. The top A-LFR sports the official Model T era Ford wings logo. The bottom reads "Ford MODEL T". Great for plates on your T, modern car or as a gift.







A-REFLECT



LICENSE PLATE REFLECTOR BOLTS

REFL-R Red Reflector license plate bolts. Head of bolt is a reflector. 1.25 pair Amber Reflector license plate bolts. Head of bolt is a reflector. 1909-27 1.25 pair REFL-A

MAGNETIC SAFETY REFLECTOR SET

A-REFLECT Magnetic, Removable Reflectors, set of 4. These reflectors are 5-3/4" X 2" and include 2 red and 2 white reflectors. They will make your Model T more visible at night even with the lights on. This safety item is great for when you are out after dark and you can remove them while at car shows. 1909-27 23.95

CAUTION-SLOW MOVING VEHICLE BANNER

A-SMV Banner, Printed "Caution Slow Moving Vehicle". This banner has long cotton ties to attach banner to back of your car or truck. An excellent accessory for safe motoring. Made of Canton flannel, a canvas-like cotton with soft flannel on one side. The printing is a bright yellow to enhance visibility. 18" x 12" 18.95 each

A-SMVD Discount price for 50 or more banners 15.95 each



CAR COVERS

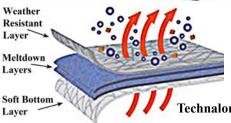
Evolution Block-it® Car Covers

Technalon® car covers, Made in the USA with Kimberly-Clark's Evolution fabric, provide an excellent protection value in all weather conditions. U.S.-made Evolution® car covers are used by millions of car enthusiasts around the world. Polypropylene fibers are bonded into a durable 4-layer non-woven finish that includes a soft bi-component inner layer of polyethylene and polypropylene fibers. Installs easily. Manufactured in the USA

- Outdoor or Indoor Use
- · Soft-to-Your-Paint Inner Laver
- 4-Layer Barrier Protects against bird droppings, tree sap, smog and acid rain.
- Dries Easily, Moisture is not absorbed by the fabric fibers.
- Breathable, Allows any moisture or heat under the cover to easily escape.
- Won't smell, rot or mildew
- Uniquely capable of resisting water and blocking even the finest dust particles
- Multi-layered construction protects against dings and scratches
- Maximum UV Protection, Highest UPF rating of all non-woven fabrics.
- Front and rear elastic hems ensure cover remains snug
- Non-scratch tie down grommets

A-CCT-RA	Roadster	1909-22	219.95
A-CCT-RB	Roadster	1923-25	219.95
A-CCT-RC	Roadster	1926-27	219.95
A-CCT-TA	Touring	1909-22	219.95
A-CCT-TB	Touring	1923-25	219.95
A-CCT-TC	Touring	1926-27	219.95
A-CCT-DH	*Depot Hack or Panel Truck	1909-27	264.95

	Will Har
Weather	· 111.



A-CCT-CPE	Coupe	1915-22	219.95
A-CCT-CPB	Coupe	1923-25	219.95
A-CCT-CPC	Coupe	1926-27	219.95
A-CCT-CDS	Center Door Sedan	1915-22	219.95
A-CCT-SB	Sedan	1923-25	219.95
A-CCT-SC	Sedan	1926-27	219.95
A-CCT-PU	Roadster Pickup	1909-27	219.95

*NOTE: A-CCT-DH Depot Hack and Panel Trucks were not standard Ford bodies. The measurements of this cover are: 156.5" from front to back, 63" tall (the covers do not go to the ground, they are meant to wrap under the body), 65" wide in the front and back and 55" wide in the middle.

POLYESTER/COTTON CAR COVERS

Lightweight Sun Protection - Durable, breathable, woven polycotton blend offers good basic indoor protection. Moisture resistant polyester/cotton blend, good for overnight but not recommended for outside use. Soft on vehicle finish. Front and rear elastic hems ensure cover remains snug. Non-scratch tie down grommets

	<u>-</u>	-	
A-CC-RA	Roadster	1909-22	181.75
A-CC-RB	Roadster	1923-25	181.75
A-CC-RC	Roadster	1926-27	181.75
A-CC-TA	Touring	1909-22	181.75
A-CC-TB	Touring	1923-25	181.75
A-CC-TC	Touring	1926-27	181.75
A-CC-DH	*Depot Hack or Panel Truck	1909-27	219.95

A-CC-CPE	Coupe	1915-22	181.75
A-CC-CPB	Coupe	1923-25	181.75
A-CC-CPC	Coupe	1926-27	181.75
A-CC-CDS	Center Door Sedan	1915-22	181.75
A-CC-SB	Sedan	1923-25	181.75
A-CC-SC	Sedan	1926-27	181.75
A-CC-PU	Roadster Pickup	1909-27	181.75

Technalon

*NOTE: A-CC-DH Depot Hack and Panel Trucks were not standard Ford bodies. The measurements of this cover are: 156.5" from front to back, 63" tall (the covers do not go to the ground, they are meant to wrap under the body), 65" wide in the front and back and 55" wide in the middle.

ACCESSORIES for CAR COVERS

A-CC-ZIP

NEW

Zippered storage tote bag for car cover. Keeps your car cover neat and clean when not in use. Helps save space in your trunk or garage. Produced from durable, gray material. Closes with a zipper and has two handles. Sized for multi-layer fabric covers, 24"L x 15"W x 12"H.

A-CC-LOCK Lock kits for car covers. Kit includes padlock and vinyl-coated steel cable. It is approximately 7 feet in length. 8.50

A-CC-WIND Gust Guard™, Adjustable security cords with clamps. Helps hold your cover in place. Clamps to the hems of the car cover. Includes 2 cords..

A-CC-BAG Poly-cotton storage bag for car covers, 18" X 36" 10.75









Poly/Cotton

247

MODEL T ENGINE SERIAL NUMBERS

FROM PRODUCTION RECORDS AT THE FORD MOTOR CO. THESE NUMBERS REPRESENT THE CALENDER YEAR IN WHICH THE CAR WAS MANUFACTURED, NOT THE MODEL YEAR

YEAR	ENGINE NUMBER	YEAR	ENGINE NUMBER
1908	1-309	1918	2449180 - 2831426
1909	310 -14161	1919	2831427 - 3659971
1910	14162 - 34900	1920	3659972 - 4698419
1911	34901 - 88900	1921	4698420 - 5638071
1912	88901 - 183563	1922	5638072 - 6953071
1913	183564 - 408347	1923	6953072 - 9008371
1914	408348 - 656063	1924	9008372 - 10999900
1915	656064 -1028313	1925	10999901 - 12990076
1916	1028314 -1614516	1926	12990077 - 14619254
1917	1614517 - 2449179	1927	14619255 - 15007033



1865D



1865A



1865B







1865C

PATENT DATA PLATES

tering

Body plate for 1903-05 Fords. Brass plate, reads Ford Motor 1865-3-5 Company, Detroit, Mich, U.S.A. 1903-05 6.00 each 1865-6-8 Body/Patent Plate early ford. Used on Models N R S and early 1909 Model T. 1906-09 14.95 each 1865A Patent and plate, with black serial number brass 1909-11 5.45 paint each 1865B Patent and serial number plate, brass with black 1911-12 5.95 each paint 1865C Patent and serial number plate, large brass plate with black paint, used in late 1912. 1912 7.50 each 1865D Patent and serial plate, brass with black number 1913-16 4.50 each paint Patent plate, brass with black paint 1917-18 1865E 3.95 each Patent plate, aluminum with black paint. 1919-25 1.90 each 1865F Patent plate, aluminum with black paint. 1926-27 1.90 each 1865G 1865R Ruckstell axle data plate. 1913-27 4.95 each Hassler shock absorber plate. 1909-27 6.95 each 1865HAS 8650OP Owners plate. brass with red paint 1909-27 5.50 each 1865WSB Screws, Brass wood screw set for attaching 1909-1918 patent 1909-18 plates to wood firewalls. .35 1865BLR Rivets, Set of 4 Black split rivets for data plates, attach plate to the steel firewall. 1923-27 .50 "Automatic" Mezger Windshield Patent Plate, brass. 1865MZ early 1909-10 windshields that use large return springs. Mounts on the inside center of the lower windshield 1909-10 27.95 each frame. 1865KL Klaxon Horn patent and serial number plate. Brass with black let-

1909-27

13.95 each

1865F Sord Motor Company Detroit Mich., U.S.A.







1865R

1865HAS



8650OP





1865MZ



1865KL

The MODEL T FORD CLUB, INTERNATIONAL, Inc.

Join the oldest and most active Model T Ford Club, Since 1952

Dedicated to the preservation of the history, literature, and accessories of the Model T Ford; through our magazine, THE MODEL T TIMES, our Web site: www.modelt.org, and our chapters, around the world.

Youth Activities

Sponsored by the MTFCI Foundation, a 501 (C) 3 organization, that includes several annual scholarships, National tour activities, and an editor and column in the MODEL TTIMES. This is a major focus of our Club.





Visit Our Website www.modelt.org

- · The Club-Activites and Events
- · Forum-Discussion Groups
- Membership Information
- · The Cars-History and Lore
- Classified Ads



Activities for Everyone

National, Regional, and local tours, seminars, parades, and civic activities.



The Model T Ford Club.	1
	- 1

nternational, Inc. - MEMBERSHIP APPLICATION

Last Name	First Name					
SpouseM	MTFCI Membership Number (for renewals)					
E-mail						
AddressCity_	StateZip					
(If other than USA): Country	Province					
Home phoneMobile	e phone (optional)					
Occupation_						
Are you a member of a local MTFCI chaper? If yes, Chaper name						
You may list up to four Model T's that you own: Car 1, YearBody Style	One Year individual or family membership dues, (12 months rolling): U.S.: \$35.00 Foreign: \$40.00 (In U.S. funds drawn on a U.S. bank) Individual Life Membership, U.S.: \$700.00 Individual Life Membership, Canada and Foreign.: \$800.00					
Car 2, YearBody Style	To play a Married M. D. D. 255, H. Lee M. C. 20/20 0255					
Car 3, YearBody Style Car 4, YearBody Style	To nay by credit card complete information below complete					
Membership Roster:	Please charge my card for this amount:					
Membership information is normally included on the club roster, which is never sold or used for non-club purposes.	Card type: MasterCardVISA:Discover					
You may request that your information not be included in the printed roster by answering yes or no below:	Card number:					
Include my information in the club roster:	Expiration date:					
yes no	Signature:					

Join the The Model T Ford Club, INTERNATIONAL, Inc.

Our Beginnings

Over fifty years ago, in 1952, the Model T Ford Club, International was born. A small group of Model T enthusiasts met to share information, "T' parts, and tools. But, most important was the sharing of fellowship and encouragement. From these modest beginnings, the "International" Club has developed, which currently includes several thousand members and over one hundred and thirty chapters, located in Argentina, Australia, Bulgaria, Canada, Ireland, Sweden, UK, Uruguay, and the USA.



The Annual Tours

The annual "International" tours, spring, summer, and regional, bring together hundreds of members and their Model Ts, to enjoy daily "T" tours through many unique areas of the country. The tours include interesting stops, great food, formal and informal sharing of technical information, and activities for both youth and adult members. Our annual auction provides the major funding for The Model T Ford Club, International Foundation, Inc. which provides scholarships for our members.

Judging Day brings an opportunity for you to examine hundreds of Model Ts. Some are meticulously restored "Stynoski Trophy" cars and some are unrestored originals. Most fall somewhere in between, but all are driven on the tour. We know a Model T is best enjoyed, ambling down a country road.



Dedicated To Historic Preservation

Historic Preservation is one of the primary goals of the "International" Club. The judging of cars encourages our members to research their own car's history and then closely follow the original specifications in their own restoration work.

An excellent source of historical information, on the Model T, is our award winning, bi-monthly magazine, *The Model T Times*. Carefully researched articles, detailed pictures, and a technical assistance column provide for an extensive technical information exchange. Meanwhile, articles and vintage pictures, contributed by members and staff, add a time for reminiscing and laughter.

Find the parts you need for your Model T repair and restoration, through the display ads of commercial suppliers or through the classified ads of our membership. Each member is eligible for a free fifty-word ad in each issue of *The Model T Times*.

Be sure to read through the regional tours and events, sponsored by our local chapters, which you will find in *The Model T Times*. Enjoy our regular features, including the president's message, "How To" articles, and the youth column.



Visit Our Website

www.modelt.org

Enjoy pictures of our member's "Ts." Learn the history of the various production years of the Model T. Our website includes classified ad and vendor pages. Visit our Forum and discuss your own "T" problems. Someone is sure to have a solution for you.

Becoming a Member

Mail in Membership Form on previous page.

Sign up online or mail in the *International*" membership application now. Annual dues include a one year (6-issues) subscription to *The Model T Times*. Join us in sharing the wonderful experiences that come with owning, or just enjoying, the lore of the Model T Ford!

THE MODEL T FORD CLUB INTERNATIONAL, INC P. O. Box 355 Hudson, NC 28638 (828) 728-5758 sbumg@charter.net



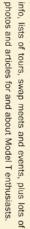


The Model T Ford Club of America is the world's largest club of Model T owners and enthusiasts. You do not have to own a T to join in the fun!

Founded in 1965, together we share a passion to preserve and promote the Model T Ford for future generations by educating people in its history, lore and maintenance. We have members in all 50 states and 41 foreign countries, with more than 130 chapters that provide local activities and fellowship for Model T enthusiasts.

Member Benefits Include:

 Subscription to The Vintage Ford -An award-winning magazine filled with information on all aspects of the hobby; resources for Model T parts, repair and maintenance info lists of tours swan mosts and



- Free Museum Admission Membership includes free entry to the MTFCA Model T museum and access to the museum library for members and their immediate family.
- Free Classified Ads in The Vintage Ford (non-commercial ads) up to fifty words each.
- Events & Tours Your entire family will enjoy reliving the days of the Model T at national, regional or chapter events and tours. Participants often dress in period clothes. National events can attract 100+ Model Ts (from perfectly-restored, show quality to right off the farm).
- Annual Meeting Held early in the year, our Annual Meeting gives members the chance to get together, visit and learn. Activities include awards, educational seminars, club business, entertainment and social events.

THE MODEL T FORD CLUB OF AMERICA

www.mtfca.com



he world's

MEMBERSHIP APPLICATION (If already a member, please give this to a friend)

Sign up online at our website or fill out and mail us this form. Membership extends to immediate family members, including spouses and children (under 18) living in the same household.

Email	Phone	Postal Code	City	Address	Immediate Family Members' Names	Name
		Country	State			

ANNUAL DUES*: One year membership is \$40 in US, \$50 in Canada and \$56 in all other countries (includes 6 issues of <u>The Vintage Ford</u> magazine). Life membership is \$700 in US, \$850 other countries.

To charge your membership, fill in the information below or join online at www.mtfca.com.

Signature (required)		Expiration Date		OLOGIC OGIG
equired		ate		#
			VISA	
			· Ma	
			VISA • MasterCard • Discover (circle one)	
	(Last	8	d • Di	
	3 digits	CW Code	scover	
	on back		(circle	
	(Last 3 digits on back of card)		e one)	

Make checks or money orders payable in U.S. dollars and send to:

MODEL T FORD CLUB OF AMERICA

P.O. Box 126

Centerville, IN 47330-0126 USA

Check this box if you are renewing your membership.

*Membership dues are subject to change.

THE MODEL T FORD CLUB OF AMERICA

P.O. Box 126 · Centerville, IN 47330-0126 Phone: 765-855-5248 · Fax: 765-855-3428 www.mtfca.com

The Model T Ford Club of America is a 501(e)3 nonprofit organization.

Not affiliated with Ford Motor Co.



Signature

Lang's Old Car Parts Inc.

74 Maple Street, Baldwinville, MA 01436 1-800-T-PARTS-1 or 978-939-5500 FAX#1-978-939-5600

www.modeltford.com email:sales@modeltford.com



Date						
Name				email		
Address						
		St			Zip Code	
Phone No. (Foreign	n orders must ha	Year o ve a phone number for customs	f Car	Body Style	e	
SHIPPING	FREFERENCE	E: MOST ECONOM	MICAL UP	es 🗀	FEDEX	U.S. MAIL
If an item	is out of stock:	Hold order until	e items, send remaine complete ems, cancel order for	·		
Quan.	Part No.	Description			Each	Total
€	For Postage s	and handling please add estimated c	sharge of		Total of Orde	er
	Orders to	\$10.00 Add \$6.50	\$30.01 to \$40.0		Mass Resider Sales Tax 6.25	
VISA	\$15.01 to	\$20.00 Add \$7.50	\$40.01 to \$50.0 \$50.01 to \$100.0		Postage an	nd
		d over Add 12% - any excess or she		I	Handlin Total Enclose	-
DICOVE	Be sure to ad C.O.D. shipn	d extra shipping for extra heavy or nents add \$10.50 C.O.D. fee	large items.		Total Ellerose	
	Foreign order	rs, Please contact us for a price quo	te.			
Card Numb	er		Expiration Date			2015
Signatura						Mail Order Form

Lang's Old Car Parts, Inc 74 Maple Street Roll.

TELEPHONE, MAIL AND FAX ORDERS ACCEPTED - NO MINIMUM ORDER ORDER ONLINE 24 HOURS A DAY at: www.modeltford.com Technical Information & International Line - 1-978-939-5500 Order Desk Toll Free Line - 1-800-T-PARTS-1 (1-800-872-7871) Phone Order Hours - Monday thru Friday, 9am-5:30pm Eastern Standard Time FAX YOUR ORDER 24 HOURS A DAY 1-978-939-5600

IMPORTANT - PLEASE NOTE!

The words MODEL T FORD used in the catalog and in our Web Site name are for description purposes only. We do not have any affiliation with the Ford Motor Company.

The parts in this catalog are new reproduction or new old stock Ford (NOS) parts unless marked used. All used parts are in good usable condition. Looking for a used part not in the catalog? Call and we will do our best to find one for you.

MOST ORDERS ARE SHIPPED WITHIN 24 HOURS!

Items too large for UPS or FedEx are shipped freight collect for charges. We ship by the most economical means unless the customer requests a specific shipping method or carrier. When ordering be sure to give name, complete address (with additional information for UPS driver if needed for a rural address), year of car, body style, and description of parts ordered, including part number.

Make checks or money orders payable to Lang's Old Car Parts, Inc. (U.S. Funds only drawn on U.S. Banks or Canadian Postal Money Order in U.S. funds. NO OTHER FOREIGN CHECKS ACCEPTED) RETURN CHECK CHARGE: \$20.00

OVERDUE BALANCES: Interest charge 1-1/2% monthly (18% annually) on any past due balance. Customer is responsible for any necessary collection fees resulting from an unpaid balance.

MASSACHUSETTS RESIDENTS: add 6.25% for state sales tax.

SHIPPING CHARGES: use the table on the order sheet to estimate the postage & handling charges for your order. These amounts are only an estimate, actual charges depend on weight dimensions and destination. Please include extra for heavy, large or bulky items such as radiators, sheet metal, drive shafts, windshields, tires, exhaust pipes, etc. If the estimate for shipping is not sufficient we will bill you for the additional cost. Call your order in or order online and we can give you the exact total of your order including shipping.

FOREIGN SHIPPING CHARGES - Vary greatly depending on where and how packages are shipped - contact us for exact price quote. All packages to Canada are shipped U.S. Mail or UPS unless you specify another carrier. Overseas packages will be shipped via U.S. Mail or UPS, which ever is less, if no other shipping preferences are given with your order and the package meets the US Postal guidelines.

PRICES CHANGES: We reserve the right to change prices without notice as necessary, but we will try to keep price changes to a

BACK ORDERS: all items are shipped as promptly as possible. Please call to cancel back order if no longer needed.

CORE CHARGES: If you are unable to send an exchange core when ordering an item, you may send the refundable core charge at the time of purchase. It will be refunded to you when we receive the core. The core charge is not included in the cost of the item, it is listed separately in the item description. The cores must be rebuildable. Connecting rod cores must be light weight rods with cap bolts and nuts. 5007R coil units must be complete with top hardware, the wood can be marred but must be refinishable. Cam shafts can not be pitted. Carburetor cores must be complete, rebuildable, and the same make and model as the one ordered.

DAMAGED OR RETURNED ITEMS: Parts may be returned within 90 days only. PLEASE CALL FIRST AND INCLUDE A NOTE WITH THE RETURNED ITEM, giving the reason for the return, (It is hard to credit "Packy the Shipper"). If an item is damaged during shipping do not discard the item or the container it was shipped in. Notify the deliverer or us promptly for claim. There is a 10% restocking fee on items returned that are not damaged or defective to cover shipping and handling.

IN THE EVENT OF DAMAGED OR DEFECTIVE PARTS, LANG'S ASSUMES RESPONSI-BILITY FOR PURCHASE PRICE OF THE PART ONLY.

Lang's Old Car Parts, Inc.

74 Maple Street, Baldwinville, MA 01436 fax 1-978-939-5600



CLOSED CAR UPHOLSTERY ORDERING FORM, ALL YEARS

You must fill out this Form before we can complete your order.

It gives us the exact locations of your top support bows so your headliner will fit properly.

Specify the exact year, body style when ordering.

FRONT HEADER					
-	—A—→<	B → C	 <i>∭</i>	.—→ ∢ —-F-	G H
					REAR
		1			WINDOW FRAME

Start from the rear edge of the windshield header and measure to the FRONT edge of the first bow. Then measure from the FRONT edge of the first bow to the FRONT edge of the second bow, etc. Measure all the way to the wood over the rear window. Your car may not have this many bows. Please provide measurements in "inches" and send this dimension sheet <u>with</u> your order as this information is required to manufacture your kit.

A =	
B =	Year of Car
C =	Body Style
D =	
E =	
F =	
G =	
H =	Your Name:
I =	Zip Code:
OVERALL =	(Rear-most edge of the windshield header to the Front/top edge of the rear window)

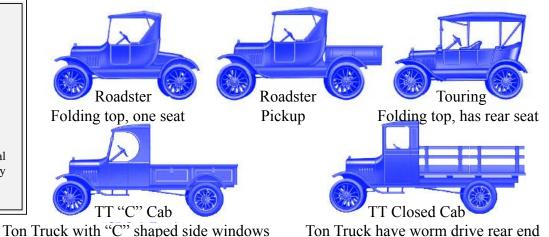
IDENTIFICATION CHART for MODEL T BODY STYLES

PLEASE NOTE!!!!

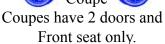
PRIOR TO ORDERING A TOP KIT OR UPHOLSTERY KIT ALWAYS VERIFY YOUR VEHICLE BODY STYLE AGAINST THESE DESCRIPTIONS.









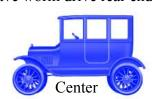




Tudors have 2 doors and have a rear seat.



Fodors have 2 doors and have a rear seat.




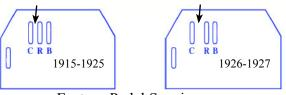
Door
Door centered on body
Has a rear seat.

1922-1923 OPEN CAR TOP KIT ORDERING INFORMATION


Experience indicates that the 1923 style slant window using the "one man type" fold out top irons were installed on some very late 1922 bodies. When ordering a top roof kit for any 1922 or 1923 Touring or Roadster, always verify the windshield type (Slant or Straight), and the type of top irons (1 man type or 2 man type)

For detailed photographs see Book #128, titled "From Here to Obscurity," which is listed in our Book Section.





Factory Pedal Spacing



MODEL T SPECIFICATIONS

Dietone

These specifications were taken from The Model T Ford, The Car That Changed The World, with permission from Mr. Bruce McCalley.

MTE-CCD Collection of Model T Ford books on two CD's indexed with a master menu. Over 3,000 pages if printed out on 8-1/2 by 11 paper. Including; Model T Encyclopedia, Model T Ford Parts Book, Ford: The First Six Years, Ford Owners Manuals, Ford Yearly Catalogs, Ford Methods and the Ford Shop and Ford Service, By Bruce McCalley. 50.00 each

Model T engines are 22.50 horse power

Spark plug firing order: 1-2-4-3, number one starts at the front of the engine, (nearest radiator).

Note: These dimensions are from the Ford Service Course, and relate to new engines built after 1913. There may be variations over the years. Some dimensions will not apply to modern replacement parts (pistons, valves, etc.).

difficusions will not app		ouern representation
parts (pistons, valves, e	tc.).	
Crankshaft dimensions		
Length of bearings	Front	2"
	Center	2-3/16"
	Rear	3-1/8"
	Rods	1.505"
Bearing diameter (all)		1.248"
Overall length		25-5/32"
Camshaft dimensions		,
Length		22-23/32"
Bearing diameters (all)		.748"
Bearing lengths	Front	1.967"
Zouring rong	Center	2-7/16"
	Rear	1.750"
Width of cams		7/8"
Diameter of heel of cam		13/16"
Greatest diameter of cam		1-1/16"
Flange diameter	1-3/4"	
Flange width		1/4"
Dowel holes		.31203125"
Thread	Large	13/16 x 16 USI
Thread	Small	9/16 x 18 SAE
Cylinder bores		3.750" dia.
Cymraer Bores		6.752" long
Cylinder head bolt holes		7/16 x 14
Camshaft bearing holes	Front	
Camshart bearing notes	Center	
	Rear	.9985-1.000"
Main bearings	10041	1.248-1.249"
Manifold ports		1-1/8"
mannou porto		,/-

(With 1-1/4" countersink, 1/8" deep)

Pistons			
Diameter	Skirt	3.748-3.749"	
	2nd ring	3.743-3.745"	
	Top	3.738-3.740"	
Ring grooves	•	1/4 x 13/64 deep	
Pin bushing diameter		.740741"	
Wrist pin diameter		.740741"	
Wrist pin length		3-1/2"	
Ring gaps (original ri	nos)	0 1/2	
rung gapo (original ri	Тор	.003"	
	Center		
	Bottom		
Push rods	Length		
i usii ious	Diam.		
	Head dia.	1"	
Push rod guide holes	ileau uia.	.437"	
Valves		.401	
Diameter of head & upper		1-15/32"	
	upper	1-10/02	
edge of seat		1-17/641-9/32"	
Diameter of lower edge			
Width of valve seat		3/32"	
Angle of valve seat	45 degrees		
Thickness of head		3/16"	
Stem diameter		.3105312"	
Overall length		4.974" +	
Retainer pin hole		.110113"	
4-19/32" from valve seat line			
Valve lift		7/20"	
		7/32" .022032"	
Valve tappet to stem clearance			
Valve stem mide heles		1-5/16"	
Valve stem guide holes		.3125"	

For Your Model A Parts, We Recommend You Call:

Tam's Model A Parts


PHONE TOLL FREE: 1-800-A-PARTS-1 (1-800-272-7871)

Order On Line: www.modelaparts.com

24 Hour FAX Line - 508-835-9199

Address: 42 Temple St. W. Boylston, MA 01583 email: tamsforda@aol.com

#A-CAT Model A Parts Catalog. A complete listing of parts currently available from Tam's Model A Parts FREE





The Model T Specialist

Order Online



Fast and Secure

www.modeltford.com

Store hours: Monday thru Friday 9am - 5:30pm Eastern Standard Time

Drop in and see us!

TOLL FREE ORDER LINE 1-800-T-PARTS-1 (1-800-872-7871) Technical Support & International Line - 978-939-5500 Fax Your Order 24 Hours A Day: 1-978-939-5600

so low in price and economical in maintenance, I shall build a car for the multitude. It shall be that the man of moderate means may own one - and enjoy with his family the blessings of happy hours spent in God's open spaces. An Ideal Realized*

Lang's Old Car Parts, Inc. 74 Maple Street

Baldwinville, MA 01436

Pre-Sort-Standard PERMIT NO. 22 U.S. POSTAGE Palmer, MA